


Marion, Monroe, Shelby, Ralls, Lewis and Pike, MO Counties

Hannibal Regional Healthcare System - Primary Service Area

Community Health Needs Assessment Round #2



August 2016

VVV Consultants LLC Olathe, KS

# Community Health Needs Assessment Table of Contents

- I. Executive Summary
- II. Methodology
  - a) CHNA Scope and Purpose
  - b) Local Collaborating CHNA Parties (The identity of any and all organizations with which the organization collaborated and third parties that engaged to assist with the CHNA)
  - c) CHNA and Town Hall Research Process (A description of the process and methods used to conduct the CHNA, a description of how the organization considered the input of persons representing the community, and an explanation of the process / criteria used in prioritizing such needs)
  - d) Community Profile (A description of the community served by the facility and how the community was determined)

# III. Community Health Status

- Town Hall CHNA Findings: Areas of Strengths and Areas to Change and/or Improve
- b) County Health Area of Future Focus (A prioritized description of all of the community needs identified by the CHNA)
- c) Historical Health Statistics

# IV. Inventory of Existing County Health Resources

a) A description of the existing healthcare facilities and other resources within the community available to meet the needs identified through the CHNA

# V. Detail Exhibits

- a) Patient Origin and Access to Care
- b) Town Hall Attendees, Notes and Feedback (Who attended with qualifications)
- c) Public Notice and News
- d) Primary Research Detail

<sup>\*</sup>Italic lines note IRS requirements

# I. Executive Summary

[VVV Consultants LLC]

# I. Executive Summary

# Hannibal Regional Healthcare System (Primary Service Area) - 2016 Community Health Needs Assessment (CHNA)

Creating healthy communities requires a high level of mutual understanding and collaboration among community leaders. The development of this assessment brings together community health leaders and providers, along with local residents, to research and prioritize county health needs and document community health delivery successes. This health assessment will serve as the foundation for community health improvement efforts for the next three years. The last CHNA for <a href="Hannibal Regional Healthcare System">Hannibal Regional Healthcare System</a> (Primary Service Area) was published in September of 2013. (Note: The Patient Protection and Affordable Care Act (ACA) requires not-for-profit hospitals to conduct a CHNA every three years and adopt an implementation strategy to meet the needs identified by the CHNA). This assessment was coordinated and produced by VVV Consultants LLC (Olathe, Kansas) under the direction of Vince Vandehaar, MBA.

The CHNA provides benefits to local health service organizations, the hospital, the public health department, as well as the community, in the following ways: 1) Increases knowledge of community health needs and resources 2) Creates a common understanding of the priorities of the community's health needs 3) Enhances relationships and mutual understanding between and among stakeholders 4) Provides a basis upon which community stakeholders can make decisions about how they can contribute to improving the health of the community 5) Provides rationale for current and potential funders to support efforts to improve the health of the community 6) Creates opportunities for collaboration in delivery of services to the community and 7) Provides guidance to the hospital and local health department for how they can align their services and community benefit programs to best meet needs.

This health assessment will also serve as the foundation for meeting Commission on Cancer (CoC) criteria. The CoC is a consortium of professional, advocacy, and health care organizations whose mission is to improve survival and quality of life for persons with cancer. A navigation process that effectively addresses health care disparities and barriers to cancer care is driven by a triennial CHNA. Important CHNA benefits for Hannibal Regional Healthcare System, the local health departments and the community are as follows:

- 1) Increases knowledge of community health needs and resources;
- 2) Creates a common understanding of the priorities of the community's health needs;
- 3) Enhances relationships and mutual understanding between and among stakeholders:
- 4) Provides a basis upon which community stakeholders can make decisions about how they can contribute to improving the health of the community;
- 5) Provides rationale for current and potential funders to support efforts to improve the health of the community:
- 6) Creates opportunities for collaboration in delivery of services to the community; and
- 7) Provides guidance to the hospital and local health department for how they can align their services and community benefit programs to best meet needs.

Town Hall "Community Health Strengths" cited for <u>Hannibal Regional Healthcare System's</u> Primary Service Area are as follows:

#	Topic	#	Topic
1	Increasing collaboration between community health partners	10	YMCA's outreach programs
2	Orthopedics	11	Securing Federal and State funding
3	Availability of technology in the hospitals	12	Breastfeeding program
4	Comprehensive Cancer care	13	Increased providers in our community
5	Douglass Community Services	14	Opportunity to train nurses
6	Increasing capacity for dentistry	15	Diversified coalition building
7	Ambulance service	16	Hannibal police department going through special needs training
8	Mental Health First Aid	17	Chiropractors
9	Smoke free businesses in Hannibal	18	Strong public health department

Town Hall "Community Health Changes and/or Improvements Ranking" cited for <u>Hannibal Regional Healthcare System's</u> Primary Service Area are as follows:

	Community Health Needs - Town Hall Priorities										
Н	Hannibal Regional Healthcare System (Primary Service Area)										
	MO Counties: Marion, Lewis, Monroe, Pike, Ralls and Shelby (41 Attendees, 124 Votes)										
#	Health Needs to Change and/or Improve Votes % Accum										
1	Mental Health Services (Diagnosis / Placement / Follow-Up)	27	21.8%	21.8%							
2	Substance Abuse (Heroin / Meth / Rx)	14	11.3%	33.1%							
3	Insurance Coverage (Uninsured / Under-Insured)	13	10.5%	43.5%							
4	Patient Health Education and Accountability	11	8.9%	52.4%							
5	Obesity (Nutrition / Fitness)	11	8.9%	61.3%							
6	Cost of Healthcare Services	9	7.3%	68.5%							
7	Preventive Health (Wellness)	9	7.3%	75.8%							
8	Provider Collaboration within PSA	7	5.6%	81.5%							
	Total Town Hall Votes 124										
	Other health needs Items cited during Town Hall discussions: Out-of-Wedlock Births, Dental Services, Health Information Technology Collaboration, Rural Primary Care, Access to Specialty Care, Awareness of Healthcare Services, Healthcare Transportation and Cancer Screenings.										

Key Community Health Needs Assessment Conclusions from secondary research for Hannibal Regional Healthcare System's Primary Service Area are as follows:

MO HEALTH RANKINGS: According to the 2016 RWJ County Health Rankings study, the Northeast Missouri Region's highest State of Missouri rankings (of 115 counties including St. Louis City) were in Health Outcomes, Mortality, Morbidity, Health Factors, Social and Economic Factors and Physical Environment.

TAB 1. Demographic Profile
TAB 2. Economic/Business Profile
TAB 3. Educational Profile
TAB 4. Maternal and Infant Health Profile
TAB 5. Hospitalization / Providers Profile
TAB 6. Behavioral Health Profile
TAB 7. Risk Indicators & Factors
TAB 8. Uninsured Profile
TAB 9. Mortality Profile
TAB 10. Preventative Quality Measures

- TAB 1: The Northeast Missouri Region has a population of 82,342 residents as of July 1, 2015. The percent change in population in the Northeast Missouri Region from April 1, 2010 to July 1, 2015 is -1.4%. The percent of residents in the Northeast Missouri Region who are living in the same house as one year ago is 87.6%, higher than the Missouri Rural Norm of 85.4%. The percent of residents in the Northeast Missouri Region with limited access to healthy foods is 8.5%, higher than the Missouri Rural Norm of 7.2%.
- TAB 2: The percent of residents in the Northeast Missouri Region who are low income and have low access to stores is 8.6%, higher than the Missouri Rural Norm of 7.2%.
- TAB 3: In the Northeast Missouri Region, 36.0% of students are eligible for free lunch, lower than the Missouri Rural Norm of 37.4%. The percent of persons aged 25+ in the Northeast Missouri Region with a Bachelor's degree or higher is 14.2%, lower than the Missouri Rural norm of 15.8%.
- TAB 4: The number of mothers who began care in the first trimester in the Northeast Missouri Region is 123, lower than the Missouri Rural Norm of 196. The number of preterm births in the Northeast Missouri Region is 98, lower than the Missouri Rural Norm of 153. The number of infants participating in WIC in the Northeast Missouri Region is 102, lower than the Missouri Rural Norm of 167. The number of out-of-wedlock births in the Northeast Missouri Region is 320, higher than the Missouri Rural Norm of 59.
- TAB 5: The ratio of the population in the Northeast Missouri Region to primary care physicians is 3,258:1, higher than the Missouri Rural Norm of 3,174:1. The percent of patients who gave their hospital a rating of 9 or 10 on a scale from 0 to 10 in the Northeast Missouri Region is 73.5%, higher than the Missouri Rural Norm of 70.3%. The percent of patients in the Northeast Missouri Region who reported yes, they would definitely recommend the hospital is 71.0%, higher than the Missouri Rural Norm of 66.2%. The average time patients spend in the emergency department before they are seen by a healthcare professional in the Northeast Missouri Region is 20 minutes, higher than the Missouri Rural Norm of 16 minutes.

- TAB 6: The percent of alcohol-impaired driving deaths in the Northeast Missouri Region is 27.0%, lower than the Missouri Rural Norm of 30.5%.
- TAB 7: The percent of adult obesity in the Northeast Missouri Region is 33.7%, higher than the Missouri Rural Norm of 33.2%. The number of sexually transmitted infections in the Northeast Missouri Region is 270.8, higher than the Missouri Rural Norm of 260.9.
- TAB 8: The percent of residents uninsured in the Northeast Missouri Region is 17.0%, lower than the Missouri Rural Norm of 17.3%.
- TAB 9: The Heart Disease mortality rate per 100,000 population in the Northeast Missouri Region is 44.3, lower than the Missouri Rural Norm of 63.0. The Chronic Lower Respiratory Disease mortality rate per 100,000 population in the Northeast Missouri Region is 10.0; lower than the Missouri Rural Norm of 19.0. The suicide mortality rate per 100,000 in the Northeast Missouri Region is 2.0, lower than the Missouri Rural Norm of 5.
- TAB 10: The percent of access to exercise opportunities in the Northeast Missouri Region is 43.5%, lower than the Missouri Rural Norm of 45.1%.

# **Key 2016 Community Feedback Conclusions**

In May of 2016, Hannibal Regional Healthcare System (HRHS) collected stakeholder feedback from their primary service area consumers, community leaders and groups, public and other organizations, and other providers. These stakeholders (N=181) provided the following community feedback insights via an online perception survey:

- 68.5% of HRHS primary service area stakeholders would rate the overall quality of healthcare delivery in their community as either Very Good or Good, with Very Good being the highest ranking.
- HRHS primary service area stakeholders are satisfied with the following services: Ambulance, Chiropractors, Eye Doctor/Optometrist, Home Health, Outpatient Services, Pharmacy, Primary Care and Urgent Care.
- HRHS primary service area stakeholders are not satisfied with the following services: Emergency Room, Mental Health Services and Nursing Home.
- 77.7% of HRHS primary service area stakeholders have received healthcare services outside of their community over the past two years.
- HRHS primary service area stakeholders perceive the following causes of disease or disability a problem in their community: Drugs/Substance Abuse, Mental Illness, Obesity, Poverty, Suicide, Water Quality and Wellness Education.

# Key 2016 Cancer Community Feedback Conclusions

 77.3% of HRHS primary service area stakeholders would rate the overall quality of cancer care delivery in their community as Very Good or Good, with Very Good being the highest ranking. As seen below, the community still senses a health need for Obesity (Nutrition / Fitness), Behavioral Health (Lack of Providers / Placement / Awareness / Funding and Specific Concern for Geriatric), Substance Abuse (Focus on Teens), Alcohol (Excessive Drinking), Expand Dental Services (Uninsured), Disease Management (Coordination of Care Among Providers) and Transportation for Healthcare.

#### Hannibal Regional Healthcare System (Primary Service Area) - Hannibal, MO N=181 From our last Community Health Needs Assessment (2013), a number of health needs were identified as priorities. Are any of these 2013 CHNA needs still an "Ongoing Problem" in our community? Somewhat Major Response Most Not a **Answer Options** Problem % Problem Problem of a Count Pressing Obesity (Nutrition / Fitness) 0 68 84 100.0% 152 3 Behavioral Health (Lack of Providers / Placement / Awareness / Funding & Specific Concern for 4 52 97 97.4% 153 1 Geriatric) Substance Abuse (Focus on Teens) 7 64 79 95.3% 150 2 Alcohol (Excessive Drinking) 13 42 150 **Expand Dental Services (Uninsured)** 18 72 88.1% 61 151 4 Disease Management (Coordination of Care Among 22 95 32 85.2% 149 5 Providers) Transportation for Healthcare 24 89 37 84.0% 150 6 Patient Online Communication with Providers 52 81 19 65.8% 152 8

# II. Methodology

[VVV Consultants LLC]

# II. Methodology a) Scope and Purpose

The new federal Patient Protection and Affordable Care Act requires that each registered 501(c)3 hospital conduct a Community Health Needs Assessment (CHNA) at least once every three years and adopt a strategy to meet community health needs. Any hospital who has filed a 990 is required to conduct a CHNA. IRS Notice 2011-52 was released in late fall of 2011 to give notice and request comments.

# JOB #1: Meet/Report IRS 990 Required Documentation

- 1. A <u>description of the community served</u> by the facility and how the community was determined;
- 2. A description of the process and methods used to conduct the CHNA;
- 3. The <u>identity of any and all organizations</u> with which the organization collaborated and third parties that it engaged to assist with the CHNA;
- **4.** A <u>description of how</u> the organization considered the input of persons representing the community (e.g., through meetings, focus groups, interviews, etc.), who those persons are, and their qualifications;
- **5.** A <u>prioritized description of all of the community needs</u> identified by the CHNA and an explanation of the process and criteria used in prioritizing such needs; and
- **6.** A <u>description of the existing health care facilities and other resources within the community</u> available to meet the needs identified through the CHNA.

Section 501(r) provides that a CHNA must take into account input from persons who represent the broad interests of the community served by the hospital facility, including individuals with special knowledge of or expertise in public health. Under the Notice, the persons consulted must also include: Government agencies with current information relevant to the health needs of the community and representatives or members in the community that are medically underserved, low-income, minority populations, and populations with chronic disease needs. In addition, a hospital organization may seek input from other individuals and organizations located in or serving the hospital facility's defined community (e.g., health care consumer advocates, academic experts, private businesses, health insurance and managed care organizations, etc.).

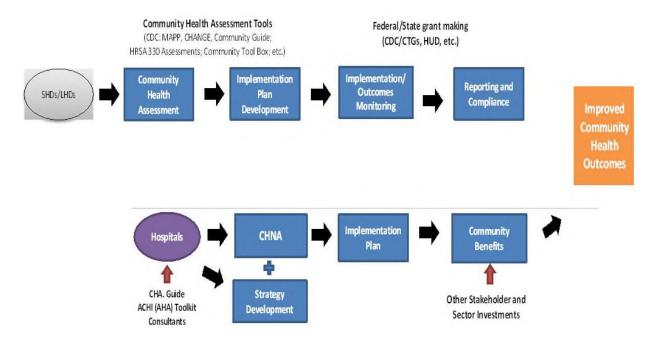
## JOB #2: Making a CHNA Widely Available to the Public

The Notice provides that a CHNA will be considered to be "conducted" in the taxable year that the written report of the CHNA findings is made widely available to the public. The Notice also indicates that the IRS intends to pattern its rules for **making a CHNA** "widely available to the public" after the rules currently in effect for Form 990. Accordingly, an organization would make a **facility's written report** widely available by posting the final report on its website either in the form of (1) the report itself, in a readily accessible format or (2) a link to another organization's website, along with instructions for accessing the report on that website. The Notice clarifies that an organization must post the CHNA for each facility until the date on which its subsequent CHNA for that facility is posted.

# JOB #3: Adopt an Implementation Strategy by Hospital

Section 501(r) requires a hospital organization to adopt an implementation strategy to meet the needs identified through each CHNA. The Notice defines an "implementation strategy" as a written plan that addresses each of the needs identified in a CHNA by either (1) describing how the facility plans to meet the health need or (2) identifying the health need as one that the facility does not intend to meet and explaining why the facility does not intend to meet it. A hospital organization may develop an implementation strategy in collaboration with other organizations, which must be identified in the implementation strategy. As with the CHNA, a hospital organization that operates multiple hospital facilities must have a separate written implementation strategy for each of its facilities.

Great emphasis has been given to work hand-in-hand with leaders from hospitals, the state health department and the local health department. A common approach has been adopted to create the CHNA, leading to aligned implementation plans and community reporting.



# **IRS Notice 2011-52 Overview**

Notice and Request for Comments Regarding the Community Health Needs Assessment Requirements for Tax-exempt Hospitals

# Applicability of CHNA Requirements to "Hospital Organizations"

The CHNA requirements apply to "hospital organizations," which are defined in Section 501(r) to include (1) organizations that operate one or more state-licensed hospital facilities, and (2) any other organization that the Treasury Secretary determines is providing hospital care as its principal function or basis for exemption.

#### How and When to Conduct a CHNA

Under Section 501(r), a hospital organization is required to conduct a CHNA for each of its hospital facilities once every three taxable years. The CHNA must take into account input from persons representing the community served by the hospital facility and must be made widely available to the public. The CHNA requirements are effective for taxable years beginning after March 23, 2012. As a result, a hospital organization with a June 30 fiscal year end must conduct an initial CHNA for each of its hospital facilities by June 30, 2013, either during the fiscal year ending June 30, 2015 or during either of the two previous fiscal years.

# **Determining the Community Served**

A CHNA must identify and assess the health needs of the **community served** by the hospital facility. Although the Notice suggests that geographic location should be the primary basis for defining the community served, it provides that the organization may also take into account the target populations served by the facility (e.g., children, women, or the aged) and/or the facility's principal functions (e.g., specialty area or targeted disease). A hospital organization, however, will not be permitted to define the community served in a way that would effectively circumvent the CHNA requirements (e.g., by excluding medically underserved populations, low-income persons, minority groups, or those with chronic disease needs).

# **Persons Representing the Community Served**

Section 501(r) provides that a CHNA must take into account input from **persons who represent the broad interests of the community** served by the hospital facility, including individuals <u>with special knowledge of or expertise in public health</u>. Under the Notice, the persons consulted must also include: (1) government agencies with current information relevant to the health needs of the community and (2) representatives or members of medically underserved, low-income, and minority populations, and populations with chronic disease needs, in the community. In addition, a hospital organization may seek input from other individuals and organizations located in or serving the hospital facility's defined community (e.g., health care consumer advocates, academic experts, private businesses, health insurance and managed care organizations, etc.).

# **Required Documentation**

The Notice provides that a hospital organization will be required to separately document the CHNA for each of its hospital facilities in a **written report** that includes the following information: 1) a description of the community served by the facility and how the community was determined; 2) a description of the process and methods used to conduct the CHNA; 3) the identity of any and all organizations with which the organization collaborated and third parties that it engaged to assist with the CHNA; 4) a description of how the organization considered the input of persons representing the community (e.g., through meetings, focus groups, interviews, etc.), who those persons are, and their qualifications; 5) a prioritized description of all of the community needs identified by the CHNA and an explanation of the process and criteria used in prioritizing such needs; and 6) a description of the existing health care facilities and other resources within the community available to meet the needs identified through the CHNA.

# Making a CHNA Widely Available to the Public

The Notice provides that a CHNA will be considered to be "conducted" in the taxable year that the written report of the CHNA findings is made widely available to the public. The Notice also indicates that the IRS intends to pattern its rules for making a CHNA "widely available to the public" after the rules currently in effect for Forms 990. Accordingly, an organization would make a facility's written report widely available by posting on its website either (1) the report itself, in a readily accessible format, or (2) a link to another organization's website, along with instructions for accessing the report on that website. The Notice clarifies that an organization must post the CHNA for each facility until the date on which its subsequent CHNA for that facility is posted.

# How and When to Adopt an Implementation Strategy

Section 501(r) requires a hospital organization to adopt an implementation strategy to meet the needs identified through each CHNA. The Notice defines an "implementation strategy" as a written plan that addresses each of the needs identified in a CHNA by either (1) describing how the facility plans to meet the health need, or (2) identifying the health need as one that the facility does not intend to meet and explaining why the facility does not intend to meet it. A hospital organization may develop an implementation strategy in collaboration with other organizations, which must be identified in the implementation strategy. As with the CHNA, a hospital organization that operates multiple hospital facilities must have a separate written implementation strategy for each of its facilities.

Under the Notice, an implementation strategy is considered to be "adopted" on the date the strategy is approved by the organization's board of directors or by a committee of the board or other parties legally authorized by the board to act on its behalf. Further, the formal adoption of the implementation strategy must occur by the end of the same taxable year in which the written report of the CHNA findings was made available to the public. For hospital organizations with a June 30 fiscal year end, that effectively means that the organization must complete and appropriately post its first CHNA no later than its fiscal year ending June 30, 2013, and formally adopt a related implementation strategy by the end of the same tax year. This final requirement may come as a surprise to many charitable hospitals, considering Section 501(r) contains no deadline for the adoption of the implementation strategy.

# Year 2015 - IRS and Treasury Finalize Patient Protection Rules for Tax-Exempt Hospitals ACCOUNTING TODAY 1/2/15

The Internal Revenue Service and the Treasury Department have issued **final regulations** under the Affordable Care Act to protect patients in tax-exempt hospitals from aggressive debt collection practices and to provide other rules for charitable hospitals.

Under the **final regulations**, each Section 501(c)(3) hospital organization is required to meet four general requirements on a facility-by-facility basis: establish written financial assistance and emergency medical care policies; limit the amounts charged for emergency or other medically necessary care to individuals eligible for assistance under the hospital's financial assistance policy; make reasonable efforts to determine whether an individual is eligible for assistance under the hospital's financial assistance policy before engaging in extraordinary collection actions against the individual; and conduct a community health needs assessment, or CHNA, and adopt an implementation strategy at least once every three years. The first three requirements are effective for tax years beginning after March 23, 2010 and the CHNA requirements are effective for tax years beginning after March 23, 2012.

The ACA also added a new Section 4959, which imposes an excise tax for failure to meet the CHNA requirements, and added reporting requirements. These final regulations provide guidance on the entities that must meet these requirements, the reporting obligations relating to these requirements and the consequences for failing to satisfy the requirements. "Charitable hospitals represent more than half of the nation's hospitals and play a key role in improving the health of the communities they serve," wrote Emily McMahon, Deputy Assistant Secretary for Tax Policy at the U.S. Department of the Treasury, in a **blog post** Monday explaining the requirements. "But reports that some charitable hospitals have used aggressive debt collection practices, including allowing debt collectors to pursue collections in emergency rooms, have highlighted the need for clear rules to protect patients. For hospitals to be tax-exempt, they should be held to a higher standard. That is why the Affordable Care Act included additional consumer protection requirements for charitable hospitals, so that patients are protected from abusive collections practices and have access to information about financial assistance at all tax-exempt hospitals."

She noted that as a condition of their tax-exempt status, charitable hospitals must take an active role in improving the health of the communities they serve, establish billing and collections protections for patients eligible for financial assistance, and provide patients with the information they need to apply for such assistance. "These final rules adopt the same framework of proposed regulations but simplify the compliance process for charitable hospitals, while continuing to provide meaningful guidance on protections for patients and requirements to assess community health needs," she added.

Under the new rules, hospitals cannot charge individuals eligible for financial assistance more for emergency or other medically necessary care than the amounts generally billed to patients with insurance (including Medicare, Medicaid, or private commercial insurance). In addition, every tax-exempt hospital must establish and widely publicize a financial assistance policy that clearly describes to patients the eligibility criteria for obtaining financial assistance and the method for applying for financial assistance.

Charitable hospitals are also prohibited from engaging in certain collection methods (for example, reporting a debt to a credit agency or garnishing wages) until they make reasonable efforts to determine whether an individual is eligible for assistance under the hospital's financial assistance policy.

In addition, each charitable hospital needs to conduct and publish a community health needs assessment at least once every three years and disclose on the tax form that it files on an annual basis the steps it is taking to address the health needs identified in the assessment.

Many of the requirements have been in place since the Affordable Care Act passed in 2010, but in response to comments on the proposed regulations, the final rules also expand access to translations for patients, by lowering the threshold for having translations of financial assistance policies available from 10 percent of the community served as proposed, to five percent of the community served or population expected to be encountered by the hospital facility, or 1000 persons, whichever is less, according to McMahon. "The final rules also revise the notification requirements to maintain important protections for patients while making it easier for hospitals to comply with them," she wrote. "General notifications regarding a hospital's financial assistance policy must appear on bills and in the hospital. However, individual written and oral notifications of the hospital's financial assistance policy are now only required when a hospital plans to use extraordinary collections actions, such as reporting a debt to a credit bureau, selling the debt to a third party or garnishing wages."

While charitable hospitals must continue to make a good-faith effort to comply, the rules provide charitable hospitals with time to fully update their policies and programming to implement the changes. But if a charitable hospital fails to meet the consumer protection provisions required by the law, the hospital could have its tax-exempt status revoked. If a hospital fails to properly conduct a community health needs assessment or adopt an implementation strategy, an excise tax will apply, McMahon noted. "However, if a hospital fails to meet a requirement, but the failure is neither willful nor egregious, the hospital can correct and publicly disclose the error to have it excused, thus avoiding revocation of tax-exempt status, but the excise tax would still apply," she wrote.

# **The CoC Accreditation Program**

The Cancer Program of Hannibal Regional Hospital (including the James E. Cary Cancer Center) is accredited by the American College of Surgeons, Commission on Cancer (CoC). This accreditation is granted to facilities that voluntarily commit to providing the best in cancer diagnosis and treatment and are able to comply with established CoC standards. Each cancer program must undergo a rigorous evaluation and review of its performance and compliance with the CoC standards. To maintain accreditation, facilities with accredited cancer programs must undergo an on-site review every 3 years.

# Five elements to achieve CoC-accredited cancer program:

- 1. The clinical services provide state-of-the-art pretreatment evaluation, staging, treatment, and clinical follow-up for patients with cancer seen at the program for primary, secondary, tertiary, or end-of-life care.
- 2. The cancer committee leads the program through setting goals, monitoring program activity, and evaluating patient outcomes and improving care.
- 3. The cancer conferences provide a forum for patient consultation and contribute to physician education.
- 4. The quality improvement (QI) program is the mechanism for evaluating and improving patient outcomes.
- 5. The cancer registry and database are the basis for monitoring the quality of care.

**Requirements:** Prior to establishing the navigation process, the cancer committee conducts a community needs assessment at least once during the three-year survey cycle to identify: the needs of the population served, potential to improve cancer health disparities, and gaps in resources. The results from this community needs assessment can serve as the building blocks for program development, implementation, and evaluation. The cancer committee may delegate the responsibility for the community needs assessment and program implementation to a specified individual, subcommittee, or department. CHNA results are documented in the cancer committee minutes. A patient navigation process (driven by a community needs assessment) is established to address health care disparities and barriers to care. This navigation process is evaluated, documented, and reported to the cancer committee annually.

The community needs assessment can be used to guide the initiatives planned to comply with the community outreach standards and/or the psychosocial services eligibility criteria. The cancer committee evaluates and reports on the navigation process annually. The evaluation and report includes, but is not limited to, the following: Health disparities identified, Description of the navigation process, Population(s) served and barriers identified by the community needs assessment, Documentation of activities and metrics (outcomes/outputs) and Areas for QI, enhancement, and future directions.

# II. Methodology

# b) Collaborating CHNA Parties

Working together to improve community health takes collaboration. Listed below is an in-depth profile of the local hospital and health department CHNA partners:

# **Hannibal Regional Healthcare System Profile**

6000 Hospital Drive, Hannibal, MO 63401 President and CEO: C. Todd Ahrens

**About Us:** The Hannibal Regional Healthcare System (HRHS) story began when community benefactors and leaders formed Hannibal's first hospitals - Levering Hospital in 1903 and St. Elizabeth's Hospital in 1914. The merger of these two organizations in the late 1980s led to another major milestone in the evolution of strong community-based healthcare.

In 1993 the new Hannibal Regional Hospital opened its doors on a pastoral 105-acre setting which is now a thriving healthcare campus. The beautifully appointed medical campus currently includes Hannibal Regional Hospital, Hannibal Regional Medical Group, Hannibal Regional Hospital Foundation, and the James E. Cary Cancer Center.

The Hannibal Regional Healthcare System team is nearly 1,000 strong and is mission-driven, values-based and committed to preserving the vision and legacy of our founders. Our team takes pride in continuing to create and strengthen access to community-based, contemporary healthcare resources for patients, families, and the communities we serve.

Our Mission: Your Health is Our Mission.

Our Values: Respect, Integrity, Service and Excellence.

# **Hannibal Regional Hospital Services:**

- Bone /Joint (Orthopedics)
- Cancer (Oncology)
- Emergency
- Heart (Cardiology)
- In-Patient Rehabilitation

# **Additional Services:**

- Auxiliary
- Chris Coons Women's Care Center
- Diabetes Center
- Food & Nutrition
- Hannibal Children's Center
- Hannibal Regional Hospital Foundation
- Home Health
- Imaging & Radiology
- Intensive Care Unit (ICU)

- James E. Cary Cancer Center
- Joint Replacement
- Laboratory
- Pediatrics
- Pharmacy
- Physical Therapy
- Rehabilitation Services
- Sleep Lab
- Surgical Services

# **Hannibal Regional Medical Group Services:**

- Audiology
- Cardiology
- Diabetes Education
- Family Practice
- Internal Medicine
- Occupational Medicine
- Otolaryngology

- Pain Management
- Pediatrics
- Plastic Surgery
- Podiatry
- Urology
- Vision

# Marion County Health Department

# 3105 Palmyra Rd, Hannibal, MO 63401

The Marion County Health Department is responsible for protecting and promoting the health of Marion County residents, assessing health status and needs, developing policies and priorities, and assuring the communities that public health needs are met.

Many services are available to anyone regardless of financial stature and are free of charge. Some services have a fee based on the cost of providing the service.

**Public Health** in Marion County is committed to the Core Public Health functions of assessing status of Marion County residents, policy development to meet Marion County resident's needs, and assurance that the public health needs of Marion County are met.

For further information about Public Health Services please call 573-221-1166.

- WIC
- Tuberculosis
- Pregnancy Testing
- Environmental Health
- Vital Records
- Bio-Terrorism
- Temporary Medicaid
- Emergency Preparedness
- School Health
- Communicable Disease
- Maternal & Child Health

- Case Management
- Sexually Transmitted Disease
- Daycare Consultation
- Childhood Environmental Lead Screening
- Office Visits
- Health Education
- Alliance for Substance Abuse Prevention (ASAP)
- Ticks and Tick-Borne Disease

# II. Methodology

# b) Collaborating CHNA Parties Continued

# **Consultant Qualifications**



#### **VVV Consultants LLC**

Company Profile: 601 N. Mahaffie, Olathe, KS 66061 (913) 302-7264

## **VINCE VANDEHAAR, MBA**

#### **Principal Consultant and Owner of VVV Consultants LLC**

VVV Consultants LLC was incorporated on May 28, 2009. With over 30 years of business and faculty experience in helping providers, payors and financial service firms obtain their strategic planning and research and development needs, Vince brings in-depth health industry knowledge, research aptitude, planning expertise and energy. VVV Consultants LLC services are organized, formal processes of listening to the voice of the customer. Vince started his consulting business after working for Saint Luke's Health System (SLHS) of Kansas City for 16 years. (Note: Saint Luke's Hospital of Kansas City, SLHS's largest hospital, won the Malcolm Baldrige National Quality Award in March of 2003. The Baldrige examiners cited Vince's department as "Best Practice" in the areas of customer satisfaction, market research and evaluation efforts <Kansas City Star 3/10/04>).

VVV Consultants LLC consultants have in-depth experience helping hospitals work with local health departments to engage community residents and leaders to identify gaps between existing health community resources and needs and construct detailed strategies to meet those needs, while still adhering to the hospital's mission and budget. Over the past 20 years, Vandehaar has completed eight comprehensive Baldrige aligned Community Health Needs Assessments for Saint Luke's of Kansas City System facilities (3 campuses) and was contracted to conduct two additional independent department of health consulting projects (prior to IRS 990 regs). To date, VVV has completed 55 CHNA IRS-aligned assessments for Iowa, Kansas, Missouri and Nebraska hospitals and health departments.

Vince Vandehaar, MBA is actively involved in the Kansas City community. He is a member the Greater Kansas City Employee Benefits Association, the Society for Healthcare Strategy and Market Development, the American Marketing Association Kansas City Chapter and Co-Chair of the AMA Kansas City Healthcare Special Interest Group. In addition to these roles, from 2000 to 2008, Vince served as the state chairman for MHA's Data Committee and was a member of KHA's Data Taskforce.

# **Collaborating Consultants**

# Alexa Backman, MBA - VVV Consultants LLC Associate Consultant

Alexa supports all aspects of VVV Consultants LLC healthcare consulting services and is proficient in Microsoft Word, Surveymonkey, Excel and PowerPoint. Alexa is client focused with a special interest in quality patient health delivery to meet customer needs. Alexa graduated from the University of Kansas with a Bachelor's Degree in Community Health Education in May of 2013. After graduation, Alexa started her career at Cerner Corporation as a Delivery Consultant. In 2015, Alexa received her MBA with a Health Care Management emphasis from RU's Helzberg School of Management.

# II. Methodology

# c) CHNA and Town Hall Research Process

Hannibal Regional Healthcare System's Community Health Needs Assessment (CHNA) process began in November 2015. At that time, an inquiry was made by Tim Polley, Vice President of Business Development, to VVV Consultants LLC to explore the possibility of conducting a comprehensive IRS-aligned CHNA. VVV Consultants LLC then reviewed CHNA experience, in-depth CHNA requirements and regulations, CHNA development options to meet IRS requirements and next steps after option approval.

# **VVV CHNA Deliverables:**

- Confirm HRHS service area meets 75-25 patient origin rule.
- Uncover/document basic secondary research and health of county, organized by 10 TABS.
- Conduct Town Hall meeting to discuss secondary data and uncover/prioritize county health needs.
- Conduct and report CHNA primary research (with valid N).
- Prepare and publish IRS-aligned CHNA report that meets requirements.

To ensure proper HRHS Town Hall representation that meets the 75-25 rule, the following patient origin 3-year summary was generated to document the HRHS primary service area.

Hanni	ibal Re	gional Healthcare Sy	Yr15-13			
Rank	ZIP	City	County	Totals	%	Aksum
1	63401	Hannibal	MARION	138,963	36.2%	36.2%
2	63456	Monroe City	MONROE	33,029	8.6%	44.8%
3	63468	Shelbina	SHELBY	23,558	6.1%	51.0%
4	63461	Palmyra	MARION	18,867	4.9%	55.9%
5	63459	New London	RALLS	17,684	4.6%	60.5%
6	63435	Canton	LEWIS	17,159	4.5%	65.0%
7	63334	Bowling Green	PIKE	14,811	3.9%	68.8%
8	63353	Louisiana	PIKE	13,040	3.4%	72.2%
9	63469	Shelbyville	SHELBY	6,060	1.6%	73.8%
10	63448	La Grange	LEWIS	5,425	1.4%	75.2%

	Hannibal Regional Healthcare System										
	CHNA Work Plan - Option C										
	Project Timeline and Roles 2016										
Step	Date (Start-Finish)	Lead	Task								
1	2/29/2016	VVV	Sent VVV quote for review.								
2	2/29/2016	Hosp	Select CHNA Option A/B/C. Approve and sign VVV CHNA quote.								
3	3/15/2016	VVV	Send out REQCommInvite Excel file. Hospital and health department to fill in PSA stakeholders' names, addresses and e- mails.								
Request hospital client to send MHA HIDI PO101, PO102, PO103 & patient reports to document service area for FFY 13, 14 and 15. In a request hospital to complete three year historical PSA IP/OP/ER/Clir origin file (Use ZipPSA_3yrPOrigin.xls).											
Prepare CHNA Round#2 stakeholder feedback online link. Send text hospital review.											
6	4/29/2016	VVV / Hosp	Prepare and send out PR #1 story to local media announcing upcoming CHNA work. Hospital to place release.								
7	5/6/2016	VVV	Launch and conduct online survey to stakeholders. Hospital will e- mail invite to participate to all Roster stakeholders.								
8	5/16/2016	VVV	Assemble and complete secondary research. Find and populate 10 TABS. Create Town Hall PowerPoint for presentation.								
9	5/23/2016	Hosp	Prepare and send out community Town Hall invite letter and place local ad.								
10	5/23/2016	VVV / Hosp	Prepare and send out PR #2 story to local media announcing upcoming Town Hall. VVV will mock up PR release to media sources.								
11	On or before 6/10/2016	All	Conduct conference call <i>(time TBD)</i> with hospital and health department to review (practice) Town Hall data and flow.								
12	6/16/2016	VVV	Conduct CHNA Town Hall from 11:30-1pm at the Shirley R. Bomar Community Center. Review and discuss basic health data plus rank health needs.								
13	On or before 7/15/2016	VVV	Complete analysis. Release CHNA draft #1 and seek feedback from leaders at hospital and health department.								
14	On or before 8/15/2016	VVV	Produce and release final CHNA report. Hospital will post CHNA online.								
15	On or before 8/31/2016	Hosp	Conduct client Implementation Plan PSA leadership meeting.								
16	30 days prior to end of hospital fiscal year	Hosp	Hold board meetings to discuss CHNA needs, create and adopt an Implementation Plan. Communicate CHNA plan to community.								

To meet IRS CHNA requirements, a four-phase methodology was reviewed and approved as follows:

## Phase I—Discovery:

Conduct a 30-minute conference call with the CHNA hospital client and county health department. Review / confirm CHNA calendar of events, explain / coach client to complete required participant database and schedule / organize all Phase II activities.

## Phase II—Qualify Community Need:

A) Conduct secondary research to uncover the following historical community health status for the primary service area. Use Missouri Hospital Association (MHA), Vital Statistics, Robert Wood Johnson County Health Rankings, etc. to document current state of county health organized as follows:

TAB 1. Demographic Profile
TAB 2. Economic/Business Profile
TAB 3. Educational Profile
TAB 4. Maternal and Infant Health Profile
TAB 5. Hospitalization / Providers Profile
TAB 6. Behavioral Health Profile
TAB 7. Risk Indicators & Factors
TAB 8. Uninsured Profile
TAB 9. Mortality Profile
TAB 10. Preventative Quality Measures

B) Gather historical primary research to uncover public health needs, practices and perceptions for hospital primary service areas.

## **Phase III—Quantify Community Need:**

Conduct a 90-minute Town Hall meeting with required county primary service area residents. At each Town Hall meeting, CHNA secondary data will be reviewed, facilitated group discussion will occur and a group ranking activity to determine the most important community health needs will be administered.

# Phase IV—Complete Data Analysis and Create Comprehensive Community Health Needs Assessment:

Post CHNA report findings to meet IRS-aligned CHNA criteria.

After consideration of CHNA stakeholders (sponsoring hospital and local health department), the CHNA Option C was selected with the following project schedule:

Phase I: Discovery	March - April 2016
Phase II: Secondary / Primary Research	May 2016
Phase III: Town Hall Meeting	June 16, 2016
Phase IV: Prepare / Release CHNA report	August 2016

# **Detail CHNA Development Steps Include:**

Steps to Conduct Community Health Needs Assessment							
	Development Steps						
Step #1 Commitment	Determine interest level of area healthcare leaders (Hospital, Health Dept., Mental Health Centers, Schools, Churches and Physicians, etc.), hold community meeting.						
	Prepare brief Community Health Needs Assessment Plan.						
Step #2 Planning	List goals, objectives, purpose, outcome, roles, community involvement, etc. Hold community kick-off meeting.						
Step #3 Secondary Research	Collect and report community health published facts. Gather health practice data from published secondary research sources (i.e. census, county health records, behavioral risk factors surveillance, etc.).						
	Conduct Community Roundtable (qualitative research).						
Step #4a Primary Research	Review secondary research (Step #3) with community stakeholders. Gather current opinions and identify health needs.						
	Collect community opinions (quantitative research).						
Step #4b Primary Research <optional></optional>	Gather current opinions (valid sample size) regarding community health needs and healthcare practices. If appropriate, conduct Physician Manpower Assessment to determine FTE physician need by specialty.						
	Prepare / Present comprehensive Community Health						
Steps #5 Reporting	Needs Assessment report to community leaders with recommended actions to improve health. (Note: Formal report will follow IRS Notice 2011-52 regulations).						
VVV Consultants LLC	913 302-7264						

# **Overview of Town Hall Community Priority Setting Process**

Each community has a wealth of expertise to be tapped for CHNA development. For this reason, a Town Hall is the perfect forum to gather community insight and provide an atmosphere to objectively consensus build and prioritize county health issues.

All Town Hall priority-setting and scoring processes involve the input of key stakeholders in attendance. Individuals and organizations attending the Town Halls were critically important to the success of the CHNA. The following list outlines partners invited to the Town Hall: local hospital, public health community, mental health community, free clinics, community-based clinics, service providers, local residents, community leaders, opinion leaders, school leaders, business leaders, local government, faith-based organizations and persons (or organizations serving them), people with chronic conditions, uninsured community members, low income residents and minority groups.

Hannibal Regional Healthcare System's Town Hall was held on Thursday, June 16, 2016 at the Shirley R. Bomar Community Center. Vince Vandehaar and Alexa Backman facilitated this 1½ hour session with thirty-four (34) attendees. (Note: a detailed roster of all Town Hall attendees is listed in Section V.)

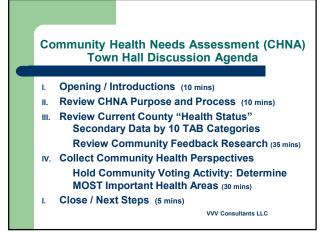
The following Town Hall agenda was conducted:


- 1. Welcome and introductions.
- 2. Review purpose for the CHNA Town Hall and roles in the process.
- 3. Presentation/review of historical county health indicators (10 tabs).
- 4. Facilitate Town Hall participant discussion of data (probe health strengths/concerns). Reflect on size and seriousness of any health concerns sited and discuss current community health strengths.
- Engage Town Hall participants to rank health needs (using four dots to cast votes on priority issues). Tally and rank top community health concerns cited.
- 6. Close meeting by reflecting on the health needs/community voting results. Inform participants on next steps.

At the end of the Town Hall session, VVV encouraged all community members to continue to contribute ideas to both hospital and health department leaders via e-mail or personal conversations.

(NOTE: To review detail Town Hall discussion content, please turn to Section V for detailed notes of session and activity card content reporting of open-end comments).







# ALL attendees welcome to share. Parking Lot There are no right or wrong answers. Only one person speaks at a time. Please give truthful responses. Have a little fun along the way.

# I. Introductions: A Conversation with the Community

Community members and organizations invited to CHNA Town Hall

Consumers: Uninsured/underinsured people, Members of at-risk populations, Parents, caregivers and other consumers of health care in the community, and Consumer squeezers.

Community leaders and groups: The hospital organization's board members, Local dergy and congregational leaders, Presidents or chairs of civic or service clubs -- Chamber of Commerce, veterans' organizations, Lions, Rotary, etc., Representatives from businesses -- owners/CEO's of large businesses (local or large corporations with local branches),Business people & merchants (e.g., who sell lobacco, alchob), or other drugs), Representatives from organized labor, Political, appointed and elected officials, Foundations, United Way organizations. And other "community leaders."

Public and other organizations: Public health officials, Directors or staff of health and human service organizations. (Int/Community planners and development officials, Individuals with business and economic development experience, Welfare and social service agency staff, fousing advocates - administrators of housing programs: homeless shelters, low-income-family housing and serion housing-directation officials and staff - school superintendents, principals and teachers, Public safety officials, produced to the state of the state of the staff of the sta

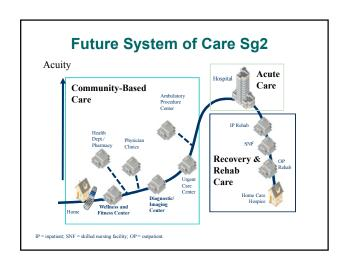
Other providers: Physicians, Leaders in other not-for-profit health care organizations, such as hospitals, clinics, nursing homes and home-based and community-based services, Leaders from Catholic Charities and other faith-based service providers, Mental health providers, Oral health providers, Health insurers, Parish and congregational nursing programs, Other health

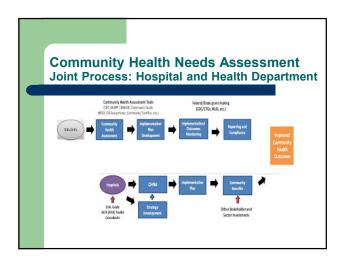
# II. Purpose: Why Conduct Community Health Needs Assessment?

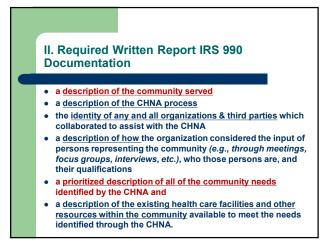
- To determine health-related trends and issues of the community.
- To understand/evaluate health delivery programs in place.
- To develop strategies to address unmet health needs.
- To meet Federal requirements both local hospital and health department.

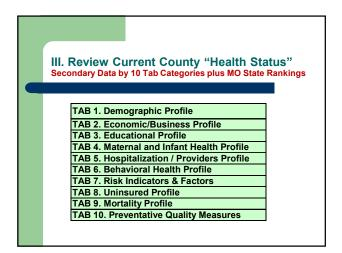
# **II. Review CHNA Definition**


- A Community Health Needs Assessment (CHNA) is a systematic collection, assembly, analysis, and dissemination of information about the health of the community. (NOTE: Some the data has already been collected (published) by local, state and federal public health organizations. Some data will be collected today).
- CHNA's role is to identify <u>factors</u> that affect the health of a population and <u>determine the</u> <u>availability of resources</u> to adequately address those factors.

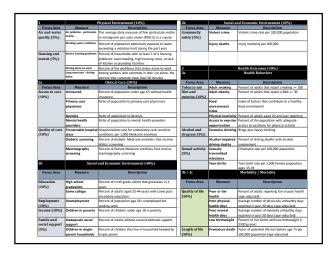














- 1) Tomorrow: What is occurring or might occur that would affect the "health of our community?"
- 2) <u>Today</u>: What are the <u>strengths</u> of our community that contribute to health?
- 3) Today: Are there healthcare services in your community / neighborhood that you feel need to be improved and / or changed?





# II. Methodology

# d) Community Profile (A Description of Community Served)

# Marion County, Missouri Community Profile



# **Demographics**

The population of Marion County was estimated to be 28,880 on July 1, 2015, and had a 0.3% change in population from April 1, 2010–July 1, 2015. According to the United States Census Bureau, its county seat is Palmyra. Unique from most third class counties in the state Marion has two courthouses, the second located in Hannibal. Marion County is part of the Hannibal, MO Metropolitan Statistical Area, which is included in the Quincy-Hannibal, IL-MO Combined Statistical Area. The county has a total area of 444 square miles, of which 437 square miles is land and 7.4 square miles is water.<sup>2</sup> Marion County's population density is 66 persons per square mile and its industries providing employment are Educational (health and social services) (21.2%), Agriculture (forestry, fishing and hunting, and mining) (18.3%), Construction (10.5%), and Professional (scientific, management, administrative, and waste management services) (10.0%).3

The major highway transportation is by I-72, US-24, US-36, US-61, Route 6 and Route 168.<sup>4</sup>

http://www.census.gov/quickfacts/table/PST045215/29127 2 U.S. Census Bureaus

Hannibal Regional Healthcare System - PSA Detail Demographic Profile												
			Population			Households		HH	Per Capita			
Zip	Name	County	YR 2014	YR 2019	Chg.	YR 2014	YR 2019	Avg. Size	Income 14			
63401	Hannibal	MARION	21,767	21,837	0.3%	8,651	8,693	2.4	\$18,806			
63454	Maywood	MARION	1,059	1,059	0.0%	424	425	2.5	\$21,500			
		MARION		6,178	1.9%	2,367	2,421	2.5	\$20,344			
63463	Philadelphia	MARION	641	656	2.3%	243	250	2.6	\$17,666			
63471	Taylor	MARION	605	614	1.5%	250	255	2.4	\$24,733			
Totals			30,137	30,344	6.0%	11,935	12,044	2.5	\$20,610			

			Population				YR 2014		Females
Zip	Name	County	YR 2014	Pop. 65+	Kids <18	Gen. Y	Males	Females	Age 20_35
63401	Hannibal	MARION	21,767	3,535	5,632	6,769	10,491	11,276	2,189
63454	Maywood	MARION	1,059	186	248	276	540	519	73
		MARION		1,071	1,619	1,770	2,968	3,097	510
63463	Philadelphia	MARION	641	94	173	190	317	324	61
63471	Taylor	MARION	605	112	145	158	306	299	42
Totals			30,137	4,998	7,817	9,163	14,622	15,515	2,875

			<b>Population</b>				Aver	HH	
Zip	Name	County	White	Black	Amer. Ind.	Hisp.	HH Inc. 14	YR 2014	HH \$50K+
63401	Hannibal	MARION	19,501	1,383	46	391	\$46,584	8,651	3,187
63454	Maywood	MARION	1,030	8	1	11	\$53,699	424	191
63461	Palmyra	MARION	5,790	133	7	57	\$51,671	2,367	1,060
63463	Philadelphia	MARION	630	2	0	2	\$46,600	243	91
63471	Taylor	MARION	598	1	1	1	\$59,853	250	141
Totals			27,549	1,527	55	462	\$51,681	11,935	4,670

Source: ERSA Demographics

# Monroe County, Missouri Community Profile



# **Demographics**

The population of Monroe County was estimated to be 8,583 on July 1, 2015, and had a -2.9% change in population from April 1, 2010–July 1, 2015.¹ According to the United States Census Bureau, its county seat is Paris. The county has a total area of 670 square miles, of which 648 square miles is land and 23 square miles is water.² Monroe County's population density is 13 persons per square mile and its industries providing employment are Arts (entertainment, recreation, accommodation and food services) (24.0%), Agriculture (forestry, fishing and hunting, and mining) (18.7%), Professional (scientific, management, administrative, and waste management services) (17.0%), Educational (health and social services) (15.2%) and Manufacturing (11.7%).³

**The major highway transportation** is by U.S. Route 24, U.S. Route 36, US-61, Route 15, Route 107 and Route 151.<sup>4</sup>

http://www.census.gov/quickfacts/table/PST045215/29137
 U.S. Census Bureaus
 http://www.city-data.com/county/Monroe\_County-Mo.html
 U.S. Census Bureaus

Hannibal Regional Healthcare System - PSA  Detail Demographic Profile											
			Population			Households		НН	Per Capita		
Zip	Name	County	YR 2014	YR 2019	Chg.	YR 2014	YR 2019	Avg. Size	Income 14		
63456	Monroe City	MONROE	4,230	4,292	1.5%	1,738	1,770	2.4	\$18,806		
65258	Holliday	MONROE	518	514	-0.8%	207	206	2.5	\$19,607		
65263	Madison	MONROE	1,877	1,860	-0.9%	735	729	2.6	\$18,481		
65275	Paris	MONROE	2,456	2,460	0.2%	1,047	1,057	2.3	\$21,077		
65282	Santa Fe	MONROE	173	186	7.5%	72	78	2.4	\$22,247		
65283	Stoutsville	MONROE	371	368	-0.8%	174	174	2.1	\$24,468		
Totals			9,625	9,680	6.7%	3,973	4,014	2.4	\$20,781		

			Population				YR 2014		Females
Zip	Name	County	YR 2014	Pop. 65+	Kids <18	Gen. Y	Males	Females	Age 20_35
63456	Monroe City	MONROE	4,230	781	1,068	1,156	2,098	2,132	341
65258	Holliday	MONROE	518	99	130	138	260	258	40
65263	Madison	MONROE	1,877	347	536	494	939	938	138
65275	Paris	MONROE	2,456	593	525	601	1,198	1,258	175
65282	Santa Fe	MONROE	173	35	30	39	95	78	11
65283	Stoutsville	MONROE	371	83	68	80	198	173	22
Totals			9,625	1,938	2,357	2,508	4,788	4,837	727

			Population				Aver	HH	
Zip	Name	County	White	Black	Amer. Ind.	Hisp.	HH Inc. 14	YR 2014	HH \$50K+
63456	Monroe City	MONROE	3,895	192	16	53	\$45,387	1,738	642
65258	Holliday	MONROE	503	1	2	3	\$49,064	207	83
65263	Madison	MONROE	1,826	1	8	25	\$47,195	735	287
65275	Paris	MONROE	2,330	72	7	16	\$48,671	1,047	386
65282	Santa Fe	MONROE	169	1	2	0	\$53,453	72	40
65283	Stoutsville	MONROE	358	3	4	3	\$52,170	174	77
Totals			9,081	270	39	100	\$49,323	3,973	1,515

Source: ERSA Demographics

# **Shelby County, Missouri Community Profile**



# **Demographics**

The population of Shelby County was estimated to be 6,128 on July 1, 2015, and had a -3.8% change in population from April 1, 2010–July 1, 2015.1 According to the United States Census Bureau, its county seat is Shelbyville. The county has a total area of 502 square miles, of which 501 square miles is land and 1.5 square miles is water. <sup>2</sup> Shelby County's population density is 12 persons per square mile and its industries providing employment are Agriculture (forestry, fishing and hunting, and mining) (16.9%), Construction (15.7%), Manufacturing (13.5%), Educational (health and social services) (12.4%), and Arts (entertainment, recreation, accommodation and food services) (11.2%).3

The major highway transportation is by Interstate 72, U.S. Route 36, US-61, Route 15, Route 151 and Route 168.4

http://www.census.gov/quickfacts/table/PST045215/29205
 U.S. Census Bureaus
 http://www.city-data.com/county/Shelby\_County-MO.html
 U.S. Census Bureaus

Hannibal Regional Healthcare System - PSA Detail Demographic Profile										
	Population   Households   HH   Per Capit									
Zip	Name	County	YR 2014	YR 2019	Chg.	YR 2014	YR 2019	Avg. Size	Income 14	
63434	Bethel	SHELBY	663	663	0.0%	231	231	2.8	\$18,396	
63437	Clarence	SHELBY	1,477	1,446	-2.1%	605	592	2.3	\$20,213	
63439	Emden	SHELBY	164	167	1.8%	67	68	2.4	\$21,343	
63443	Hunnewell	SHELBY	507	505	-0.4%	218	217	2.3	\$20,717	
63450	Lentner	SHELBY	84	82	-2.4%	34	33	2.4	\$19,118	
63451	Leonard	SHELBY	245	240	-2.0%	97	95	2.4	\$20,456	
63468	Shelbina	SHELBY	2,603	2,557	-1.8%	1,054	1,034	2.4	\$17,858	
63469	Shelbyville	SHELBY	1,220	1,219	-0.1%	503	503	2.4	\$20,471	
Totals			6,963	6,879	-6.9%	2,809	2,773	2.4	\$19,822	

			Population				YR 2014		Females
Zip	Name	County	YR 2014	Pop. 65+	Kids <18	Gen. Y	Males	Females	Age 20_35
63434	Bethel	SHELBY	663	106	187	185	341	322	62
63437	Clarence	SHELBY	1,477	305	401	372	731	746	117
63439	Emden	SHELBY	164	29	44	45	82	82	15
63443	Hunnewell	SHELBY	507	109	116	129	251	256	39
63450	Lentner	SHELBY	84	20	21	22	40	44	7
63451	Leonard	SHELBY	245	42	74	65	121	124	21
63468	Shelbina	SHELBY	2,603	571	633	680	1,272	1,331	202
63469	Shelbyville	SHELBY	1,220	235	313	326	608	612	109
Totals			6,963	1,417	1,789	1,824	3,446	3,517	572

			Population				Aver	HH	
Zip	Name	County	White	Black	Amer. Ind.	Hisp.	HH Inc. 14	YR 2014	HH \$50K+
63434	Bethel	SHELBY	639	1	1	6	\$52,177	231	94
	Clarence	SHELBY	1,430	22	4	20	\$48,320	605	232
63439		SHELBY	158	1	0	2	\$51,691	67	29
	Hunnewell	SHELBY	492	5	3	5	\$47,984	218	82
	Lentner	SHELBY	81	1	0	1	\$46,164	34	13
63451	Leonard	SHELBY	238	3	1	4	\$50,621	97	37
63468	Shelbina	SHELBY	2,553	21	6	30	\$43,458	1,054	333
63469	Shelbyville	SHELBY	1,189	4	2	13	\$49,287	503	210
Totals			6,780	58	17	81	\$15,467	2,809	1,030

Source: ERSA Demographics

# Ralls County, Missouri Community Profile



# **Demographics**

The population of Ralls County was estimated to be 10,196 on July 1, 2015, and had a 0.3% change in population from April 1, 2010–July 1, 2015. According to the United States Census Bureau, its county seat is New London. Ralls County is part of the Hannibal, MO Metropolitan Statistical Area, which is included in the Quincy-Hannibal, IL-MO Combined Statistical Area. The county has a total area of 484 square miles, of which 470 square miles is land and 14 square miles is water. Ralls County's population density is 22 persons per square mile and its industries providing employment are Professional (scientific, management, administrative, and waste management services) (18.4%), Transportation (warehousing and utilities) (17.3%), Retail trade (16.5%), and Agriculture (forestry, fishing and hunting, and mining) (13.3%).

**The major highway transportation** is by Interstate 72, U.S. Route 24, U.S. Route 36, U.S. Route 54, U.S. Route 61, Route 19, Route 79 and Route 154.<sup>4</sup>

http://www.census.gov/quickfacts/table/PST045215/29173
 2 U.S. Census Bureaus
 3 http://www.city-data.com/county/Ralls\_County-MO.html
 4 U.S. Census Bureaus

	Hannibal Regional Healthcare System - PSA  Detail Demographic Profile											
			Population			Households		HH	Per Capita			
Zip	Name	County	YR 2014	YR 2019	Chg.	YR 2014	YR 2019	Avg. Size	Income 14			
63436	Center	RALLS	1,084	1,084	0.0%	454	456	2.5	\$18,578			
63459	New London	RALLS	4,526	4,520	-0.1%	1,810	1,816	2.6	\$22,572			
63462	Perry	RALLS	1,548	1,580	2.1%	707	724	2.5	\$20,953			
Totals	Totals 7,158 7,184 1.9% 2,971 2,996 2.5 \$20,701											

			Population				YR 2014		Females
Zip	Name	County	YR 2014	Pop. 65+	Kids <18	Gen. Y	Males	Females	Age 20_35
63436	Center	RALLS	1,084	243	253	262	535	549	76
63459	<b>New London</b>	RALLS	4,526	771	1,143	1,269	2,276	2,250	347
63462	Perry	RALLS	1,548	343	320	378	799	749	103
Totals			7,158	1,357	1,716	1,909	3,610	3,548	526

			Population				Aver	НН	
Zip	Name	County	White	Black	Amer. Ind.	Hisp.	HH Inc. 14	YR 2014	HH \$50K+
63436	Center	RALLS	1,051	10	0	10	\$44,014	454	171
63459	New London	RALLS	4,312	104	15	54	\$56,418	1,810	913
63462	Perry	RALLS	1,507	5	3	38	\$45,856	707	263
Totals			6,870	119	18	102	\$48,763	2,971	1,347

Source: ERSA Demographics

#### Lewis County, Missouri Community Profile



### **Demographics**

The population of Lewis County was estimated to be 10,207 on July 1, 2015. According to the United States Census Bureau, its county seat is Monticello. Lewis County is of the Quincy, IL–MO Metropolitan Statistical Area. The county has a total area of 511 square miles, of which 505 square miles is land and 5.8 square miles is water. Lewis County's population density is 20 persons per square mile and its industries providing employment are Educational (health and social services) (21.6%), Agriculture (forestry, fishing and hunting, and mining) (20.3%), Construction (11.5%), and Manufacturing (10.8%).

**The major highway transportation** is by U.S. Route 61, Route 6, Route 81 and Route 156.<sup>4</sup>

<sup>&</sup>lt;sup>1</sup> http://www.census.gov/quickfacts/table/PST045215/29111 <sup>2</sup> U.S. Census Bureaus <sup>3</sup> http://www.city-data.com/county/Lewis\_County-MO.html <sup>4</sup> U.S. Census Bureaus

	Hannibal Regional Healthcare System - PSA  Detail Demographic Profile												
	Population   Households   HH   Per Capita												
Zip	Name	County	YR 2014	YR 2019	Chg.	YR 2014	YR 2019	Avg. Size	Income 14				
63435	Canton	LEWIS	3,931	3,995	1.6%	1,352	1,378	2.5	\$17,414				
63438	Durham	LEWIS	435	437	0.5%	173	175	2.5	\$19,485				
63440	Ewing	LEWIS	1,313	1,304	-0.7%	538	536	2.3	\$19,430				
63447	La Belle	LEWIS	1,151	1,151	0.0%	440	442	2.4	\$15,776				
63448	La Grange	LEWIS	1,609	1,635	1.6%	689	702	2.3	\$20,382				
63452	Lewistown	LEWIS	1,187	1,173	-1.2%	485	479	2.4	\$18,654				
63457	Monticello	LEWIS	320	322	0.6%	108	109	2.9	\$19,093				
63473	63473   Williamstown   LEWIS   195   198   1.5%   81   82   2.4   \$24,150												
Totals			10,141	10,215	4.0%	3,866	3,903	2.5	\$19,298				

			Population				YR 2014		Females
Zip	Name	County	YR 2014	Pop. 65+	Kids <18	Gen. Y	Males	Females	Age 20_35
63435	Canton	LEWIS	3,931	664	1,094	1,321	1,902	2,029	481
63438	Durham	LEWIS	435	72	107	116	225	210	33
63440	Ewing	LEWIS	1,313	217	313	392	706	607	96
63447	La Belle	LEWIS	1,151	230	296	311	597	554	87
63448	La Grange	LEWIS	1,609	295	385	447	793	816	141
63452	Lewistown	LEWIS	1,187	232	291	339	605	582	80
63457	Monticello	LEWIS	320	61	95	76	161	159	22
63473	Williamstown	LEWIS	195	32	71	43	98	97	13
Totals			10,141	1,803	2,652	3,045	5,087	5,054	953

			Population				Aver	HH	
Zip	Name	County	White	Black	Amer. Ind.	Hisp.	HH Inc. 14	YR 2014	HH \$50K+
63435	Canton	LEWIS	3,643	188	6	53	\$48,164	1,352	516
63438	Durham	LEWIS	421	2	0	9	\$48,995	173	66
63440	Ewing	LEWIS	1,249	6	7	28	\$46,659	538	191
63447	La Belle	LEWIS	1,070	46	3	22	\$40,284	440	112
63448	La Grange	LEWIS	1,440	114	3	42	\$47,588	689	253
63452	Lewistown	LEWIS	1,143	15	9	10	\$45,285	485	156
63457	Monticello	LEWIS	308	3	2	5	\$55,970	108	48
63473	Williamstown	LEWIS	186	3	0	4	\$58,138	81	35
Totals			9,460	377	30	173	\$48,885	3,866	1,377

Source: ERSA Demographics

#### Pike County, Missouri Community Profile



### **Demographics**

The population of Pike County was estimated to be 18,348 on July 1, 2015, and had a -0.9% change in population from April 1, 2010–July 1, 2015. According to the United States Census Bureau, its county seat is Bowling Green. The county has a total area of 685 square miles, of which 670 square miles is land and 14 square miles is water. Pike County's population density is 28 persons per square mile and its industries providing employment are Manufacturing (23.1%) and Professional (scientific, management, administrative, and waste management services) (17.2%).

**The major highway transportation** is by U.S. Route 54, U.S. Route 61, Route 79 and Route 161.<sup>4</sup>

<sup>&</sup>lt;sup>1</sup> http://www.census.gov/quickfacts/table/PST045215/29163 <sup>2</sup> U.S. Census Bureaus <sup>3</sup> http://www.city-data.com/county/Pike\_County-MO.html <sup>4</sup> U.S. Census Bureaus

	Hannibal Regional Healthcare System - PSA  Detail Demographic Profile											
	Population   Households   HH   Per Capita											
Zip	Name	County	YR 2014	YR 2019	Chg.	YR 2014	YR 2019	Avg. Size	Income 14			
63330	Annada	PIKE	116	120	3.4%	58	60	2.0	\$27,153			
63334	<b>Bowling Green</b>	PIKE	8,601	8,628	0.3%	2,459	2,465	2.6	\$17,103			
63336	Clarksville	PIKE	1,395	1,426	2.2%	607	622	2.3	\$21,533			
63339	Curryville	PIKE	1,061	1,107	4.3%	380	396	2.8	\$17,992			
63344	Eolia	PIKE	1,547	1,553	0.4%	581	584	2.6	\$20,408			
63353	Louisiana	PIKE	4,542	4,527	-0.3%	1,904	1,901	2.4	\$19,156			
63433	Ashburn	PIKE	71	70	-1.4%	29	29	2.5	\$18,107			
63441	Frankford	PIKE	1,219	1,273	4.4%	499	523	2.4	\$21,039			
Totals			18,552	18,704	13.4%	6,517	6,580	2.4	\$20,311			

			Population				YR 2014		Females
Zip	Name	County	YR 2014	Pop. 65+	Kids <18	Gen. Y	Males	Females	Age 20_35
63330	Annada	PIKE	116	23	23	32	61	55	8
63334	<b>Bowling Green</b>	PIKE	8,601	1,143	1,826	3,345	5,274	3,327	629
63336	Clarksville	PIKE	1,395	285	296	367	720	675	101
63339	Curryville	PIKE	1,061	172	291	290	545	516	79
63344	Eolia	PIKE	1,547	240	432	464	783	764	133
63353	Louisiana	PIKE	4,542	946	1,098	1,267	2,204	2,338	398
63433	Ashburn	PIKE	71	14	16	20	38	33	6
63441	Frankford	PIKE	1,219	233	285	345	638	581	92
Totals			18,552	3,056	4,267	6,130	10,263	8,289	1,446

			<b>Population</b>				Aver	HH	
Zip	Name	County	White	Black	Amer. Ind.	Hisp.	HH Inc. 14	YR 2014	HH \$50K+
63330	Annada	PIKE	111	4	0	0	\$54,307	58	23
63334	<b>Bowling Green</b>	PIKE	7,304	1,115	18	115	\$51,606	2,459	1,041
63336	Clarksville	PIKE	1,291	69	1	20	\$49,476	607	218
63339	Curryville	PIKE	1,020	21	4	17	\$50,033	380	158
63344	Eolia	PIKE	1,447	63	6	23	\$53,535	581	279
63353	Louisiana	PIKE	4,164	174	11	154	\$45,446	1,904	633
63433	Ashburn	PIKE	67	2	0	1	\$44,331	29	11
63441	Frankford	PIKE	1,177	21	5	16	\$51,158	499	221
Totals			16,581	1,469	45	346	\$49,987	6,517	2,584

Source: ERSA Demographics

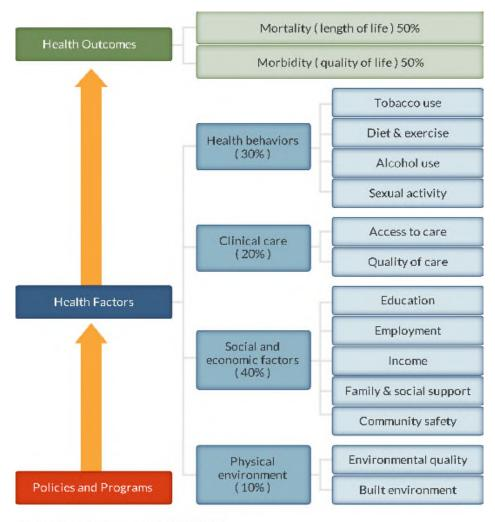
# III. Community Health Status

[VVV Consultants LLC]

# III. Community Health Status a) Historical Health Statistics

## **Health Status Profile**

This section of the CHNA reviews published quantitative community health indicators and results of our recent CHNA Town Hall. To produce this profile, VVV Consultants LLC staff analyzed data from multiple sources. This analysis focuses on a set of published health indicators organized by ten areas of focus (10 tabs), results from the 2015 County Health Rankings and conversations from Town Hall primary research. *Each table reflects a Trend column, with GREEN denoting growing/high performance indicators, YELLOW denoting minimal change/average performance indicators and RED denoting declining/low performance indicators.* <Note: The Robert Wood Johnson Foundation collaborates with the University of Wisconsin Population Health Institute to release annual *County Health Rankings*. As seen below in model, these rankings are based on a number of health factors.>



County Health Rankings model @2012 UWPHI

## **Secondary Research**

#### 2016 State Health Rankings for Northeast Missouri Region (6 Counties)

#	MO Rank of 114 Counties	Definitions	NE MO Reg (6) AVG	TREND	MO RURAL NORM (26) AVG
1	Health Outcomes		44		49
2	Mortality	Length of Life	39		52
3	Morbidity	Quality of Life	54		48
4	Health Factors		40		51
5	Health Behaviors	Tobacco Use, Diet/Exercise, Alcohol Use, Sexual Activitiy	52		51
6	Clinical Care	Access to care / Quality of Care	62		65
7	Social & Economic Factors	Education, Employment, Income, Family/Social support, Community Safety	36		50
8	Physical Environment	Environmental quality	39		38
htt	p://www.countyhealthrankings.org, relea	sed 2016			

Missouri Rural Norm (N=26) includes the following counties: Lewis, Marion, Monroe, Pike, Ralls, Shelby, Audrain, Bates, Benton, Henry, Johnson, Lafayette, Macon, Pettis, St. Clair, DeKalb, Sullivan, Ray, Caldwell, Daviess, Cass, Clinton, Andrew, Harrison, Phelps and Vernon.

			NE MO						
#	MO Rank of 114 Counties	Definitions	Reg (6)	Lewis	Marion	Monroe	Pike	Ralls	Shelby
1	Health Outcomes		44	31	54	21	57	16	85
2	Mortality	Length of Life	39	28	56	2	47	21	82
3	Morbidity	Quality of Life	54	36	52	83	68	11	72
4	Health Factors		40	40	45	27	80	17	29
		Tobacco Use, Diet/Exercise,							
5	Health Behaviors	Alcohol Use, Sexual Activitiy	52	84	88	26	64	20	32
		Access to care / Quality of							
6	Clinical Care	Care	62	64	13	55	98	67	73
		Education, Employment,							
		Income, Family/Social							
7	Social & Economic Factors	support, Community Safety	36	16	42	41	67	17	32
8	Physical Environment	Environmental quality	39	21	53	23	92	28	14

http://www.countyhealthrankings.org, released 2016

Missouri Rural Norm (N=26) includes the following counties: Lewis, Marion, Monroe, Pike, Ralls, Shelby, Audrain, Bates, Benton, Henry, Johnson, Lafayette, Macon, Pettis, St. Clair, DeKalb, Sullivan, Ray, Caldwell, Daviess, Cass, Clinton, Andrew, Harrison, Phelps and Vernon.

When considering the state of community health, it's important to review published health data by topic area. Below is a summary of key tabs of information collected:

Tab 1a Demographic Profile

			NE MO		State of	MO Rural	
Tab		Health Indicator	Reg (6)	Trend	МО	Norm (26)	Source
12	a	Population estimates, July 1, 2015, (V2015)	82,342		6,083,672	22.762	People Quick Facts
·u	ŭ	Population, percent change - April 1, 2010 (estimates	02,042		0,000,012	22,102	r copie Quick r acts
10	h	base) to July 1, 2015, (V2015)	-1.4%		1.6%	-1.6%	People Quick Facts
Ia		5030/10 001y 1, 2010, (¥2010)	-17/0		1.076	-1.076	reopie Quick racts
1a	С	Population, Census, April 1, 2010	82,888		5,988,927	22,849	People Quick Facts
1a	d	Persons under 5 years, percent, July 1, 2014, (V2014)	5.7%		6.2%	5.7%	People Quick Facts
1a	e	Persons under 18 years, percent, July 1, 2014, (V2014)	22.6%		23.0%	22.7%	People Quick Facts
1a	f	Persons 65 years and over, percent, July 1, 2014, (V2014)	18.7%		15.4%	18.5%	People Quick Facts
		Female persons, percent, July 1, 2014, (V2014)	49.3%		50.9%		People Quick Facts
1a	h	White alone, percent, July 1, 2014, (V2014) (a)	94.2%		83.5%	94.4%	People Quick Facts
1a	i	Black or African American alone, percent, July 1, 2014, (V2014) (a)	3.5%		11.8%	2.7%	People Quick Facts
1a	j	Hispanic or Latino, percent, July 1, 2014, (V2014) (b)	1.6%		4.0%	3.0%	People Quick Facts
1a	k	Foreign born persons, percent, 2010-2014	1.1%		3.9%	1.8%	People Quick Facts
1a	ı	Language other than English spoken at home, percent of persons age 5 years+, 2010-2014	3.2%		6.1%	4.0%	People Quick Facts
1a	m	Living in same house 1 year ago, percent of persons age 1 year+, 2010-2014	87.6%		83.9%	85.4%	People Quick Facts

Tab		Health Indicator	NE MO Reg (6)	Lewis	Marion	Monroe	Pike	Ralls	Shelby
1a	а	Population estimates, July 1, 2015, (V2015)	82,342	10,207	28,880	8,583	18,348	10,196	6,128
		Population, percent change - April 1, 2010 (estimates							
1a	b	base) to July 1, 2015, (V2015)	-1.4%	NA	0.3%	-2.9%	-0.9%	0.3%	-3.8%
1a	С	Population, Census, April 1, 2010	82,888	10,211	28,781	8,840	18,516	10,167	6,373
1a	d	Persons under 5 years, percent, July 1, 2014, (V2014)	5.7%	5.8%	6.3%	5.2%	5.9%	5.2%	5.8%
1a	е	Persons under 18 years, percent, July 1, 2014, (V2014)	22.6%	22.8%	23.5%	22.6%	21.9%	21.8%	23.1%
1a	f	Persons 65 years and over, percent, July 1, 2014, (V2014)	18.7%	18.0%	16.9%	20.8%	16.5%	19.3%	20.6%
1a	g	Female persons, percent, July 1, 2014, (V2014)	49.3%	5.0%	51.6%	49.4%	44.8%	49.6%	50.3%
1a	h	White alone, percent, July 1, 2014, (V2014) (a)	94.2%	94.2%	91.5%	94.7%	90.4%	96.8%	97.7%
1a	i	Black or African American alone, percent, July 1, 2014, (V2014) (a)	3.5%	3.3%	5.2%	2.8%	7.6%	1.2%	0.7%
1a	j	Hispanic or Latino, percent, July 1, 2014, (V2014) (b)	1.6%	1.6%	1.6%	1.2%	2.2%	1.2%	1.6%
		Foreign born persons, percent, 2010-2014	1.1%	1.8%	1.5%	0.6%	1.2%	0.5%	1.0%
1a	ı	Language other than English spoken at home, percent of persons age 5 years+, 2010-2014	3.2%	4.3%	2.6%	3.7%	3.6%	1.4%	3.4%
		Living in same house 1 year ago, percent of persons age 1 year+, 2010-2014	87.6%	88.0%	86.5%	85.7%	83.3%	90.4%	91.6%

Tab 1b Demographic Profile

Tab		Health Indicator	NE MO Reg (6)	Trend	State of MO	MO Rural Norm (26)	Source
1b	а	Veterans, 2010-2014	7,255		466,762	2,066 AVG	People Quick Facts
1b	b	Population per square mile, 2010	26.9		87.1	36.4	Geography Quick Facts
1b	C	Children in single-parent households, 2016	29.5%		33.0%	28.9%	County Health Rankings
1b	d	Persons in poverty, percent	15.9%		15.5%	16.5%	People Quick Facts
1b	e	Limited access to healthy foods, 2016	8.5%		6.0%	7.2%	County Health Rankings
1b	f	Seniors, low access to store (%), 2010	3.9%		NA	3.2%	U.S. Department of Agriculture - Food Environment Atlas
1b	g	Registered Voters in Missouri, 2012	55,436		4,190,936	15,502	Missouri Secretary of State

Tab		Health Indicator	NE MO Reg (6)	Lewis	Marion	Monroe	Pike	Ralls	Shelby
1b	а	Veterans, 2010-2014	7,255	846	2,282	853	1,828	941	505
1b	b	Population per square mile, 2010	26.9	20.2	65.9	13.6	27.6	21.6	12.7
1b	С	Children in single-parent households, 2016	29.5%	26.0%	41.0%	25.0%	31.0%	28.0%	26.0%
1b	d	Persons in poverty, percent	15.9%	14.3%	18.0%	15.8%	18.9%	11.6%	16.6%
1b	e	Limited access to healthy foods, 2016	8.5%	16.0%	6.0%	1.0%	10.0%	3.0%	15.0%
1b		Seniors, low access to store (%), 2010	3.9%	7.3%	2.3%	0.9%	4.0%	1.7%	7.3%
		Registered Voters in Missouri, 2012	55,436	6,661	19,274	5,965	11,394	7,475	4,667

Tab 2 Economic Profile

			NE MO		State of	MO Rural	
Tab		Health Indicator	Reg (6)	Trend	MO	Norm (26)	Source
		Per capita income in past 12 months (in 2014 dollars),					
2	а	2010-2014	\$20,855		\$26,006	\$21,403	People Quick Facts
2	b	Housing units, July 1, 2014, (V2014)	38,343		2,735,742	10,243	People Quick Facts
2	c	Persons per household, 2010-2014	2.4		2.5	2.5	People Quick Facts
2	d	Severe housing problems, 2016	10.2%		15.0%	11.7%	County Health Rankings
2	е	Total retail sales per capita, 2012	\$10,024		\$15,036	\$10,104	Business Quick Facts
2	f	All firms, 2012	1,050		491,606	1,818	Business Quick Facts
2	g	Unemployment, 2016	5.7%		6.1%	6.1%	County Health Rankings
2	h	Food Insecurity Rate, 2013	15.0%		16.8%	15.1%	Feeding America
		•					U.S. Department of
2	li	Grocery stores/1,000 pop, 2012	0.2		NA	0.2	Agriculture - Food Environment Atlas
		,					U.S. Department of
2	li	Low income & low access to store (%), 2010	8.6%		NA	7.2%	Agriculture - Food Environment Atlas
	ľ	(14), = 11				_,,	U.S. Department of
2	k	SNAP participants (% eligible pop), 2010*	89.0%		NA	89.0%	Agriculture - Food Environment Atlas
	Ť	Mean travel time to work (minutes), workers age 16					
2	ı	vears+, 2010-2014	22.3		23.1	23.5	People Quick Facts
_	Ė	, , ,					
2	m	Long commute - driving alone, 2016	31.7%		30.0%	32.1%	County Health Rankings

			NE MO						
Tab		Health Indicator	Reg (6)	Lewis	Marion	Monroe	Pike	Ralls	Shelby
2	а	Per capita income in past 12 months (in 2014 dollars), 2010-2014	\$20,855	\$19,514	\$22,731	\$20,303	\$18,738	\$23,588	\$20,256
2	b	Housing units, July 1, 2014, (V2014)	38,343	4,497	12,884	4,819	7,828	5,136	3,179
2	С	Persons per household, 2010-2014	2.4	2.5	2.4	2.4	2.5	2.5	2.4
2	d	Severe housing problems, 2016	10.2%	12.0%	10.0%	9.0%	13.0%	8.0%	9.0%
2	е	Total retail sales per capita, 2012	\$10,024	\$8,423	\$17,691	\$9,192	\$10,286	\$5,099	\$9,454
2	f	All firms, 2012	1,050	672	2,385	654	1,365	585	637
2	g	Unemployment, 2016	5.7%	5.2%	5.5%	6.6%	5.7%	5.3%	6.0%
2	h	Food Insecurity Rate, 2013	15.0%	14.2%	16.3%	15.5%	15.6%	12.8%	15.3%
2	i	Grocery stores/1,000 pop, 2012	0.2	0.2	0.2	0.2	0.2	0.3	0.3
2	j	Low income & low access to store (%), 2010	8.6%	16.2%	6.2%	1.3%	10.0%	2.9%	14.9%
2	k	SNAP participants (% eligible pop), 2010*	89.0%	89.0%	89.0%	89.0%	89.0%	89.0%	89.0%
		Mean travel time to work (minutes), workers age 16 years+, 2010-2014	22.3	23.7	18.7	26.0	22.0	22.1	21.5
		Long commute - driving alone, 2016	31.7%	46.0%	20.0%	41.0%	28.0%	28.0%	27.0%

## Tab 3 Public Schools Health Delivery Profile

Currently, school districts are providing on-site primary health screenings and basic care.

Tab		Health Indicator	NE MO Reg (6)	Trend	State of MO	MO Rural Norm (26)	Source
							U.S. Department of Agriculture - Food
3	а	Students Eligible for Free Lunch (%), 2010	36.0%		NA	37.4%	Environment Atlas
		High school graduate or higher, percent of persons age					
3	b	25 years+, 2010-2014	86.3%		88.0%	86.5%	People Quick Facts
		Bachelor's degree or higher, percent of persons age 25					
3	С	years+, 2010-2014	14.2%		26.7%	15.8%	People Quick Facts

Tab		Health Indicator	NE MO Reg (6)	Lewis	Marion	Monroe	Pike	Ralls	Shelby
3	а	Students Eligible for Free Lunch (%), 2010	36.0%	36.8%	41.3%	37.0%	37.8%	30.8%	32.2%
	_	High school graduate or higher, percent of persons age							
3	b	25 years+, 2010-2014	86.3%	87.4%	83.9%	89.3%	79.1%	88.4%	89.6%
		Bachelor's degree or higher, percent of persons age 25							
3	С	years+, 2010-2014	14.2%	13.4%	18.4%	14.0%	12.2%	13.3%	13.6%

## TAB 4 Maternal and Infant Health Profile

Tracking maternal and infant care patterns are vital in understanding the foundation of family health.

Tab		Health Indicator	NE MO Reg (6)	Trend	State of MO	MO Rural Norm (26)	Source
4	а	Care Began First Trimester, 2013	123		53,335	196	Missouri Department of Health and Senior Services
4		Preterm Births (less than 37 Weeks Gestation), 2008-2012	98		47,443		Missouri Department of Health and Senior Services
4	С	Low Birth Weight, 2008-2012	68		31,138		Missouri Department of Health and Senior Services
4	d	Infants Participating in WIC, 2012	102		43,767		Missouri Department of Health and Senior Services
4	е	Teen Pregnancy Rate Under Age 18, 2009-2013	18		11,913		Missouri Department of Health and Senior Services
4	f	Out-of-Wedlock Births, 2009-2013	320		154,226		Missouri Department of Health and Senior Services
4	g	Mother Smoked During Pregnancy, 2013	38		13,155		Missouri Department of Health and Senior Services

Tab		Health Indicator	NE MO Reg (6)	Lewis	Marion	Monroe	Pike	Ralls	Shelby
4	а	Birth Care Began First Trimester, 2013	123	88	302	68	139	86	52
		Preterm Births (less than 37 Weeks Gestation), 2008-							
4	b	2012	98	61	224	59	129	60	57
4	С	Low Birth Weight, 2008-2012	68	30	149	49	101	43	34
4	d	Infants Participating in WIC, 2012	102	79	244	63	145	34	47
4	е	Teen Pregnancy Rate Under Age 18, 2009-2013	18	17	43	6	29	9	3
4	f	Out-of-Wedlock Births, 2009-2013	320	209	826	165	453	163	103
4	a	Mother Smoked During Pregnancy, 2013	38	24	104	22	46	19	14

TAB 4 Maternal and Infant Health Profile

Tab		Missouri Department of Health and Senior Services, Vital Statistics	NE MO Reg (6) Totals	Trend	State of MO
4	а	Total Live Births, 2010	977		76,718
4	b	Total Live Births, 2011	990		76,069
4	С	Total Live Births, 2012	934		75,400
4	d	Total Live Births, 2013	959		75,244
4	е	Total Live Births, 2014	957		75,104

Tab		Missouri Department of Health and Senior Services, Vital Satistics	NE MO Reg (6) Totals	Lewis	Marion	Monroe	Pike	Ralls	Shelby
4	а	Total Live Births, 2010	977	116	372	97	221	101	70
4	b	Total Live Births, 2011	990	109	383	96	219	103	80
4	С	Total Live Births, 2012	934	108	350	85	236	86	69
4	d	Total Live Births, 2013	959	117	389	91	196	102	64
4	е	Total Live Births, 2014	957	114	351	87	228	98	79

## TAB 5 Hospitalization/Provider Profile

Understanding provider access and disease patterns are fundamental in healthcare delivery. Listed below are several vital county statistics.

Tab		Health Indicator	NE MO Reg (6)	Trend	State of MO	MO Rural Norm (26)	Source
5	а	Primary care physicians, 2016	3258:1		1,420:1	3,174:1	County Health Rankings
5	b	Preventable hospital stays, 2016	66		59	71	County Health Rankings
5	С	Patients Who Gave Their Hospital a Rating of 9 or 10 on a Scale from 0 (Lowest) to 10 (Highest)	76.0%		71.0%	70.3%	CMS Hospital Compare, 7/1/14-6/30/15
5		Patients Who Reported Yes, They Would Definitely Recommend the Hospital	72.0%		70.0%	66.2%	CMS Hospital Compare, 7/1/14-6/30/15
		Average Time Patients Spent in the Emergency Department Before They Were Seen by a Healthcare					CMS Hospital Compare,
5	е	Professional	20		20	16	7/1/14-6/30/15

Tab		Health Indicator	NE MO Reg (6)	Lewis	Marion	Monroe	Pike	Ralls	Shelby
5	а	Primary care physicians, 2016	3258:1	3,380	1,160	2,920	3,730	5,100	NA
5	b	Preventable hospital stays, 2016	66	58	65	57	86	68	63
5		Patients Who Gave Their Hospital a Rating of 9 or 10 on a Scale from 0 (Lowest) to 10 (Highest)	76.0%	NA	76.0%	NA	NA	NA	NA
5		Patients Who Reported Yes, They Would Definitely Recommend the Hospital	72.0%	NA	72.0%	NA	NA	NA	NA
5		Average Time Patients Spent in the Emergency Department Before They Were Seen by a Healthcare Professional	20	NA NA	20	NA NA	NA	NA NA	NA NA

## TAB 5 Hospitalization/Provider Profile

Listed below is Patient Origin by Region – Inpatient and Market Penetration by Service Type – Outpatient data collected by the Missouri Hospital Association (MHA) through the Hospital Industry Data Institute (HIDI).

$\overline{}$									
#	HRHS MHA (IP FFY 2015)	Totals PSA	Mix %	Marion	Ralls	Pike	Lewis	Monroe	Shelby
1	Total Discharges FFY15	4,035	100%	2,378	408	463	215	326	245
2	Total IP Discharges, Age 0-17	69	1.7%	51	7	7	1	1	2
3	Total IP Discharges, Age 18-44	223	5.5%	144	20	28	6	15	10
4	Total IP Discharges, Age 45-64	824	20.4%	512	76	82	32	80	42
5	Total IP Discharges, Age 65-74	664	16.5%	352	101	81	41	43	46
6	Total IP Discharges, Age 75+	1,130	28.0%	677	105	109	62	102	75
7	Obstetric	570		326	49	80	36	43	36
8	Surgical %	22.8%		18.8%	24.5%	26.3%	27.4%	18.7%	20.8%
#	HRHS MHA (IP FFY 2014)	Totals PSA	Mix %	Marion	Ralls	Pike	Lewis	Monroe	Shelby
1	Total Discharges FFY14	4,204	100%	2,539	410	489	269	263	234
2	Total IP Discharges, Age 0-17	66	1.6%	46	6	9	2	0	3
3	Total IP Discharges, Age 18-44	293	7.0%	180	43	31	13	16	10
4	Total IP Discharges, Age 45-64	910	21.6%	581	99	80	39	51	60
5	Total IP Discharges, Age 65-74	675	16.1%	397	86	61	54	44	33
6	Total IP Discharges, Age 75+	1,142	27.2%	694	85	118	83	83	79
7	Obstetric	559		324	44	95	39	32	25
8	Surgical %	25.5%		19.9%	23.4%	29.0%	30.9%	21.3%	28.6%
#	HRHS MHA (IP FFY 2013)	Totals PSA	Mix %	Marion	Ralls	Pike	Lewis	Monroe	Shelby
1	Total Discharges FFY13	4,280	100%	2,589	505	485	252	249	200
2	Total IP Discharges, Age 0-17	80	1.9%	51	7	11	6	2	3
3	Total IP Discharges, Age 18-44	320	7.5%	194	46	29	11	20	20
4	Total IP Discharges, Age 45-64	896	20.9%	578	107	80	46	51	34
6	Total IP Discharges, Age 65-74	714	16.7%	395	94	93	51	41	40
6	Total IP Discharges, Age 75+	1,106	25.8%	688	106	112	69	68	63
7	Obstetric	596		345	78	82	36	34	21
8	Surgical %	28.8%		23.2%	23.8%	32.8%	34.5%	26.5%	32.0%

	HRHS MHA PO (FFY 15)	Totals							
#	` ,		Mix %	N#!	D-II-	Dile			Obeller
	TOT223E	PSA		Marion	Ralls	Pike		Monroe	
1	Total OP Visits	45,485	100.0%	27,561	4,738	3,378	2,532	3,732	3,544
2	Emergency Department	15,663	34.4%	10,882	1,729	917	587	930	618
3	Surgery	2,538	5.6%	1,314	340	322	234	183	145
4	Observation	663	1.5%	386	91	83	23	41	39
5	Clinical Services	9,045	19.9%	5,121	1,103	835	567	869	550
	HRHS MHA PO (FFY 14)	Totals							
#	TOT223E	PSA	Mix %	Marion	Ralls	Pike	Lewis	Monroe	Shelby
1	Total OP Visits	45.028	100.0%		4,467	2,737	2,751	3,584	3,739
2	Emergency Department	14,512	32.2%	10,260	1,512	837	523	852	528
3	Surgery	2,794	6.2%	1,540	352	313	244	166	179
4	Observation	1,020	2.3%	627	104	107	53	73	56
5	Clinical Services	8,971	19.9%	5,145	1,070	803	673	783	497
#	HRHS MHA PO (FFY 13)	Totals	Mix %						
#	TOT223E	PSA	IVIIX 70	Marion	Ralls	Pike	Lewis	Monroe	Shelby
1	Total OP Visits	47,719	100.0%	29,493	4,821	2,971	2,907	3,786	3,741
2	Emergency Department	14,485	30.4%	10,301	1,541	814	551	803	475
3	Surgery	2,781	5.8%	1,480	366	330	270	188	147
4	Observation	563	1.2%	347	70	53	27	40	26
5	Clinical Services	10,432	21.9%	5,785	1,279	1,031	754	986	597

## TAB 6 Social & Rehab Services Profile

Behavioral healthcare provides another important indicator of community health status.

Tab		Health Indicator	NE MO Reg (6)	Trend	State of MO	MO Rural Norm (26)	Source
6	а	Depression: Medicare Population, 2012	15.5%		19.7%		Centers for Medicare and Medicaid Services
6	b	Alcohol-impaired driving deaths, 2016	27.0%		33.0%	30.5%	County Health Rankings
6	С	Poor mental health days, 2016	3.8		3.7	3.8	County Health Rankings

Tab	Health Indicator	NE MO Reg (6)	Lewis	Marion	Monroe	Pike	Ralls	Shelby
6	a Depression: Medicare Population, 2012	15.5%	12.7%	20.5%	15.4%	15.7%	13.6%	14.9%
6	b Alcohol-impaired driving deaths, 2016	27.0%	33.0%	18.0%	42.0%	21.0%	23.0%	25.0%
6	c Poor mental health days, 2016	3.8	3.8	3.9	3.8	3.8	3.5	3.9

#### TAB 7a Health Risk Profiles

Knowing community health risk factors and disease patterns can aid in the understanding of next steps to improve health. Being overweight / obese; smoking, drinking in excess, not exercising, etc. can lead to poor health.

Tab		Health Indicator	NE MO Reg (6)	Trend	State of MO	MO Rural Norm (26)	Source
		Adult about the COAC					
7a	а	Adult obesity**, 2016	33.7%		31.0%	33.2%	County Health Rankings
7a	b	Adult smoking, 2016	20.8%		21.0%	20.5%	County Health Rankings
7a	С	Excessive drinking, 2016	15.3%		16.0%	15.3%	County Health Rankings
7a	d	Physical inactivity**, 2016	30.3%		26.0%	30.5%	County Health Rankings
7a	е	Poor physical health days, 2016	4.1		4.1	4.1	County Health Rankings
7a		Sexually transmitted infections**, 2016	270.8		453.8	260.9	County Health Rankings

Tab		Health Indicator	NE MO Reg (6)	Lewis	Marion	Monroe	Pike	Ralls	Shelby
7a	а	Adult obesity**, 2016	33.7%	36.0%	36.0%	31.0%	31.0%	35.0%	33.0%
7a	b	Adult smoking, 2016	20.8%	21.0%	22.0%	20.0%	22.0%	19.0%	21.0%
7a	С	Excessive drinking, 2016	15.3%	16.0%	15.0%	15.0%	16.0%	16.0%	14.0%
7a	d	Physical inactivity**, 2016	30.3%	35.0%	30.0%	30.0%	30.0%	29.0%	28.0%
7a		Poor physical health days, 2016	4.1	4.1	4.3	4.1	4.2	3.6	4.2
7a		Sexually transmitted infections**, 2016	270.8	265.4	417.5	264.3	328.6	253.0	96.2

## TAB 7b Health Risk Profiles

Tab		Health Indicator	NE MO Reg (6)	Trend	State of MO	MO Rural Norm (26)	Source
7b	а	Hypertension: Medicare Population, 2012	51.2%		54.8%	53.7%	Centers for Medicare and Medicaid Services
7b	b	Hyperlipidemia: Medicare Population, 2012	40.0%		42.3%	39.9%	Centers for Medicare and Medicaid Services
7b	С	Heart Failure: Medicare Population, 2012	15.1%		13.7%	14.1%	Centers for Medicare and Medicaid Services
7b	d	Chronic Kidney Disease: Medicare Population, 2012	15.3%		16.4%	13.9%	Centers for Medicare and Medicaid Services
7b	е	COPD: Medicare Population, 2012	12.4%		13.2%	13.9%	Centers for Medicare and Medicaid Services
7b	f	Atrial Fibrillation: Medicare Population, 2012	8.5%		8.1%	8.7%	Centers for Medicare and Medicaid Services
7b	g	Cancer: Medicare Population, 2012	7.5%		7.8%	7.4%	Centers for Medicare and Medicaid Services
7b	h	Osteoporosis: Medicare Population, 2012	5.1%		5.9%	4.9%	Centers for Medicare and Medicaid Services
7b	i	Asthma: Medicare Population, 2012	3.3%		4.8%	3.8%	Centers for Medicare and Medicaid Services
7b	j	Stroke: Medicare Population, 2012	3.1%		3.6%	3.3%	Centers for Medicare and Medicaid Services

Tab		Health Indicator	NE MO Reg (6)	Lewis	Marion	Monroe	Pike	Ralls	Shelby
Tab		House maroator	1109 (0)	201110	marion	momoc	1 110	runo	Chicky
7b	а	Hypertension: Medicare Population, 2012	51.2%	52.9%	52.5%	51.7%	50.8%	47.0%	52.3%
7b	b	Hyperlipidemia: Medicare Population, 2012	40.0%	41.6%	40.0%	44.8%	33.7%	40.8%	38.9%
7b	С	Heart Failure: Medicare Population, 2012	15.1%	14.7%	16.3%	14.1%	17.1%	13.1%	15.5%
7b	d	Chronic Kidney Disease: Medicare Population, 2012	15.3%	17.2%	19.2%	13.0%	16.2%	12.5%	13.7%
7b	е	COPD: Medicare Population, 2012	12.4%	12.9%	14.6%	12.9%	13.5%	8.1%	12.4%
7b	f	Atrial Fibrillation: Medicare Population, 2012	8.5%	9.0%	8.7%	8.3%	8.9%	7.8%	8.2%
		O M I' D L. I'							
7b	g	Cancer: Medicare Population, 2012	7.5%	7.4%	6.9%	7.2%	7.9%	8.1%	7.7%
l	١.	Octoonovasia, Madisava Danulation, 2012							
7b	n	Osteoporosis: Medicare Population, 2012	5.1%	5.6%	5.7%	5.5%	3.5%	5.2%	5.1%
7b		Asthma: Medicare Population, 2012	2 20/	2.9%	4.0%	3 59/	3.1%	2.00/	3.7%
710	<u> </u>	Asumia. Medicale ropulation, 2012	3.3%	2.9%	4.0%	3.5%	3.1%	2.8%	3.7%
7b	j	Stroke: Medicare Population, 2012	3.1%	2.6%	3.1%	3.1%	2.8%	2.8%	4.0%

#### **TAB 8 Uninsured Profiles**

Based on state estimations, the number of insured is documented below. Also, the amount of charity care (last three years of free care) from area providers is trended below.

Tab		Health Indicator	NE MO Reg (6)	Trend	State of MO	MO Rural Norm (26)	Source
8	а	Uninsured, 2016	17.0%		15.0%	17.3%	County Health Rankings

Tab	Health Indicator	NE MO Reg (6)	Lewis	Marion	Monroe	Pike	Ralls	Shelby
8 a	Uninsured, 2016	17.0%	17.0%	14.0%	20.0%	17.0%	15.0%	19.0%

	Source: Hospital Internal Records										
	Hannibal Regional Healthcare System	YR 2013	YR 2014	YR 2015	Trend						
•	Bad Debt	\$7,504,487	\$8,305,156	\$6,148,263							
2	Charity Care	\$7,053,835	\$9,491,248	\$8,470,309							

## TAB 9 Mortality Profile

The leading causes of county deaths are listed below. Areas of higher than expected are so noted.

Tab		Health Indicator	NE MO Reg (6)	Trend	State of MO	MO Rural Norm (26)	Source
9	а	Life Expectancy for Males, 2004-2012	75.4		74.6		Missouri Department of Health and Senior Services
9	b	Life Expectancy for Females, 2004-2012	79.8		79.7		Missouri Department of Health and Senior Services
9	С	Heart Disease Mortality, 2014	44.3		14,210		Missouri Department of Health and Senior Services
9	d	Chronic Lower Respiratory Disease Mortality, 2014	10		3,739		Missouri Department of Health and Senior Services
9		Suicides, 2014	2		1,004		Missouri Department of Health and Senior Services

Tab		Health Indicator	NE MO Reg (6)	Lewis	Marion	Monroe	Pike	Ralls	Shelby
9	а	Life Expectancy for Males, 2004-2012	75.4	75.7	74.5	75.1	75.0	76.5	75.5
9	b	Life Expectancy for Females, 2004-2012	79.8	79.7	78.6	81.5	78.3	81.5	79.1
9	С	Heart Disease Mortality, 2014	44	34	100	33	52	22	25
9	d	Chronic Lower Respiratory Disease Mortality, 2014	10	5	22	3	24	6	2
9	е	Suicides, 2014	2	4	4	1	0	3	1

## TAB 9 Mortality Profile

#	Causes of Death by County of Residence, Missouri Department of Health and Senior Services, 2014	NE MO Reg (6) Totals	%	Trend	State of MO	%
	All Causes	927	100.0%		58,141	100.0%
1	Heart Disease	266	28.7%	4.3%	14,210	24.4%
2	Cancer	212	22.9%	0.5%	13,009	22.4%
3	Other Diseases (Residual)	87	9.4%	-2.6%	6,983	12.0%
4	Chronic Lower Respiratory Diseases	62	6.7%	0.3%	3,739	6.4%
5	Cerebrovascular Disease (Stroke)	54	5.8%	0.6%	3,010	5.2%
6	Alzheimer's Disease	30	3.2%	-0.3%	2,047	3.5%
7	All Other Accidents and Adverse Effects	29	3.1%	-1.0%	2,377	4.1%
8	Kidney Disease (Nephritis/Nephrotic Syndrome/Nephrosis)	24	2.6%	0.1%	1,446	2.5%
9	Pneumonia and influenza	24	2.6%	0.3%	1,317	2.3%
10	Diabetes	21	2.3%	-0.2%	1,413	2.4%
11	Other digestive diseases	19	2.0%	-0.2%	1,319	2.3%
12	Motor Vehicle Accidents	14	1.5%	0.2%	779	1.3%

#	Causes of Death by County of Residence, Missouri Department of Health and Senior Services, 2014	NE MO Reg (6) Totals	%	Lewis	%	Marion	%	Monroe	%	Pike	%	Ralls	%	Shelby	%
	All Causes	927	100.0%	101	100.0%	338	100.0%	97	100.0%	211	100.0%	95	100.0%	85	100.0%
1	Heart Disease	266	28.7%	34	33.7%	100	29.6%	33	34.0%	52	24.6%	22	23.2%	25	29.4%
2	Cancer	212	22.9%	25	24.8%	67	19.8%	22	22.7%	52	24.6%	29	30.5%	17	20.0%
3	Other Diseases (Residual)	87	9.4%	9	8.9%	37	10.9%	9	9.3%	18	8.5%	5	5.3%	9	10.6%
4	Chronic Lower Respiratory Diseases	62	6.7%	5	5.0%	22	6.5%	3	3.1%	24	11.4%	6	6.3%	2	2.4%
5	Cerebrovascular Disease (Stroke)	54	5.8%	5	5.0%	18	5.3%	3	3.1%	14	6.6%	7	7.4%	7	8.2%
6	Alzheimer's Disease	30	3.2%	0	0.0%	18	5.3%	1	1.0%	3	1.4%	7	7.4%	1	1.2%
7	All Other Accidents and Adverse Effects	29	3.1%	5	5.0%	14	4.1%	3	3.1%	3	1.4%	0	0.0%	4	4.7%
8	Kidney Disease (Nephritis/Nephrotic Syndrome/Nephrosis)	24	2.6%	0	0.0%	10	3.0%	1	1.0%	7	3.3%	2	2.1%	4	4.7%
9	Pneumonia and influenza	24	2.6%	3	3.0%	9	2.7%	5	5.2%	4	1.9%	0	0.0%	3	3.5%
10	Diabetes	21	2.3%	3	3.0%	8	2.4%	4	4.1%	5	2.4%	0	0.0%	1	1.2%
11	Other digestive diseases	19	2.0%	2	2.0%	4	1.2%	0	0.0%	8	3.8%	1	1.1%	4	4.7%
12	Motor Vehicle Accidents	14	1.5%	1	1.0%	5	1.5%	4	4.1%	2	0.9%	2	2.1%	0	0.0%

## TAB 10 Preventive Health Profile

The following table reflects future health of the counties. This information also is an indicator of community awareness of preventative measures.

Tab		Health Indicator	NE MO Reg (6)	Trend	State of MO	MO Rural Norm (26)	Source
10	а	Access to exercise opportunities, 2016	43.5%		76.0%	45.1%	County Health Rankings
		2-Year-Old Coverage of Individual Vaccines and					
10	b	Selected Vaccination Series, 2012	NA		NA	NA	NA
10	С	Diabetic monitoring, 2016	84.3%		86.0%	84.3%	County Health Rankings
10	d	Mammography screening, 2016	57.7%		62.0%	56.4%	County Health Rankings
10	е	Percent Annual Check-Up Visit with PCP	NA		NA	NA	TBD
10	f	Percent Annual Check-Up Visit with Dentist	NA		NA	NA	TBD
10	g	Percent Annual Check-Up Visit with Eye Doctor	NA		NA	NA	TBD

Tab		Health Indicator	NE MO Reg (6)	Lewis	Marion	Monroe	Pike	Ralls	Shelby
10	•	Access to exercise opportunities, 2016	43.5%	41.0%	74.0%	45.0%	43.0%	21.0%	37.0%
10		2-Year-Old Coverage of Individual Vaccines and	43.5 /0	41.0 /6	74.070	45.0 /6	43.0 /6	21.076	37.0%
10	b	Selected Vaccination Series, 2012	NA	NA	NA	NA	NA	NA	NA
10	C	Diabetic monitoring, 2016	84.3%	84.0%	85.0%	89.0%	80.0%	87.0%	81.0%
10	d	Mammography screening, 2016	57.7%	55.0%	64.0%	62.0%	57.0%	50.0%	58.0%
10	е	Percent Annual Check-Up Visit with PCP	NA	NA	NA	NA	NA	NA	NA
10	f	Percent Annual Check-Up Visit with Dentist	NA	NA	NA	NA	NA	NA	NA
10	a	Percent Annual Check-Up Visit with Eye Doctor	NA.	NA.	NA.	NA	NA	NA	NA

## **Community Feedback Research**

For a CHNA, it's also important to gather community perspective from key stakeholders on their views of progress to address the baseline CHNA needs documented three years ago. Below are findings of this online community primary research:

## **Question 1—Overall Quality of Healthcare Delivery**

Hannibal Regional Healthcare System (Primary Service Area) - Hannibal, MO N=181									
1. Three years ago, HRHS completed a Community Health Needs Assessment. This assessment identified a number of health needs for our community. Today, we are updating this assessment and would like to know how you rate the "Overall Quality" of healthcare delivery in our community?									
Answer Options Very Good Good Fair Poor Very Poor V									
Hannibal Regional Healthcare System PSA N=181	33	91	50	6	1	181			
Top 2 Boxes (Very Good / Good)	68.5	5%							
ption C Stakeholders Round #2 873 1,887 733 94 18 3,605									
op 2 Boxes (Very Good / Good) 76.6%									

## **Question 2—Overall Quality of Cancer Care Delivery**

Hannibal Regional Healthcare System (Primary Service Area) - Hannibal, MO N=181							
2. How would you rate the "Overall Quality" of cancer care delivery in our community??							
Answer Options	Very Good	Good	Fair	Poor	Very Poor	Valid N	
Hannibal Regional Healthcare System PSA N=181 57 76 32 6 1							
Top 2 Boxes (Very Good / Good)	•						

## Question 7—Requested Discussion Items for Town Hall Agenda

Hannibal Regional Healthcare System (Primary	y Service Area) -	Hannibal, MC	N=181
7. Are there any other health needs from the list below that we need to discuss at our upcoming CHNA Town Hall meeting?	Option C Stakeholders Round #2 Bottom 2 Boxes	HRHS PSA N=181	TREND
Abuse / Violence	4.7%	3.7%	
Alcohol	4.9%	3.5%	
Cancer	4.9%	2.3%	
Diabetes	5.0%	4.8%	
Drugs / Substance Abuse	7.9%	9.5%	
Family Planning	2.8%	1.8%	
Heart Disease	3.8%	3.5%	
Lead Exposure	0.7%	0.6%	
Mental Illness	9.1%	12.0%	
Nutrition	5.0%	4.2%	
Obesity	7.9%	9.2%	
Ozone	0.6%	0.3%	
Physical Exercise	5.8%	4.8%	
Poverty	5.3%	7.2%	
Respiratory Disease	2.2%	0.7%	
Sexual Transmitted Diseases	2.3%	1.1%	
Suicide	5.2%	10.5%	
Teen Pregnancy	3.5%	1.8%	
Tobacco Use	3.9%	2.8%	
Vaccinations	3.9%	2.1%	
Water Quality	3.3%	6.2%	
Wellness Education	5.9%	5.4%	
Some Other Need (specify below)	1.4%	1.7%	
TOTAL	100.0%	100.0%	

## **Questions 8-9—Rating of Healthcare Services**

Hannibal Regional Healthcare System (Prima	ry Service Area) -	Hannibal, M	O N=181
8. How would you rate each of the following services?	Option C Stakeholders Round #2 Bottom 2 Boxes	HRHS PSA N=181	TREND
Ambulance Services	3.6%	3.0%	
Child Care	13.4%	5.7%	
Chiropractors	4.7%	3.7%	
Dentists	11.7%	5.9%	
Emergency Room	7.7%	12.9%	
Eye Doctor / Optometrist	7.0%	4.5%	
Family Planning Services	15.6%	6.0%	
Home Health	9.5%	3.2%	
Hospice	6.2%	6.8%	
Inpatient Services	3.5%	5.3%	
Mental Health Services	34.3%	53.7%	
Nursing Home	11.7%	14.2%	
Outpatient Services	2.7%	0.8%	
Pharmacy	2.3%	0.8%	
Primary Care	4.2%	2.2%	
Public Health Department	4.4%	7.2%	
School Nurse	6.5%	5.2%	
Urgent Care	0.0%	3.2%	
Visiting Specialists	8.1%	7.1%	

## Question 10—Healthcare Services Outside of PSA

Hannibal Regional Healthcare System (Primary S	Hannibal Regional Healthcare System (Primary Service Area) - Hannibal, MO N=181							
10. Over the past two years, did you or someone you know receive healthcare services outside of our community?	Option C Stakeholders Round #2 Bottom 2 Boxes	HRHS PSA N=181	TREND					
Yes	78.8%	77.7%						
No	14.0%	18.0%						
Don't know	7.2%	4.3%						
TOTALS	100.0%	100.0%						

# IV. Inventory of Community Health Resources

[VVV Consultants LLC]

	Inventory of Health Services - Northeast Missour					
Cat	Healthcare Services Offered in Marion, Lewis, Monroe, Pike, Ralls and Shelby, MO Counties - Yes / No	Hospitals	Health Depts.	Others		
Clinic	Primary Care	Yes	·	Yes		
Hosp	Alzheimer Center			Yes		
	Ambulatory Surgery Centers	Yes		Yes		
	Arthritis Treatment Center	Yes				
	Bariatric / Weight Control Services	Yes		Yes		
	Birthing / LDR / LDRP Room	Yes				
Hosp	Breast Cancer / Screening	Yes	Yes	Yes		
Hosp	Burn Care					
	Cardiac Rehabilitation	Yes				
	Cardiac Surgery	Yes				
	Cardiology Services	Yes				
	Case Management	Yes	Yes	Yes		
	Chaplaincy / Pastoral Care Services	Yes		Yes		
	Chemotherapy	Yes		Yes		
	Colonoscopy	Yes		Yes		
	Crisis Prevention	\ \ \ \ \ \ \ \ \ \ \ \ \ \ \ \ \ \ \		Yes		
	CT Scanner	Yes		Yes		
	Diagnostic Radioisotope Facility	Yes				
	Diagnostic / Invasive Catheterization	Yes				
	Electron Beam Computed Tomography (EBCT)	Yes	V	V		
	Insurance Enrollment Assistance Services	Yes	Yes	Yes		
	Extracorporeal Shock Wave Lithotripter (ESWL)	Yes				
	Fertility Clinic	Yes		Vaa		
	Full Field Digital Mammography (FFDM) Genetic Testing / Counseling	Yes		Yes		
	Geriatric Services	Vaa	Vaa	Vaa		
	Heart	Yes Yes	Yes	Yes Yes		
	Hemodialysis	Yes		Yes		
	HIV / AIDS Services	162	Yes	Yes		
	Image-Guided Radiation Therapy (IGRT)	Yes	163	162		
	Inpatient Acute Care - Hospital Services	Yes				
	Intensity-Modulated Radiation Therapy (IMRT) 161	Yes				
	Intensity-Modulated Radiation Therapy (MIRT) 101	Yes				
	Internediate Care Unit	Yes				
	Interventional Cardiac Catheterization	Yes				
	Isolation room	Yes	Yes			
	Kidney	Yes	100	Yes		
Hosp		Yes		Yes		
	Lung	Yes		Yes		
	Magnetic Resonance Imaging (MRI)	Yes		Yes		
	Mammograms	Yes		Yes		
	Mobile Health Services	Yes	Yes	Yes		
	Multislice Spiral Computed Tomography (<64 slice CT)	Yes				
	Multislice Spiral Computed Tomography (64+ slice CT)	Yes				
	Neonatal			Yes		
	Neurological Services	Yes		Yes		
	Obstetrics / Prenatal	Yes	Yes	Yes		
Hosp	Occupational Health Services	Yes				
	Oncology Services	Yes				
Hosp	Orthopedic Services	Yes		Yes		
	Outpatient Surgery	Yes	·	Yes		
	Pain Management	Yes		Yes		
Hosp	Palliative Care Program	Yes	· · · · · · · · · · · · · · · · · · ·			
	Pediatric	Yes	·	Yes		
Hosn	Physical Rehabilitation	Yes				

Healthcare Services Offered in Marion, Lewis, Monroe, Pike, Ralls and Shelby, MO Counties - Yes / No	Inventory of Health Services - Northeast Missouri Region					
Hosp   Positron Emission Tomography / CT (PET/CT)	Cat		Hospitals		Others	
Hosp   Psychiatric Services   Yes   Yes   Yes   Hosp   Radiology, Diagnostic   Yes   Yes   Yes   Hosp   Radiology, Therapeutic   Yes   Yes   Hosp   Reproductive Health   Yes   Yes   Yes   Hosp   Reproductive Health   Yes   Yes   Yes   Hosp   Robotic Surgery   Yes   Yes   Yes   Hosp   Shaped Beam Radiation System 161   Yes   Ye	Hosp	Positron Emission Tomography (PET)	Yes			
Hosp	Hosp	Positron Emission Tomography / CT (PET/CT)	Yes		Yes	
Hosp   Reproductive Health	Hosp	Psychiatric Services			Yes	
Hosp   Reproductive Health   Yes   Yes   Nosp   Robotic Surgery   Yes   Nosp   Robotic Surgery   Yes   Nosp   Robotic Surgery   Yes   Nosp   Single Photon Emission Computerized Tomography (SPECT)   Yes   Yes	Hosp	Radiology, Diagnostic	Yes		Yes	
Hosp   Shaped Beam Radiation System 161	Hosp	Radiology, Therapeutic	Yes			
Hosp   Shaped Beam Radiation System 161	Hosp	Reproductive Health	Yes	Yes		
Hosp   Single Photon Emission Computerized Tomography (SPECT)   Yes   Yes   Hosp   Sieep Center   Yes   Hosp   Sports Medicine   Yes   Y	Hosp	Robotic Surgery			Yes	
Hosp   Sical Work Services   Yes	Hosp	Shaped Beam Radiation System 161	Yes			
Hosp   Sical Work Services   Yes	Hosp	Single Photon Emission Computerized Tomography (SPECT)	Yes			
Hosp   Sports Medicine   Yes   Yes   Hosp   Stereotactic Radiosurgery   Yes   Hosp   Stereotactic Radiosurgery   Yes   Hosp   Transplant Services   Yes   Transplant Services   Yes   Yes   Hosp   Transplant Services   Yes   Yes			Yes		Yes	
Hosp   Stereotactic Radiosurgery   Yes   Hosp   Swing Bed Services   Yes   Hosp   Trauma Center   Yes   Yes   Hosp   Trauma Center   Yes   Yes   Yes   Hosp   Ultrasound   Yes   Yes   Yes   Yes   Hosp   Women's Health Services   Yes   Yes			Yes	Yes	Yes	
Hosp   Stereotactic Radiosurgery   Yes   Hosp   Swing Bed Services   Yes   Hosp   Trauma Center   Yes   Yes   Hosp   Trauma Center   Yes   Yes   Yes   Hosp   Ultrasound   Yes   Yes   Yes   Yes   Hosp   Women's Health Services   Yes   Yes	Hosp	Sports Medicine	Yes		Yes	
Hosp   Swing Bed Services   Yes   Hosp   Transplant Services   Yes   Yes   Yes   Hosp   Utrasound   Yes   Yes   Yes   Yes   Hosp   Women's Health Services   Yes   Yes			Yes			
Hosp   Trauma Center			Yes			
Hosp   Ultrasound   Yes   Yes   Yes   Yes   Hosp   Ultrasound   Yes   Yes   Yes   Yes   Yes   Hosp   Women's Health Services   Yes   Yes   Yes   Yes   Yes   Yes   Services   Yes   Yes						
Hosp   Ultrasound   Yes   Xes   Xe					Yes	
Hosp   Women's Health Services   Yes   Xes   X			Yes		Yes	
Hosp   Wound Care   Yes   Yes   Yes   Yes   SR   Adult Day Care Program   Yes   Yes   Yes   Yes   SR   Assisted Living   Yes   Yes			Yes	Yes	Yes	
SR         Assisted Living         Yes         Yes         Yes           SR         Home Health Services         Yes         Yes         Yes           SR         Hospice         Yes         Yes         Yes           SR         Long-Term Care         Yes         Yes         Yes           SR         Nursing Home Services         Yes         Yes         Yes           SR         Retirement Housing         Yes         Yes         Yes           SR         Skilled Nursing Care         Yes         Yes           ER         Emergency Services         Yes         Yes           ER         Urgent Care Center         Yes         Yes           ER         Ambulance Services         Yes         Yes           SERV Alcoholism-Drug Abuse         Yes         Yes           SERV Blood Donor Center         Yes         Yes           SERV Chiropractic Services         Yes         Yes           SERV Dental Services         Yes         Yes           SERV Dental Services         Yes         Yes           SERV Fitness Center         Yes         Yes           SERV Health Education Classes         Yes         Yes           SERV Health Informatio			Yes	Yes	Yes	
SR         Home Health Services         Yes         Yes         Yes           SR         Hospice         Yes         Yes         Yes           SR         Long-Term Care         Yes         Yes         Yes           SR         Nursing Home Services         Yes         Yes         Yes           SR         Retirement Housing         Yes         Yes         Yes           SR         Skilled Nursing Care         Yes         Yes         Yes           ER         Emergency Services         Yes         Yes         Yes           ER         Urgent Care Center         Yes         Yes         Yes           ER         Alcoholism-Drug Abuse         Yes         Yes         Yes           SERV Blood Donor Center         Yes         Yes         Yes           SERV Chiropractic Services         Yes         Yes         Yes           SERV Dental Services         Yes         Yes         Yes           SERV Dental Services         Yes         Yes         Yes           SERV Fitness Center         Yes         Yes         Yes           SERV Health Education Classes         Yes         Yes         Yes           SERV Health Information Center         Y	SR	Adult Day Care Program	Yes		Yes	
SR         Hospice         Yes         Yes         Yes           SR         Long-Term Care         Yes         Yes         Yes           SR         Nursing Home Services         Yes         Yes         Yes           SR         Retirement Housing         Yes         Yes         Yes           SR         Skilled Nursing Care         Yes         Yes         Yes           ER         Emergency Services         Yes         Yes         Yes           ER         Urgent Care Center         Yes         Yes         Yes           ER         Urgent Care Center         Yes         Yes         Yes           SERV Jacoholism-Drug Abuse         Yes			Yes		Yes	
SR         Hospice         Yes         Yes         Yes           SR         Long-Term Care         Yes         Yes         Yes           SR         Nursing Home Services         Yes         Yes         Yes           SR         Retirement Housing         Yes         Yes         Yes           SR         Skilled Nursing Care         Yes         Yes         Yes           ER         Emergency Services         Yes         Yes         Yes           ER         Urgent Care Center         Yes         Yes         Yes           ER         Urgent Care Center         Yes         Yes         Yes           SERV Jacoholism-Drug Abuse         Yes	SR	Home Health Services	Yes	Yes	Yes	
SR         Long-Term Care         Yes         Yes         Yes           SR         Nursing Home Services         Yes         Yes         Yes           SR         Retirement Housing         Yes         Yes         Yes           SR         Skilled Nursing Care         Yes         Yes         Yes           ER         Emergency Services         Yes         Yes         Yes           ER         Urgent Care Center         Yes         Yes         Yes           ER         Ambulance Services         Yes         Yes         Yes           SERV Alcoholism-Drug Abuse         Yes         Yes<				Yes	Yes	
SR         Nursing Home Services         Yes         Yes           SR         Retirement Housing         Yes         Yes           SR         Skilled Nursing Care         Yes         Yes           ER         Emergency Services         Yes         Yes           ER         Urgent Care Center         Yes         Yes           ER         Ambulance Services         Yes         Yes           SERV Alcoholism-Drug Abuse         Yes         Yes           SERV Blood Donor Center         Yes         Yes           SERV Chiropractic Services         Yes         Yes           SERV Complementary Medicine Services         Yes         Yes           SERV Dental Services         Yes         Yes           SERV Fitness Center         Yes         Yes           SERV Health Education Classes         Yes         Yes           SERV Health Fair (Annual)         Yes         Yes           SERV Health Information Center         Yes         Yes           SERV Health Screenings         Yes         Yes           SERV Meals on Wheels         Yes         Yes           SERV Patient Education Center         Yes         Yes           SERV Teen Outreach Services         Yes         <			Yes		Yes	
SR Retirement Housing SR Skilled Nursing Care  ER Emergency Services ER Urgent Care Center FR Ambulance Services  SERV Alcoholism-Drug Abuse SERV Blood Donor Center SERV Chiropractic Services SERV Complementary Medicine Services SERV Dental Services SERV Fitness Center SERV Health Education Classes SERV Health Fair (Annual) SERV Health Information Center SERV Health Screenings SERV Meals on Wheels SERV Nutrition Programs SERV SERV SUpport Groups SERV SERV SUpport Groups SERV SERV SUpport Groups SERV SERV Transportation to Health Facilities SERV Transportation to Health Facilities			Yes		Yes	
SR Skilled Nursing Care  ER Emergency Services  ER Urgent Care Center  Yes  ER Ambulance Services  SERV Alcoholism-Drug Abuse  SERV Blood Donor Center  Yes  SERV Chiropractic Services  SERV Complementary Medicine Services  Yes  SERV Dental Services  Yes  SERV Fitness Center  SERV Health Education Classes  Yes  SERV Health Fair (Annual)  Yes  Yes  Yes  Yes  Yes  Yes  Yes  Ye			Yes		Yes	
ER         Urgent Care Center         Yes         Yes           ER         Ambulance Services         Yes         Yes           SERV Alcoholism-Drug Abuse         Yes         Yes           SERV Blood Donor Center         Yes         Yes           SERV Chiropractic Services         Yes         Yes           SERV Complementary Medicine Services         Yes         Yes           SERV Dental Services         Yes         Yes           SERV Fitness Center         Yes         Yes           SERV Health Education Classes         Yes         Yes           SERV Health Fair (Annual)         Yes         Yes           SERV Health Information Center         Yes         Yes           SERV Health Screenings         Yes         Yes           SERV Meals on Wheels         Yes         Yes           SERV Nutrition Programs         Yes         Yes           SERV Patient Education Center         Yes         Yes           SERV Support Groups         Yes         Yes           SERV Teen Outreach Services         Yes         Yes           SERV Tobacco Treatment / Cessation Program         Yes         Yes           SERV Transportation to Health Facilities         Yes			Yes		Yes	
ER         Urgent Care Center         Yes         Yes           ER         Ambulance Services         Yes         Yes           SERV Alcoholism-Drug Abuse         Yes         Yes           SERV Blood Donor Center         Yes         Yes           SERV Chiropractic Services         Yes         Yes           SERV Complementary Medicine Services         Yes         Yes           SERV Dental Services         Yes         Yes           SERV Fitness Center         Yes         Yes           SERV Health Education Classes         Yes         Yes           SERV Health Fair (Annual)         Yes         Yes           SERV Health Information Center         Yes         Yes           SERV Health Screenings         Yes         Yes           SERV Meals on Wheels         Yes         Yes           SERV Nutrition Programs         Yes         Yes           SERV Patient Education Center         Yes         Yes           SERV Support Groups         Yes         Yes           SERV Teen Outreach Services         Yes         Yes           SERV Tobacco Treatment / Cessation Program         Yes         Yes           SERV Transportation to Health Facilities         Yes	ER	Emergency Services	Yes			
ER Ambulance Services  SERV Alcoholism-Drug Abuse SERV Blood Donor Center SERV Chiropractic Services SERV Complementary Medicine Services SERV Dental Services SERV Dental Services SERV Fitness Center SERV Health Education Classes SERV Health Fair (Annual) SERV Health Information Center SERV Health Screenings SERV Health Screenings SERV Meals on Wheels SERV Nutrition Programs SERV Patient Education Center SERV Patient Education Center SERV SERV Patient Education Center SERV Patient Education Center SERV SERV Patient Education Center SERV SERV Support Groups SERV Teen Outreach Services SERV Tobacco Treatment / Cessation Program SERV Transportation to Health Facilities  Yes SERV Yes SERV Transportation to Health Facilities	ER		Yes		Yes	
SERV         Blood Donor Center         Yes         Yes           SERV         Chiropractic Services         Yes           SERV         Complementary Medicine Services         Yes           SERV         Dental Services         Yes           SERV Fitness Center         Yes         Yes           SERV Health Education Classes         Yes         Yes           SERV Health Fair (Annual)         Yes         Yes           SERV Health Information Center         Yes         Yes           SERV Health Screenings         Yes         Yes           SERV Meals on Wheels         Yes         Yes           SERV Nutrition Programs         Yes         Yes           SERV Patient Education Center         Yes         Yes           SERV Support Groups         Yes         Yes           SERV Teen Outreach Services         Yes         Yes           SERV Tobacco Treatment / Cessation Program         Yes         Yes           SERV Transportation to Health Facilities         Yes         Yes		-			Yes	
SERV         Blood Donor Center         Yes         Yes           SERV         Chiropractic Services         Yes           SERV         Complementary Medicine Services         Yes           SERV         Dental Services         Yes           SERV Fitness Center         Yes         Yes           SERV Health Education Classes         Yes         Yes           SERV Health Fair (Annual)         Yes         Yes           SERV Health Information Center         Yes         Yes           SERV Health Screenings         Yes         Yes           SERV Meals on Wheels         Yes         Yes           SERV Nutrition Programs         Yes         Yes           SERV Patient Education Center         Yes         Yes           SERV Support Groups         Yes         Yes           SERV Teen Outreach Services         Yes         Yes           SERV Tobacco Treatment / Cessation Program         Yes         Yes           SERV Transportation to Health Facilities         Yes         Yes	SERV	Alcoholism-Drug Abuse		Yes	Yes	
SERV         Chiropractic Services         Yes           SERV         Complementary Medicine Services         Yes           SERV         Dental Services         Yes           SERV Fitness Center         Yes         Yes           SERV Health Education Classes         Yes         Yes           SERV Health Fair (Annual)         Yes         Yes           SERV Health Information Center         Yes         Yes           SERV Health Screenings         Yes         Yes           SERV Meals on Wheels         Yes         Yes           SERV Nutrition Programs         Yes         Yes           SERV Patient Education Center         Yes         Yes           SERV Support Groups         Yes         Yes           SERV Teen Outreach Services         Yes         Yes           SERV Tobacco Treatment / Cessation Program         Yes         Yes           SERV Transportation to Health Facilities         Yes         Yes			Yes			
SERV         Complementary Medicine Services         Yes           SERV         Dental Services         Yes           SERV Fitness Center         Yes         Yes           SERV Health Education Classes         Yes         Yes           SERV Health Fair (Annual)         Yes         Yes           SERV Health Information Center         Yes         Yes           SERV Health Screenings         Yes         Yes           SERV Meals on Wheels         Yes         Yes           SERV Nutrition Programs         Yes         Yes           SERV Patient Education Center         Yes         Yes           SERV Support Groups         Yes         Yes           SERV Teen Outreach Services         Yes         Yes           SERV Tobacco Treatment / Cessation Program         Yes         Yes           SERV Transportation to Health Facilities         Yes         Yes						
SERV         Dental Services         Yes           SERV Fitness Center         Yes         Yes           SERV Health Education Classes         Yes         Yes           SERV Health Fair (Annual)         Yes         Yes           SERV Health Information Center         Yes         Yes           SERV Health Screenings         Yes         Yes           SERV Meals on Wheels         Yes         Yes           SERV Nutrition Programs         Yes         Yes           SERV Patient Education Center         Yes         Yes           SERV Support Groups         Yes         Yes           SERV Teen Outreach Services         Yes         Yes           SERV Tobacco Treatment / Cessation Program         Yes         Yes           SERV Transportation to Health Facilities         Yes         Yes			Yes			
SERV         Fitness Center         Yes         Yes         Yes           SERV         Health Education Classes         Yes					Yes	
SERV         Health Education Classes         Yes         Yes         Yes           SERV         Health Fair (Annual)         Yes         Yes         Yes           SERV         Health Information Center         Yes         Yes         Yes           SERV Health Screenings         Yes         Yes         Yes           SERV Meals on Wheels         Yes         Yes         Yes           SERV Nutrition Programs         Yes         Yes         Yes           SERV Patient Education Center         Yes         Yes         Yes           SERV Support Groups         Yes         Yes         Yes           SERV Teen Outreach Services         Yes         Yes           SERV Tobacco Treatment / Cessation Program         Yes         Yes           SERV Transportation to Health Facilities         Yes						
SERV         Health Fair (Annual)         Yes         Yes         Yes           SERV         Health Information Center         Yes         Yes         Yes           SERV         Health Screenings         Yes         Yes         Yes           SERV         Meals on Wheels         Yes         Yes         Yes           SERV         Nutrition Programs         Yes         Yes         Yes           SERV         Patient Education Center         Yes         Yes         Yes           SERV         Support Groups         Yes         Yes         Yes           SERV         Teen Outreach Services         Yes         Yes           SERV         Tobacco Treatment / Cessation Program         Yes         Yes           SERV         Transportation to Health Facilities         Yes			Yes	Yes		
SERV         Health Information Center         Yes         Yes         Yes           SERV         Health Screenings         Yes         Yes         Yes           SERV         Meals on Wheels         Yes         Yes         Yes           SERV Nutrition Programs         Yes         Yes         Yes         Yes           SERV Patient Education Center         Yes         Yes         Yes         Yes         Yes           SERV Support Groups         Yes         Yes         Yes         Yes         Yes         Yes           SERV Tobacco Treatment / Cessation Program         Yes         Yes         Yes         Yes           SERV Transportation to Health Facilities         Yes         Yes         Yes         Yes						
SERV Health Screenings         Yes         Yes           SERV Meals on Wheels         Yes         Yes           SERV Nutrition Programs         Yes         Yes         Yes           SERV Patient Education Center         Yes         Yes         Yes           SERV Support Groups         Yes         Yes         Yes           SERV Teen Outreach Services         Yes         Yes           SERV Tobacco Treatment / Cessation Program         Yes         Yes           SERV Transportation to Health Facilities         Yes			+ +			
SERV         Meals on Wheels         Yes           SERV Nutrition Programs         Yes         Yes           SERV Patient Education Center         Yes         Yes           SERV Support Groups         Yes         Yes           SERV Teen Outreach Services         Yes         Yes           SERV Tobacco Treatment / Cessation Program         Yes         Yes           SERV Transportation to Health Facilities         Yes			1			
SERV         Nutrition Programs         Yes         Yes         Yes           SERV         Patient Education Center         Yes         Yes         Yes           SERV         Support Groups         Yes         Yes         Yes           SERV         Teen Outreach Services         Yes         Yes           SERV         Tobacco Treatment / Cessation Program         Yes         Yes           SERV         Transportation to Health Facilities         Yes						
SERV         Patient Education Center         Yes         Yes         Yes           SERV         Support Groups         Yes         Yes         Yes           SERV         Teen Outreach Services         Yes         Yes           SERV         Tobacco Treatment / Cessation Program         Yes         Yes           SERV         Transportation to Health Facilities         Yes			Yes	Yes		
SERV         Support Groups         Yes         Yes         Yes           SERV         Teen Outreach Services         Yes         Yes           SERV         Tobacco Treatment / Cessation Program         Yes         Yes           SERV         Transportation to Health Facilities         Yes			1			
SERV     Teen Outreach Services     Yes     Yes       SERV     Tobacco Treatment / Cessation Program     Yes     Yes       SERV     Transportation to Health Facilities     Yes						
SERV       Tobacco Treatment / Cessation Program       Yes       Yes         SERV       Transportation to Health Facilities       Yes						
SERV Transportation to Health Facilities Yes			Yes			
·			1.22		Yes	
		•	Yes	Yes		

# Providers Delivering Care in Northeast Missouri Region HRHS - Primary Service Area (6 Counties)

•	FTF Phy	ysicians	FTE Allied Staff
	PSA-Based	yororurio	PSA-Based
# of FTE Providers Working in NE MO Region	DRs	Visiting DRs*	PA / NP
Primary Care:		3	
Family Practice	32.0	34.3	66.3
Internal Medicine/Geriatrician	8.5	34.3	8.5
Obstetrics/Gynecology	5.0	1.0	6.0
Pediatrics	7.0	1.0	8.0
rediatrics	7.0	1.0	0.0
Medicine Specialists:			
Allergy/Immunology	1.0		1.0
Cardiology	5.9	1.0	6.9
Dermatology	1.3	3.0	4.3
Endocrinology	0.6		0.6
Gastroenterology	1.0		1.0
Oncology/Hematology/Radiology	2.0	1.0	3.0
Infectious Diseases	0.2		0.2
Nephrology	1.0		1.0
Neurology	2.0		2.0
Psychiatry	6.0	2.0	8.0
Pulmonary	2.3		2.3
Rheumatology	3.0		3.0
<del>,</del>			
Surgery Specialists:			
General Surgery/Colon/Oral	5.3		5.3
Neurosurgery			
Ophthalmology	1.9		1.9
Orthopedics	4.2		4.2
Otolaryngology	2.7		2.7
Plastic/Reconstructive	1.0		1.0
Thoracic/Cardiovascular/Vascular	0.0		
Urology	1.0		1.0
Hospital Based:			
Anesthesia/Pain	4.0	6.0	10.0
Emergency	12.6	0.0	12.6
Radiology	6.3		6.3
Pathology	3.5		3.5
Hospitalist	4.5		4.5
Neonatal/Perinatal			0
Physical Medicine/Rehab	0.3		0.3
Occupational Medicine	0.5		0.5
Podiatry	3.0		3.0
Chiropractor	0.0		0.0
Optometrist	4.0		4.0
Dentist	2.0		2.0
TOTALS	135.6	49.3	184.9
*Total # of FTF Specialists serving community who			104.9

<sup>\*</sup>Total # of FTE Specialists serving community who office outside PSA.

#### **Visiting Specialists to Northeast Missouri Region** NE MO Region Includes: Marion, Lewis, Monroe, Pike, Ralls and Shelby Counties Physician Location of Outreach Annual Office Location Specialty Schedule Name/Group Clinic Days SSM St. Louis, MO **PCMH Weekly** 26 Louisiana, MO Blessing As Needed Hannibal, MO Quincy, IL Varies Hannibal, MO Cardiology MO Heart Columbia, MO As Needed Varies Cardinal Glennon St. Louis, MO As Needed Varies Hannibal, MO Dermatology University of MO/Derm Columbia, MO As Needed Varies Via Telehealth in Hannibal, MO Dr. Perli Mexico, MO Louisiana, MO Weekly 26 Blessing Quincy, IL General Surgeon Weekly Varies Hannibal, MO Hematology / Oncology MO Cancer Associates Columbia, MO As Needed Varies Hannibal, MO Hospitalist Mercy Virtual St. Louis, MO As Needed Varies Via Telehealth in Hannibal, MO Dr. Lee St. Louis, MO Monthly 12 Louisiana, MO Dr. Gira St. Louis, MO Hannibal, MO Ophthalmology Weekly 26 QMG St. Louis, MO Daily 365 Hannibal, MO St. Joseph, MO / St. Weekly Orthopedic Dr. Albus 26 Louisiana, MO Charles, MO Cardinal Glennon Via pediatric TeleED in Pediatrics Children's Medical St. Louis, MO As Needed Varies Hannibal, MO Center Pulmonary Dr. Culbert Troy, MO **PCMH Bi-Weekly** 13 Louisiana, MO Louisiana, MO Dr. Manchanda Pain Management 2x / Month 24 Bill Wall, CRNA Anesthesia As Needed Varies Louisiana, MO

# **Health Services Directory Northeast Missouri Region**

(Marion, Lewis, Monroe, Pike, Ralls and Shelby, Missouri Counties)

## **Emergency Numbers**

Police / Sheriff	911
Fire	911
Ambulance	911

## **Non-Emergency Numbers**

	Sheriff	Ambulance
Lewis	(573) 767-5311	(573) 288-3952
Marion	(573) 221-0678	(573) 769-7023
Monroe	(660) 327-5175	(660) 327-4252
Pike	(573) 324-3335	(573) 735-4112
Ralls	(573) 985-5611	(573) 221-2117
Shelby	(573) 633-2161	(573) 735-4112

## **Municipal Non-Emergency Numbers**

City	County	Police	Fire
Hannibal	Marion	(573) 221-0987	(573) 221-0657
Palmyra	Marion	(573) 769-5540	(573) 769-3411
Monroe City	Monroe	(573) 735-4431	(573) 735-4405
Bowling Green	Pike	(573) 324-3200	(573) 324-5451
Louisiana	Pike	(573) 754-4021	(573) 754-5400
Canton	Lewis	(573) 288-4412	(573) 288-3313
LaGrange	Lewis	(573) 655-4611	
Shelbina	Shelby	(573) 588-0111	

#### **Edward E MURPHY, MD**

Allergy

Eastern MO Health Services

1015 W Adam St

Bowling Green, MO 63334

573-324-5300

#### Ryan EASLEY, DO

Anesthesiology

Hannibal Regional Hospital

6500 Hospital Drive

Hannibal, MO 63401

573-629-3450

#### Lawrence Herbert LAUER, CRNA

Anesthesiology

North East Missouri Amb Surg Center

98 Medical Drive

Hannibal, MO 63401

573-406-1301

#### Mark SNYDER, MD

Anesthesiology

Hannibal Regional Hospital

6500 HOSPITAL DRIVE

Hannibal, MO 63401

573-248-1300

#### Kimberly BERNARD, NP

Cardiology

Hannibal Regional Medical Group

6500 HOSPITAL DRIVE

Hannibal, MO 63401

573-248-1300

#### Richard HA, MD

Cardiology

Hannibal Clinic

100 Medical Dr PO Box 311

Hannibal, MO 63401

573-221-5250

#### Charles H TILLMAN, MD

Cardiology

Mexico Cardiovascular Group

720 Med Pk Dr

Mexico, MO 66526

573-581-3240

#### Daniel E RIGGS, DDS MD

Dental

Maxillofacial Surgeons

#6 Diamond Blvd

Hannibal, MO 63401

#### Kathleen HAYCRAFT, NP

Dermatology

Riverside Dermatology

163 Medical Drive

Hannibal, MO 63401

573-248-3900

#### James N WHEELER, PA

Dermatology

Riverside Dermatology 163 Medical Drive

Hannibal, MO 63401

573-248-3900

#### Janice DARLING, CRNA

Anesthesiology

Hannibal Regional Hospital

6500 Hospital Drive

Hannibal, MO 63401

573-629-3450

#### Steven FETZER, CRNA

Anesthesiology

Hannibal Regional Hospital

6500 Hospital Drive

Hannibal, MO 63401

573-629-5450

#### **Bridget MOORE, CRNA**

Anesthesiology

Hannibal Regional Hospital

6000 Hospital Drive

Hannibal, MO 63401

573-248-1300

#### Tria K WILHITE, MD

Anesthesiology

North East Missouri Amb Surg Center

98 Medical Drive

Hannibal, MO 63401

573-406-1301

#### Alexander BOLLIS, MD

Cardiology

Pike County Memorial Hospital

2305 W Georgia St

Louisiana, MO 63353

573-754-5531

#### Larry R HANDLIN, DO

Cardiology

Audrain Medical Center

720 Med Pk Dr

Mexico, MO 65265

573-581-3240

#### Richard P VALUCK, MD

Cardiology

Hannibal Regional Medical Group

6500 Hospital Drive

Hannibal, MO 63401

573-629-3300

#### Alan STOLL, DDS MD

Dental

Maxillofacial Surgeons

#6 Diamond Blvd

Hannibal, MO 63401

573-248-0071

#### Susan MEIDL, MD

Dermatology Hannibal Clinic

PO Box 311 100 Medical Dr

Hannibal, MO 63401

573-221-5252

#### Russell BEECHER, DO

Emergency

Genesis Emergency Medicine Services

2305 W Georgia St

Louisiana, MO 63353

573-754-5531

#### Nadine DAVIS, CRNA

Anesthesiology

Hannibal Regional Hospital

6500 Hospital Drive Hannibal, MO 63401

573-629-3450

#### Courtney GRAHAM, CRNA

Anesthesiology

Hannibal Regional Hospital

6500 Hospital Drive

Hannibal, MO 63401

573-629-3450

#### Susanne OWENS, CRNA

Anesthesiology

Hannibal Regional Hospital

6000 Hospital Drive

Hannibal, MO 63401

573-248-5115

#### Pervez ALVI, MD

Cardiology

Hannibal Regional Medical Group

6500 Hospital Drive Hannibal, MO 63401

573-629-3300

#### Howard GOLDBERG, MD

Cardiology

Pike County Memorial Hospital

2305 W Georgia St

Louisiana, MO 63353

## Sathish KODALI, MD

Cardiology

573-754-5531

Hannibal Regional Medical Group

6500 Hospital Drive

Hannibal, MO 63401

573-629-3300

### Arun VENKAT, MD

Cardiology

Eastern MO Health Services

2305 W Georgia St

Louisiana, MO 63353 573-754-5531

## Linda M COOKE, MD

Dermatology

Riverside Dermatology

163 Medical Dr

## Hannibal, MO 63401 573-248-3900

Susan VOSS, FNP

Dermatology Riverside Dermatology

400 Marking Donne

573-248-3900

163 Medical Dr Hannibal, MO 63401

## Askchkkumar R CHADA, MD

Emergency

Genesis Emergency Medicine Services

2305 W Georgia St

Louisiana, MO 63353

573-754-5531

#### Salvado CHAVEZ, MD

Emergency

Genesis Emergency Medicine Services 2305 W Georgia St Louisiana, MO 63353 573-754-5531

#### Gautam JAYASWAL, MD

Emergency

Genesis Emergency Medicine Services 2305 W Georgia St Louisiana, MO 63353

573-754-5531

#### James OBERMEYER, MD

Emergency

Hannibal Regional Hospital

6000 Hospital Drive

Hannibal, MO 63401

573-248-1300

#### Stuart PYATT, DO

Emergency

Hannibal Regional Hospital

6000 Hospital Drive Hannibal, MO 63401

573-248-5100

#### Gene P SMITH, DO

Emergency

Genesis Emergency Medicine Services

301 S 3rd St

Clarksville, MO 63336

573-242-3807

#### Jennifer ALLEN, MD

Family Practice

Clarity Healthcare

141 Communications Drive

Hannibal, MO 63401

573-629-3370

### Hossein BEHNIAYE, MD

Family Practice

Hannibal Regional Medical Group

6500 Hospital Drive

Hannibal, MO 63401

573-629-3400

#### Beth BROTHERS, RNFNPC

Family Practice

Hannibal Clinic

100 Medical Drive

Hannibal, MO 63401

573-221-5250

#### Mary CHAPEL, NP-C

Family Practice Hannibal Clinic

100 Medical Dr PO Box 311

Hannibal, MO 63401

573-248-3333

#### Lyreva CLARK, FNP-BC

Family Practice

Hannibal Regional Medical Group

400 S Center

Shelbina, MO 63468

573-588-4131

#### Arham HUSSAIN, MD

Emergency

Hannibal Regional Hospital 6500 Hospital Drive Hannibal, MO 63401

573-248-1300

#### Donald MILLER, DO

Emergency

Hannibal Regional Hospital

6500 Hospital Drive Hannibal, MO 63401

573-248-5100

#### James OSGOOD, MD

Emergency

Hannibal Regional Hospital 6000 HOSPITAL DRIVE

Hannibal, MO 63401 573-248-5100

#### Phillip ROHDE, MD

Emergency

Hannibal Regional Hospital 6000 HOSPITAL DRIVE Hannibal, MO 63401

573-248-1300

#### Joseph A CORRADO, MD

Endocrinology

Audrain Medical Center 809 Medical Pk Dr Ste103

Mexico, MO 65265 573-581-3991

#### Joe T BEAHAN, DO

Family Practice

Audrain Medical Center

1223 E Main

Perry, MO 63462

573-565-2213

#### Kristina BOYLAN, FNP

Family Practice

Vandalia Medical Clinic 204 W. Washington Street

Vandalia, MO 63382

573-594-3800

#### Rex D CARTER, DO

Family Practice

108 S. Main Street

Vandalia, MO 63382

573-594-6101

#### Herbert CHILDRESS, DO

Family Practice

**Quincy Medical Group** 

105 E Quincy St

Lewistown, MO 63452

570-215-2715

#### Margaret COLYAR, NP-C

Family Practice

Hannibal Clinic 100 Medical Dr PO Box 311

Hannibal, MO 63401

573-221-5250

#### Andrew B HYATT, DO

Emergency

Pike County Memorial Hospital

2305 W Georgia St Louisiana. MO 63353

573-754-5531

#### Ronald C MYERS, DO

Emergency

Genesis Emergency Medicine Services

2305 W Georgia St

Louisiana, MO 63353

573-754-5531

#### Thelma PEERY, DO

Emergency

Hannibal Regional Hospital

6500 Hospital Drive

Hannibal, MO 63401

573-248-5100

#### Stephen SHERWOOD, MD

Emergency

Hannibal Regional Hospital

6500 Hospital Drive Hannibal, MO 63401

573-248-5100

#### Purvi PARIKH, MD

Endocrinology

Hannibal Regional Medical Group 100 Medical Drive PO Box 311

Hannibal, MO 63401

573-221-5250

#### Debra BECKMAN, RN BC FNP

Family Practice

Eastern MO Health Services

710 Business 61 S

Bowling Green, MO 63334

573-324-5300

#### Stacia BRISCOE, CNP

**Family Practice** 

Quincy Medical Group

1000 Central St

LaBelle, MO 63447

660-462-3266

## Jennifer CHANDLER, FNP-BC

Family Practice

Hannibal Regional Medical Group

211 South Third St

Louisiana, MO 63353

**Beverly CHRISTY, NP-C** 

Family Practice

573-754-5555

Hannibal Clinic 1811 South Main

Palmyra, MO 63461 573-769-2231

#### Elizabeth CRUSE, FNP

Family Practice

204 W Washington St Vandalia, MO 63382

Vandalia Medical Clinic

69

#### Connie DOCHTERMAN, FNP-BC

Family Practice Hannibal Regional Medical Group PO Box 309 1802 Elm Canton, MO 63435

#### Denise L FOSTER, PA

573-288-5360

Family Practice Hannibal Clinic 710 Business 61 South Bowling Green, MO 63334 573-324-2063

#### Michelle GRAY, NP-C

Family Practice Quincy Medical Group 1100 East Outer Road South, Suite 4 Canton, MO 63435 573-288-5949

#### Rachel HARRIS, APRN

Family Practice
Pike County Memorial Hospital
2305 Georgia St
Louisiana, MO 63353
573-754-5531

#### Shawn HOLCOMB, DO

Family Practice
Pike County Memorial Hospital
2305 W Georgia St
Louisiana, MO 63353
573-324-5300

#### Lent JOHNSON, MD

Family Practice
Hannibal Clinic
100 Medical Drive PO Box 311
Hannibal, MO 63401
573-221-5250

#### David KNORR, DO

Family Practice Hannibal Clinic 1811 S Main Palmyra, MO 63461 573-769-3710

#### Sherry MASTERSON, FNP

Family Practice Hannibal Regional Medical Group 6500 Hospital Drive Hannibal, MO 63401 573-629-3300

#### Eric MILLER, PA

Family Practice Clarity 141 Communication Drive Hannibal, MO 63401

573-719-3160 **Jan F ONIK, DO** 

Family Practice
Hannibal Regional Medical Group
211 South Third St
Louisiana, MO 63353
573-754-5555

#### Arthur Michael DYKSTRA, DO

Family Practice Rafael Hernandez 1100 East Outer Rd South Suite 4 Canton, MO 63435 573-288-5949

#### Amber GOTTMAN, NP

Family Practice Hannibal Clinic 100 Medical Drive Hannibal, MO 63401 573-221-5250

#### Jeanette GREVING, NP

Family Practice Hannibal Regional Medical Group 6500 HOSPITAL DRIVE Hannibal, MO 63401 573-248-1300

#### Andrea HAWKINS, FNP-BC

Family Practice Clarity Healthcare 6500 Hospital Drive Hannibal, MO 63401 573-629-3400

#### Lauren HUNT, NP

Family Practice
Hannibal Clinic
100 Medical Drive
Hannibal, MO 63401
573-221-5250

#### Simon KATUMU, NP

Family Practice

Clarity 141 Communications Drive Hannibal, MO 63401 573-629-3370

#### Leanna LEAKE, FNP

Family Practice Hannibal Clinic 100 Medical Drive Hannibal, MO 63401 573-221-5250

#### John MEMKEN, MD

Family Practice Hannibal Clinic 100 Medical Drive PO Box 311 Hannibal, MO 63401 573-221-5253

#### Janet MYERS, DO

Family Practice
Hannibal Clinic
710 Busness 61 S
Bowling Green, MO 63334
573-324-5300

#### David OUELLETTE, MD

Family Practice Hannibal Clinic 400 SOUTH CENTER STREET Shelbina, MO 63468 573-588-4131

#### Jeffry EVANS, MD

Family Practice Hannibal Clinic 100 Medical Drive PO Box 311 Hannibal, MO 63401 573-221-5250

#### Karen GRAWE, FNP-BC

Family Practice Hannibal Regional Medical Group 821 US Hwy 24 Monroe City, MO 63456 573-735-2506

#### Cristano GUALBERTO, MD

Family Practice Crisanto S. Gualberto, M.D. 106 W State St Vandalia, MO 63382 573-594-6208

#### Cynthia HESS, NP

Family Practice Hannibal Regional Medical Group 6500 Hosptial Drive Hannibal, MO 63401 573-629-3400

#### Casey JENNINGS, DO

Family Practice Pike Medical Clinic 211 S Third St Louisiana, MO 63353 573-754-5555

#### Traci KLINE, CNP

Family Practice Quincy Medical Group 6998 County Rd 326 Palmyra, MO 63461 573-769-3710

#### Heidi LUDWIG, CNP

Family Practice Quincy Medical Group 1100 East Outer Rd South Canton, MO 63435 573-288-5949

#### Aaron MILLER, MD

Family Practice
Eastern MO Health Services
2305 Georgia Street
Louisiana, MO 63353
573-754-5531

#### Lawrence NICHOLS, DO

Family Practice Hannibal Clinic 100 Medical Drive PO Box 311 Hannibal, MO 63401 573-221-5250

#### Kim PETERS, NP-BC

Family Practice Hannibal Regional Medical Group 6500 Hospital Drive Hannibal, MO 63401 573-629-3400

#### Phillip W PITNEY, MD

Family Practice
Hannibal Regional Medical Group
211 S 3rd St Medical Bldg
Louisiana, MO 63353
573-754-5555

#### Tatyana RAINS, FNP-BC

Family Practice Hannibal Regional Medical Group 400 S Center St Shelbina, MO 63468 573-588-4131

#### Cole J SCHERDER, MD

Family Practice
Eastern MO Health Services
2305 Georgia Street
Louisiana, MO 63353
573-754-5531

#### Claudia TIMBROOK, FNP

Family Practice 3518 Palmyra Road Hannibal, MO 63401 573-221-3404

#### Stephanie Diane WALKER, NP

Family Practice 1223 Main Street Perry, MO 63462 573-565-2213

#### Rodney L YAGER, DO

Family Practice Hannibal Clinic 400 North Main Monroe City, MO 63456 573-221-5250

#### Michael J BUKSTEIN, MD

General Surgery Hannibal Clinic 100 Medical Dr PO Box 311 Hannibal, MO 63401 573-221-5250

#### Melissa MATRISCH, MD

General Surgery Hannibal Clinic 100 Medical Drive Hannibal, MO 63401 573-231-3790

#### Anthonia EKPENIKE, MD

Hospitalist Hannibal Regional Hospital 6000 Hospital Drive Hannibal, MO 63401 573-248-1300

#### **Keyur PATEL, MD**

Hospitalist Hannibal Regional Hospital 6000 HOSPITAL DRIVE Hannibal, MO 63401 573-248-1300

#### Gina PONTIUS, MD

Family Practice Hannibal Clinic 1811 South Main Palmyra, MO 63461 573-769-2231

#### James RAJ, MD

Family Practice Quincy Medical Group 1100 East Outer Road South, Suite 4 Canton, MO 63435 573-288-5949

#### Kimberly SHAW, NP

Family Practice Hannibal Regional Medical Group 6500 HOSPITAL DRIVE Hannibal, MO 63401 573-248-1300

#### Aaron TRONE, DO

Family Practice Vandalia Medical Clinic 204 W. Washington Vandalia, MO 63382 573-594-3800

#### Sean WEAVER, FNPC

Family Practice Hannibal Regional Medical Group 211 S 3rd St Medical Bldg Louisiana, MO 63353 573-754-5555

#### Dale ZIMMERMAN, DO

Family Practice Hannibal Regional Medical Group POB 305 821 Bus Hwy 24&36 Monroe City, MO 63456 573-735-2506

#### Aphrodite HENDERSON, MD

General Surgery Hannibal Clinic 100 Medical Dr PO Box 311 Hannibal, MO 63401 573-221-5250

#### Peter PERLL, MD

General Surgery Eastern MO Health Services 2305 W Georgia St Louisiana, MO 63353 573-754-5531

#### Sohail GULZAR, MD

Hospitalist Hannibal Regional Hospital 6000 Hospital Drive Hannibal, MO 63401 573-629-3342

#### Roderick M BARTLETT, MD

Internal Medicine Hannibal Clinic PO Box 311 100 Medical Clinic Hannibal, MO 63401 573-221-5250

#### Edie PRICE, NP

Family Practice Hannibal Clinic 1811 S Main Palmyra, MO 63401 573-769-2231

#### Adam SAMARITONI, DO

Family Practice Hannibal Regional Medical Group 6500 Hospital Drive Hannibal, MO 63401 573-629-3400

#### Michael TENTORI, DO

Family Practice Hannibal Regional Medical Group 1802 Elm Canton, MO 63435 573-603-1460

#### Mark TUCKER, DO

Family Practice Hannibal Clinic 401 E Hwy 19 Center, MO 63436 573-267-3318

#### Jeffrey M WELLS, DO

Family Practice Quincy Medical Group 6996 County Road 326 Palmyra, MO 63461 573-769-3710

#### Bhagirath KATBAMNA, MD

Gastroenterology Hannibal Clinic 100 Medical Dr PO Box 311 Hannibal, MO 63401 573-221-5252

#### Patricia HIRNER, MD

General Surgery Hannibal Clinic 100 Medical Dr PO Box 311 Hannibal, MO 63401 573-221-5250

#### Torisha GREVING, NP

Hematology/Oncology Hannibal Clinic 5985 Hospital Drive Hannibal, MO 63401 573-406-5800

#### Hannah LEE, MD

Hospitalist Hannibal Regional Hospital 6000 Hospital Drive Hannibal, MO 63401 573-248-1300

#### Hassan BEHNIAY, MD

Internal Medicine Hannibal Regional Medical Group 6500 Hospital Drive Hannibal, MO 63401 573-629-3400

#### **Brooke COLBERT, MD**

Internal Medicine Pike County Memorial Hospital 2305 Georgia Street Louisiana, MO 63353

573-754-5531

#### Stephen HALPIN, MD

Internal Medicine
Hannibal Clinic
100 Medical Drive PO Box 311
Hannibal, MO 63401
573-221-5250

#### Priscilla LONG, MD

Internal Medicine
Hannibal Clinic
100 Medical Drive PO Box 311
Hannibal, MO 63401
573-221-5250

#### **Anthony SPAEDY, MD**

Interventional Cardiology Missouri Heart Center 1605 East Broadway #300 Columbia, MO 65201 573-256-3050

#### Muhammad ALI, MD

Medical Oncology Quincy Medical Group 1025 Maine Street Quincy, IL 62301 217-222-6550

#### Karthik KODARU, MD

Medical Oncology Quincy Medical Group 1025 Maine Street Quincy, IL 62301 217-222-6550

#### Dan EVANS, MD

Nephrology Quincy Medical Group 1025 Maine Street Quincy, IL 62301 217-222-6500

#### Laurence KINSELLA, MD

Neurology Eastern MO Health Services 2305 Georgia St Louisiana, MO 63353 573-754-5555

#### Michelle ALLEN, WHNP

OB/GYN Hannibal Clinic 100 Medical Dr Hannibal, MO 63401 573-221-3112

#### Julie VIEHMANN, DO

OB/GYN Hannibal Clinic 100 Medical Dr Hannibal, MO 63401 573-221-5250

#### Naman GHAZAL-ALBAR, MD

Internal Medicine
Eastern MO Health Services
1015 W Adam St
Bowling Green, MO 63353
573-324-5300

#### Catherine Phan KARNO, MD

Internal Medicine Hannibal Regional Hospital 6000 Hospital Drive Hannibal, MO 63401 573-221-5250

#### Erik J MEIDL, MD

Internal Medicine Hannibal Clinic 100 Medical Drive PO Box 311 Hannibal, MO 63401 573-221-5251

#### William WOODS, MD

Interventional Cardiology Missouri Heart Center 1605 East Broadway #300 Columbia, MO 65201 573-256-3050

#### Kathryn ARRAMBIDE, MD

Medical Oncology Quincy Medical Group 1025 Maine Street Quincy, IL 62301 217-222-6550

#### Raymond SMITH, MD

Medical Oncology Quincy Medical Group 1025 Maine Street Quincy, IL 62301 217-222-6550

#### Hrishikesh GHANEKAR, MD

Nephrology Quincy Medical Group 1025 Maine Street Quincy, IL 62301 217-222-6500

#### Walid HAFEZ, MD

Neurology Blessing Physician Services 927 Broadway #302 Quincy, IL 62301 217-223-8400

#### John R BENNETT, MD

OB/GYN Hannibal Clinic 100 Medical Dr PO Box 311 Hannibal, MO 63401 573-221-3110

#### Lynn WALLEY, MD

OB/GYN Hannibal Clinic 100 Medical Dr PO Box 311 Hannibal, MO 63401 573-221-3114

#### John P GREVING, DO

Internal Medicine Hannibal Regional Medical Group 6500 Hospital Drive Hannibal, MO 63401 573-629-3400

#### GEORGE KERKEMEYER, MD

Internal Medicine Hannibal Clinic 100 Medical Dr PO Box 311 Hannibal, MO 63401 573-221-5253

#### Philip TWEEDY, MD

Internal Medicine Hannibal Clinic 100 Medical Drive PO Box 311 Hannibal, MO 63401 573-221-5251

#### Trung TRAN, MD

Interventional Cardiology Missouri Heart Center 1605 East Broadway #300 Columbia, MO 65201 573-256-3050

#### Christian EL KHOURY, MD

Medical Oncology Quincy Medical Group 1025 Maine Street Quincy, IL 62301 217-222-6550

#### Prashanth PODARALLA, MD

Nephrology Hannibal Clinic 100 Medical Dr. P.O. Box 311 Hannibal, MO 63401 573-231-3798

#### **Brett D HOSLEY, DO**

Neurology Hannibal R

Hannibal Regional Medical Group 6500 Hospital Drive Hannibal, MO 63401 573-629-3400

#### Sandra AHLUM, MD

OB/GYN Hannibal Clinic 100 Medical Dr PO Box 311 Hannibal, MO 63401 573-221-5250

#### Laura MAPLE, MD

OB/GYN Hannibal Clinic 100 Medical Clinic PO Box 311 Hannibal, MO 63401 573-221-3788

## **Gregory HENRY, MD**

Occupational Medicine Hannibal Regional Medical Group 6500 Hospital Drive Hannibal, MO 63401 573-629-3300

#### Arif A BARI, MD

Oncology Hannibal Clinic 9585 Hospital Drive Hannibal, MO 63401 573-221-5250

#### Jean DISSELER, MD

Ophthalmology Quincy Medical Group 150 Medical Drive Hannibal, Mo 63401 573-221-5250

#### Eric SIECK, MD

Ophthalmology **Quincy Medical Group** 3201 Hwy 61 N Hannibal, MO 63401 217-222-6550

#### Cathryn AHEARN, OD

Optometry **Quincy Medical Group** 100 Medical Dr PO Box 311 Hannibal, MO 63401 573-221-5250

#### Kenneth MUELLER, OD

Optometry International Eyecare Center 210 Steamboat Bend Hannibal, MO 63401 573-248-1616

#### Thomas ALBUS, MD

Orthopedics

Pike County Memorial Hospital 2305 W Georgia St Louisiana, MO 63353 573-754-5531

#### Christopher M BIENIEK, MD

Orthopedics

Midwest Orthopedic Specialists Inc 188 Medical Dr PO Box 935 Hannibal, MO 63401 573-248-1010

#### Justin IMHOF, DO

Otolaryngology Hannibal Clinic 100 Medical Dr PO Box 311 Hannibal, MO 63401 573-248-3627

#### Troy SCHEIDT, MD

Otolaryngology Audrain Medical Center 515 Promenade Mexico, MO 65265 573-582-8500

#### Harsha DESAI, MD

Pathologist Hannibal Regional Hospital 6000 HOSPITAL DRIVE Hannibal, MO 63401 573-248-1300

#### Joseph M BEAN, MD

Oncology Missouri Cancer Associates

1705 E. Broadway Columbia, MO 65201 573-882-8644

#### Abram GEISENDORFER, MD

Ophthalmology Quincy Medical Group 100 Medical Drive Hannibal, MO 63410 573-221-5250

#### Robert WELLER, MD

Ophthalmology **Quincy Medical Group** 100 Medical Drive Hannibal, MO 63401 573-221-5250

#### Kevin BECKER, OD

Optometry **Quincy Medical Group** 3201 Hwy 61 N Hannibal, MO 63401 217-222-6550

#### Marshall V MUNCH, OD

Optometry Hannibal Regional Medical Group 175 Shinn Lane Hannibal, MO 63401 573-221-0040

#### Rahul BASHO, MD

Orthopedics

Midwest Orthopedic Specialists Inc 188 Medical Dr PO Box 935 Hannibal, MO 63401 573-248-1010

#### **Curtis BURTON, MD**

Orthopedics

Midwest Orthopedic Specialists Inc 188 Medical Dr PO Box 935 Hannibal, MO 63401 573-248-1010

#### Kevin IMHOF, DO

Otolaryngology Hannibal Regional Medical Group 6500 Hospital Drive Hannibal, MO 63401 573-629-3301

#### Mahlon R VANDELDEN, MD

Otolaryngology Audrain Medical Center 515 Promenade Mexico, MO 65265 573-582-8500

#### Rachel EPPERSON, MS, PA

Pathologist Hannibal Regional Hospital 6000 Hospital Drive Hannibal, MO 63401 573-248-1300

#### Joseph GIRA, MD

Ophthalmology Ophthalmology Consultants, Ltd 621 South New Ballas Road, #5006B St. Louis. MO 63141 314-909-0638

#### Steven LEE. MD

Ophthalmology

Pike County Memorial Hospital 2305 W Georgia St Louisiana, MO 63353

573-754-5531

#### Larry WOOD, MD

Ophthalmology Hannibal Regional Medical Group 175 Shinn Lane Hannibal, MO 63401 573-221-0040

#### Elizabeth MONROE, OD

Optometry International Eyecare Center 210 Steamboat Bend Hannibal, MO 63401 573-248-1616

#### Kent WOLBER, OD

Optometry Hannibal Regional Medical Group 175 Shinn Lane Hannibal, MO 63401 573-221-0040

#### Richard L BAUMANN, MD

Orthopedics

Midwest Orthopedic Specialists Inc 188 Medical Dr PO Box 935 Hannibal, MO 63401 573-248-1010

#### Andrea GELVEN, DO

Orthopedics

Pike County Memorial Hospital 2305 W Georgia St Louisiana, MO 63353 573-754-5531

#### William KINNEY, MD

Otolaryngology Audrain Medical Center 515 Promenade Mexico, MO 65265 573-582-8500

#### Luvell GLANTON, MD

Pain Management Hannibal Regional Medical Group 6500 Hospital Drive Hannibal, MO 63401 573-629-3500

#### Ni JIN. MD

Pathologist Hannibal Regional Hospital 6000 HOSPITAL DRIVE Hannibal, MO 63401 573-248-1300

#### Saar DANON, MD

Pediatric Telecardiology Cardinal Glennon Children's 1465 South Grand Boulevard St. Louis, MO 63104 314-577-5633

#### Wilson KING, MD

Pediatric Telecardiology Cardinal Glennon Children's 1465 South Grand Boulevard St. Louis, MO 63104 314-577-5633

#### Kenneth SCHOWENGERDT, MD

Pediatric Telecardiology Cardinal Glennon Children's 1465 South Grand Boulevard St. Louis, MO 63104 314-577-5633

#### Colleen BRAUN, DO

Pediatric TeleED Cardinal Glennon Children's 1465 South Grand Boulevard St. Louis, MO 63104 314-577-5600

#### Ann DIMAIO, MD

Pediatric TeleED Cardinal Glennon Children's 1465 South Grand Boulevard St. Louis, MO 63104 314-577-5600

#### Robert FLOOD, MD

Pediatric TeleED Cardinal Glennon Children's 1465 South Grand Boulevard St. Louis, MO 63104 314-577-5600

#### Steven LAFFEY, MD

Pediatric TeleED Cardinal Glennon Children's 1465 South Grand Boulevard St. Louis, MO 63104 314-577-5600

#### Albert NAKANISKHI, MD

Pediatric TeleED Cardinal Glennon Children's 1465 South Grand Boulevard St. Louis, MO 63104 314-577-5600

#### Erin QUATTROMANI, MD

Pediatric TeleED Cardinal Glennon Children's 1465 South Grand Boulevard St. Louis, MO 63104 314-577-5600

#### Teresa SCHIFF, MD

Pediatric TeleED Cardinal Glennon Children's 1465 South Grand Boulevard St. Louis, MO 63104 314-577-5600

#### Renuka PETERSON, MD

Pediatric Telecardiology Cardinal Glennon Children's 1465 South Grand Boulevard St. Louis, MO 63104 314-577-5633

#### Jamie SUTHERELL, MD

Pediatric Telecardiology Cardinal Glennon Children's 1465 South Grand Boulevard St. Louis, MO 63104 314-577-5633

#### Mohammad RAHIMI, MD

Pediatric Telecardiology Cardinal Glennon Children's 1465 South Grand Boulevard St. Louis, MO 63104 314-577-5633

#### Faye DOERHOFF, MD

Pediatric TeleED Cardinal Glennon Children's 1465 South Grand Boulevard St. Louis, MO 63104 314-577-5600

#### Kristen CUNDIFF, MD

Pediatric TeleED Cardinal Glennon Children's 1465 South Grand Boulevard St. Louis, MO 63104 314-577-5600

#### James GERARD, MD

Pediatric TeleED Cardinal Glennon Children's 1465 South Grand Boulevard St. Louis, MO 63104 314-577-5600

#### Renee MANLEY-MARKOWSKI, MD

Pediatric TeleED Cardinal Glennon Children's 1465 South Grand Boulevard St. Louis, MO 63104 314-577-5600

#### **Brian PAYNE, MD**

Pediatric TeleED Cardinal Glennon Children's 1465 South Grand Boulevard St. Louis, MO 63104 314-577-5600

#### Nadeem QURESHI, MD

Pediatric TeleED Cardinal Glennon Children's 1465 South Grand Boulevard St. Louis, MO 63104 314-577-5600

#### Scott THOMAS, MD

Pediatric TeleED Cardinal Glennon Children's 1465 South Grand Boulevard St. Louis, MO 63104 314-577-5600

#### Saadeh AL-JUREIDINI, MD

Pediatric Telecardiology Cardinal Glennon Children's 1465 South Grand Boulevard St. Louis, MO 63104 314-577-5633

#### Susan HAYNES, MD

Pediatric Telecardiology Cardinal Glennon Children's 1465 South Grand Boulevard St. Louis, MO 63104 314-577-5633

#### Rachel CHARNEY, MD

Pediatric TeleED Cardinal Glennon Children's 1465 South Grand Boulevard St. Louis, MO 63104 314-577-5600

#### Hemina BAILEY, MD

Pediatric TeleED Cardinal Glennon Children's 1465 South Grand Boulevard St. Louis, MO 63104 314-577-5600

#### **Emily FITE, MD**

Pediatric TeleED Cardinal Glennon Children's 1465 South Grand Boulevard St. Louis, MO 63104 314-577-5600

#### **Timothy HAVENS, MD**

Pediatric TeleED Cardinal Glennon Children's 1465 South Grand Boulevard St. Louis, MO 63104 314-577-5600

#### Thomas MURPHY, MD

Pediatric TeleED Cardinal Glennon Children's 1465 South Grand Boulevard St. Louis, MO 63104 314-577-5600

#### John PETER, MD

Pediatric TeleED Cardinal Glennon Children's 1465 South Grand Boulevard St. Louis, MO 63104 314-577-5600

#### **Anthony SCALZO, MD**

Pediatric TeleED Cardinal Glennon Children's 1465 South Grand Boulevard St. Louis, MO 63104 314-577-5600

#### Trevor TREDWAY, MD

Pediatric TeleED Cardinal Glennon Children's 1465 South Grand Boulevard St. Louis, MO 63104 314-577-5600

#### Jaime VELASCO MASSON, MD

Pediatric TeleED Cardinal Glennon Ch

Cardinal Glennon Children's 1465 South Grand Boulevard St. Louis, MO 63104 314-577-5600

#### Zachary JOHNSON, DO

Pediatrician Hannibal Clinic 100 Medical Drive Hannibal, MO 63401 573-221-5250

#### **Brandi M THOMPSON, APRN**

Pediatrician Hannibal Clinic 100 Medical Dr Hannibal, MO 63401 573-221-5250

#### David E HARRIS, DO

Physical Therapy/Rehab Pike County Memorial Hospital 2305 W Georgia St Louisiana, MO 63353 573-754-5531

#### Michelle FRIEDERSDORF, DPM

Podiatry
Hannibal Clinic
100 Medical Dr PO Box 311
Hannibal, MO 63401
573-221-5250

#### Katarzyna DERLUKIEWICZ, MD

Mental Health Clarity Healthcare 141 Communication Dr Hannibal, MO 63401 573-719-3160

#### Fe Maria PIMENTEL-YAGER, MD

Mental Health Hannibal Clinic 100 Medical Dr PO Box 311 Hannibal, MO 63401 573-221-5250

#### **Humam FARAH, MD**

Pulmonary Hannibal Clinic 100 Medical Drive PO Box 311 Hannibal, MO 63401 573-231-3767

#### **Gregory BIEDERMANN, MD**

Radiation Oncology Missouri Cancer Associates 1705 East Broadway #100 Columbia, MO 65201 573-817-8509

#### Harold JOHNSON, MD

Radiation Oncology Missouri Cancer Associates 1705 East Broadway #100 Columbia, MO 65201 573-817-8509

#### Deborah BAUMANN, MD

Pediatrician

Hannibal Regional Medical Group 6500 Hospital Drive Hannibal, MO 63401 573-629-3400

#### **Bryson MCHARDY, MD**

Pediatrician Hannibal Clinic 100 Medical Dr Hannibal, MO 63401 573-221-5250

#### James THORNTON, MD

Pediatrician Hannibal Clinic 100 Medical Drive PO Box 311 Hannibal, MO 63401 573-221-5250

#### Schuyler METLIS, MD

Plastic Surgeon Hannibal Regional Medical Group 6500 Hospital Drive Hannibal, MO 63401 573-629-3500

#### Scott FRIEDERSDORF, DPM

Podiatry Hannibal Clinic 100 Medical Dr PO Box 311 Hannibal, MO 63401 573-221-5250

#### David GOLDMAN, MD

Mental Health Mark Twain Behavioral Health 917 Broadway Hannibal, MO 63401 573-221-2120

#### Carolyn SEIFERT, MD

Mental Health Heavenly Acres 12677 Haevenly Acres Dr New London, MO 63459 573-248-1372

#### Pranav PARIKH, MD

Pulmonary Hannibal Regional Medical Group 100 Medical Dr PO Box 311 Hannibal, MO 63401 573-221-5250

#### Mark BRYER, MD

Radiation Oncology Missouri Cancer Associates 1705 East Broadway #100 Columbia, MO 65201 573-817-8509

#### Steven WESTGATE, MD

Radiation Oncology Missouri Cancer Associates 1705 East Broadway #100 Columbia, MO 65201 573-817-8509

#### Justn F BUBOLZ, MD

Pediatrician Hannibal Clinic 100 Medical Drive PO Box 311 Hannibal, MO 63401 573-221-5250

#### Michelle PHILLIPS, MD

Pediatrician

Pike County Memorial Hospital 2305 W Georgia St Louisiana, MO 63353 573-754-5531

#### Barbara WHITE, DO

Pediatrician Hannibal Regional Medical Group 6500 Hospital Drive Hannibal, MO 63401 573-629-3500

#### **Edward A CLINE, DPM**

**Podiatry** 

Hannibal Regional Medical Group 6500 Hospital Drive Hannibal, MO 63401 573-629-3500

#### Lyla A CLARK, MD

Mental Health Clarity Healthcare 141 Communications Drive Hannibal, MO 63401 573-603-1460

#### Carolyn K GREENING, CPCNS

Mental Health Clarity Healthcare 141 Communications Drive Hannibal, MO 63401 573-629-3370

#### **Geoffrey Matthew WESTHOFF, NP**

Mental Health

Mark Twain Behavioral Health 971 Broadway Street Hannibal, MO 63401 573-221-2120

#### James ALLEN, MD

Radiation Oncology Missouri Cancer Associates 1705 East Broadway #100 Columbia, MO 65201 573-817-8509

#### William DECKER, MD

Radiation Oncology Missouri Cancer Associates 1705 East Broadway #100 Columbia, MO 65201 573-817-8509

#### **Emad ABDEL-HAMID, MD**

Radiology NEMO Imaging 2910 St. Marys Avenue Hannibal, MO 63401 573-221-5251

#### Jada ANDERSON, MD

Radiology NEMO Imaging 2910 St Marys Ave Hannibal, MO 63401 573-221-7870

#### Joel HASSIEN, MD

Radiology NEMO Imaging 2910 St Marys Ave Hannibal, MO 63401 573-221-5251

#### Sandra HOFFMANN, MD

Rheumatology Pike County Memorial Hospital 2305 Georgia Street Louisiana, MO 63353 573-754-5531

#### Steven BROWN, MD

Telehospitalist Mercy Virtual 15740 S. Outer 40 Chesterfield, MO 63017 636-237-4044

#### Iana JELIAZKOVA, MD

Telehospitalist
Mercy Virtual
15740 S. Outer 40
Chesterfield, MO 63017
636-237-4044

#### Joseph PANTELIS, MD

Telehospitalist Mercy Virtual 15740 S. Outer 40 Chesterfield, MO 63017 636-237-4044

#### Jagpal SAHOTA, MD

Telehospitalist Mercy Virtual 15740 S. Outer 40 Chesterfield, MO 63017 636-237-4044

#### Nidel DABASI, MD

Tele-Radiology Argus Radiology 1310 Old Highway 63 S Columbia, MO 65201 573-298-6410

#### Jeffrey BONG, DO

Tele-Radiology Argus Radiology 1310 Old Highway 63 S Columbia, MO 65201 573-298-6410

#### Nabeel DAR, MD

Tele-Radiology Argus Radiology 1310 Old Highway 63 S Columbia, MO 65201 573-298-6410

#### Maj-Beth BIERNACKI, MD

Radiology NEMO Imaging 2910 St. Marys Avenue Hannibal, MO 63401 573-221-5251

#### Monika PROST, MD

Radiology Pike County Memorial Hospital 2305 W Georgia St

Louisiana, MO 63353 573-754-5531

#### Robert W JACKSON, DO

Rheumatology Hannibal Clinic 100 Medical Dr Hannibal, MO 63401 573-221-5250

#### William IMBEAH, MD

Telehospitalist Mercy Virtual 15740 S. Outer 40 Chesterfield, MO 63017 636-237-4044

#### Mariya LYUBENOVA-IVANOV, MD

Telehospitalist Mercy Virtual 15740 S. Outer 40 Chesterfield, MO 63017 636-237-4044

#### Damien RICKLIS, MD

Telehospitalist Mercy Virtual 15740 S. Outer 40 Chesterfield, MO 63017 636-237-4044

#### Jin WANG, MD

Telehospitalist Mercy Virtual 15740 S. Outer 40 Chesterfield, MO 63017 636-237-4044

#### Elliott BUDNICK, DO

Tele-Radiology Argus Radiology 1310 Old Highway 63 S Columbia, MO 65201 573-298-6410

#### Henry IRVINE, MD

Tele-Radiology Argus Radiology 1310 Old Highway 63 S Columbia, MO 65201 573-298-6410

#### Carrol BOXERMAN, DO

Urgent Care Hannibal Clinic 100 Medical Dr PO Box 311 Hannibal, MO 63401 573-248-3333

#### Lance DORSEY, MD

Radiology NEMO Imaging 2950 St. Mary's Avenue Hannibal, MO 63401 573-221-5252

#### Daniel SUBISAK, MD

Radiology NEMO Imaging 2950 St. Mary's Avenue Hannibal, MO 63401 573-221-5252

#### Kinim SMITH, MD

Rheumatology North MO Rheumatology Clinic 645 Clinic Rd Hannibal, MO 63401 573-221-0304

#### Karthik IYER, MD

Telehospitalist Mercy Virtual 15740 S. Outer 40 Chesterfield, MO 63017 636-237-4044

#### Brian MILLER, MD

Telehospitalist
Mercy Virtual
15740 S. Outer 40
Chesterfield, MO 63017
636-237-4044

#### Erica ROBINSON-MITCHELL, MD

Telehospitalist Mercy Virtual 15740 S. Outer 40 Chesterfield, MO 63017 636-237-4044

#### Wei WANG, MD

Telehospitalist Mercy Virtual 15740 S. Outer 40 Chesterfield, MO 63017 636-237-4044

#### Michael KHOURY, DO

Tele-Radiology Argus Radiology 1310 Old Highway 63 S Columbia, MO 65201 573-298-6410

#### Jason GARNREITER, MD

Tele-Radiology Argus Radiology 1310 Old Highway 63 S Columbia, MO 65201 573-298-6410

#### Leslie MCCOY, DO

Urgent Care Hannibal Clinic 100 Medical Dr PO Box 311 Hannibal, MO 63401 573-221-5250

Steven COCKRELL, MD
Urology
Hannibal Regional Medical Group
6500 Hospital Drive
Hannibal, MO 63401 573-221-5250

## **General Online Healthcare Resources**

#### **Doctors and Dentists--General**

<u>AMA Physician Select: Online Doctor Finder</u> (American Medical Association) <u>DocFinder</u> (Administrators in Medicine) <u>Find a Dentist</u> (Academy of General Dentistry) <u>Find a Dentist: ADA Member Directory</u> (American Dental Association) <u>Physician Compare</u> (Centers for Medicare & Medicaid Services)

## **Hospitals and Clinics--General**

<u>Find a Health Center</u> (Health Resources and Services Administration) <u>Find a Provider: TRICARE Provider Directories</u> (TRICARE Management Activity) <u>Hospital Quality Compare</u> (Centers for Medicare & Medicaid Services)

## **Doctors and Dentists--Specialists**

ACOG's Physician Directory (American College of Obstetricians and Gynecologists) ACR: Geographic Membership <u>Directory</u> (American College of Rheumatology) <u>American College of Surgeons Membership Directory</u> (American College of Surgeons) American Osteopathic Association D.O. Database (American Osteopathic Association) ASGE: Find a Doctor (American Society for Gastrointestinal Endoscopy) Cancer Genetics Services Directory (National Cancer Institute) Child and Adolescent Psychiatrist Finder (American Academy of Child and Adolescent Psychiatry) Dystonia: Find a Health Care Professional (Dystonia Medical Research Foundation) Expert Locator: Immunologists (Jeffrey Modell Foundation) Find a Dermatologic Surgeon (American Society for Dermatologic Surgery) Find a Dermatologist (American Academy of Dermatology) Find a Gastroenterologist (American College of Gastroenterology) Find a Gynecologic Oncologist (Society of Gynecologic Oncologists) Find a Hand Surgeon (American Society for Surgery of the Hand) Find a Hematologist (American Society of Hematology) Find a Neurologist (American Academy of Neurology) Find a Pediatric Dentist (American Academy of Pediatric Dentistry) Find a Pediatrician or Pediatric Specialist (American Academy of Pediatrics) Find a Periodontist (American Academy of Periodontology) Find a Physical Medicine & Rehabilitation Physician (American Academy of Physical Medicine and Rehabilitation) Find a Plastic Surgeon (American Society of Plastic Surgeons) Find a Podiatrist (American Podiatric Medical Association) Find a Thyroid Specialist (American Thyroid Association) Find a Urologist (American Urological Association) Find an ACFAS Physician (American College of Foot and Ankle Surgeons) Find an Allergist/Immunologist: Search (American Academy of Allergy, Asthma, and Immunology) Find an Endocrinologist (Hormone Health Network) Find an Eye M.D. (American Academy of Ophthalmology) Find an Interventional Radiologist (Society of Interventional Radiology) Find an Oncologist (American Society of Clinical Oncology) Find an Oral and Maxillofacial Surgeon (American Association of Oral and Maxillofacial Surgeons) Find an Orthopaedic Foot and Ankle MD (American Orthopaedic Foot and Ankle Society) Find an Otolaryngologist (ENT) (American Academy of Otolaryngology--Head and Neck Surgery) Finding an Eye Care Professional (National Eye Institute) GI Locator Service (American Gastroenterological Association)

#### **Other Healthcare Providers**

AMTA's Find a Massage Therapist (American Massage Therapy Association) Cancer Genetics Services Directory (National Cancer Institute) Find a Diabetes Educator (American Association of Diabetes Educators) Find a Genetic Counselor (National Society of Genetic Counselors) Find a Midwife (American College of Nurse-Midwives) Find a Nurse Practitioner (American Academy of Nurse Practitioners) Find a Physical Therapist (American Physical Therapy Association) Find a Professional: Online Directory of Audiology and Speech-Language Pathology Programs (American Speech-Language-Hearing Association) Find a Registered Dietitian (Academy of Nutrition and Dietetics) Find a Therapist (Anxiety Disorders Association of America) Find an Audiologist (American Academy of Audiology) Manual Lymphatic Drainage Therapists (National Lymphedema Network) National Register of Health Service Providers in Psychology (National Register of Health Service Providers in Psychology) NCCAOM: Find Nationally Certified Practitioners (National Certification Commission for Acupuncture and Oriental Medicine) Search for an Emergency Contraception Provider in the United States (Princeton University, Office of Population Research)

## Hospitals and Clinics--Specialized

Accredited Birth Centers (Commission for the Accreditation of Birth Centers) Alzheimer's Disease Research Centers (National Institute on Aging) Cystic Fibrosis Foundation: Find a Chapter (Cystic Fibrosis Foundation) Cystic Fibrosis Foundation: Find an Accredited Care Center (Cystic Fibrosis Foundation) Dialysis Facility Compare (Centers for Medicare & Medicaid Services) FDA Certified Mammography Facilities (Food and Drug Administration) Find a Free Clinic (National Association of Free Clinics) Find an Indian Health Service Facility (Indian Health Service) Find Treatment Centers (American Cancer Society) Genetics Clinic Directory Search (University of Washington) Locate a Sleep Center in the United States by Zip Code (American Academy of Sleep Medicine) MDA ALS Centers (Muscular Dystrophy Association) Mental Health Services Locator (Substance Abuse and Mental Health Services Administration) NCI Designated Cancer Centers (National Cancer Institute) Neurofibromatosis Specialists (Children's Tumor Foundation) Post-Polio Directory 2011: Post-Polio Clinics, Health Professionals, Support Groups (Post-Polio Health International including International Ventilator Users Network) Spina Bifida Clinic Directory (Spina Bifida Association of America) Substance Abuse Treatment Facility Locator (Substance Abuse and Mental Health Services Administration) Transplant Center Search Form (BMT InfoNet) U.S. NMDP Transplant Centers (National Marrow Donor Program) VA Health Care Facilities Locator & Directory (Veterans Health Administration) Where to Donate Blood (NABB) Where to Donate Cord Blood (National Marrow Donor Program)

#### Other Healthcare Facilities and Services

Alzheimer's Disease Resource Locator (Fisher Center for Alzheimer's Research Foundation) American College of Radiology Accredited Facility Search (American College of Radiology) APA District Branch / State Association Directory (American Psychiatric Association) Directory of Organizations (Deafness and Communication Disorders) (National Institute on Deafness and Other Communication Disorders) Dog Guide Schools in the United States (American Foundation for the Blind) Eldercare Locator (Dept. of Health and Human Services) Find a Hospice or Palliative Care Program (National Hospice and Palliative Care Organization) Find Services (for People with Vision Loss) (American Foundation for the Blind) Find Urgent Care Centers by State (Urgent Care Association of America) Genetic Testing Laboratory Directory (University of Washington) Home Health Compare (Centers for Medicare & Medicaid Services) Muscular Dystrophy Association Clinics and Services (Muscular Dystrophy Association) National Foster Care and Adoption Directory Search (Children's Bureau) Nursing Home Compare (Centers for Medicare & Medicaid Services) Organizations That Offer Support Services (National Cancer Institute) Poison Control Centers (American Association of Poison Control Centers) Resources and Information for Parents about Braille (American Foundation for the Blind) State-Based Physical Activity Program Directory (Centers for Disease Control and Prevention) TSA Chapters in the USA (Tourette Syndrome Association) Violence against Women: Resources by State (Dept. of Health and Human Services, Office on Women's Health) Where to Find Hair Loss Accessories and Breast Cancer Products (American Cancer Society)

**SOURCE**: MedlinePlus provides links to directories to help you find libraries, health professionals, services and facilities. National Library of Medicine (NLM) does not endorse or recommend the organizations that produce these directories, nor the individuals or organizations that are included in the directories.

# V. Detail Exhibits

[VVV Consultants LLC]

# Patient Origin and Access

[VVV Consultants LLC]



Patient Origin by Region - Inpatient
Marion, MO Residents Treated in HIDI Reporting Area
Federal Fiscal Year: 2013
Kansas Discharge Data Available From 2011 Q 1 through 2016 Q 1

		otal narges		liatric 0 - 17	Age 1	8 - 44		Adult Med 45 - 64		ical 35 - 74	Age	75+	Psvo	hiatric	Obs	tetric	New	born	
Hospital	Cases	%	Cases	%	Cases	%	Cases	%	Cases	%	Cases	%	Cases	%	Cases	%	Cases	%	Surg %
Hannibal Regional Hospital - Hannibal, MO	2,589	59.2%	51	2.0%	194	7.5%	578	22.3%	395	15.3%	688	26.6%	17	0.7%	345	13.3%	321	12.4%	23.2%
Blessing Hospital - Quincy, IL	761	17.4%	19	2.5%	53	7.0%	131	17.2%	89	11.7%	176	23.1%	167	21.9%	65	8.5%	61	8.0%	18.7%
University Hospital and Clinics - Columbia, MO	255	5.8%	16	6.3%	49	19.2%	82	32.2%	39	15.3%	25	9.8%	32	12.5%	6	2.4%	6	2.4%	50.2%
Barnes-Jewish Hospital - St. Louis, MO	173	4.0%	1	0.6%	39	22.5%	64	37.0%	31	17.9%	26	15.0%	3	1.7%	4	2.3%	5	2.9%	46.2%
Boone Hospital Center - Columbia, MO	98	2.2%	0		5	5.1%	34	34.7%	32	32.7%	20	20.4%	1	1.0%	3	3.1%	3	3.1%	76.5%
St. Alexius Hospital, Broadway Campus - St. Louis, MO	97	2.2%	0		4	4.1%	9	9.3%	1	1.0%	0		83	85.6%	0		0		6.2%
St. Louis Children's Hospital - St. Louis, MO	46	1,1%	45	97.8%	1	2.2%	0		0		0		0		0		0		28.3%
Missouri Residents/Other Illinois Hospitals	31	0.7%	1	3.2%	4	12.9%	9	29.0%	1	3.2%	4	12.9%	7	22.6%	2	6.5%	3	9.7%	35.5%
Moberly Regional Medical Center - Moberly, MO	28	0.6%	0		0		0		1	3.6%	1	3.6%	26	92.9%	0		0		7.1%
Howard A. Rusk Rehabilitation Center - Columbia, MO	28	0.6%	1	3.6%	5	17.9%	9	32.1%	5	17.9%	8	28.6%	0		0		0		
SSM Health Cardinal Glennon Children's Hospital - St. Louis, MO	26	0.6%	25	96.2%	1	3.8%	0		0		0		0		0		0		42.3%
Mercy Hospital St. Louis - St. Louis, MO	20	0.5%	3	15.0%	3	15.0%	1	5.0%	3	15.0%	7	35.0%	-1	5.0%	1.	5.0%	1	5.0%	55.0%
Lakeland Behavioral Health System - Springfield, MO	16	0.4%	0		0		0		0		0		16	100.0%	0		0		
Missouri Baptist Medical Center - St. Louis, MO	15	0.3%	0		3	20.0%	3	20.0%	3	20.0%	0		0		3	20.0%	3	20.0%	26.7%
SSM Health St. Louis University Hospital - St. Louis, MO	14	0.3%	0		3	21.4%	4	28.6%	0		1	7.1%	6	42.9%	0		0		14.3%
CenterPointe Hospital - St. Charles, MO	14	0.3%	0		0		0		0		0		14	100.0%	0		0		
Fulton Medical Center - Fulton, MO	13	0.3%	0		0		- 1	7.7%	0		2	15.4%	10	76.9%	0		0		
SSM Health DePaul Hospital - St. Louis - Bridgeton, MO	13	0.3%	0		3	23.1%	1	7.7%	0		0		9	69.2%	0		0		23.1%
St. Anthony's Medical Center - St. Louis, MO	12	0.3%	0		0		1	8.3%	3	25.0%	1	8.3%	7	58.3%	0		0		16.7%
SSM Health St. Mary's Hospital -	10	0.2%	0		0		0		0		0		10	100.0%	0		0		



Patient Origin by Region - Inpatient
Marion, MO Residents Treated in HIDI Reporting Area
Federal Fiscal Year: 2013
Kansas Discharge Data Available From 2011 Q 1 through 2016 Q 1

		Total		iatric				Adult Med											
	Disc	harges	Age 0	17	Age 1	8 - 44	Age 4	15 - 64	Age (	35 - 74	Age	75+	Psyc	hiatric	Obs	tetric	New	born	
Hospital	Cases	%	Cases	%	Cases	%	Cases	%	Cases	%	Cases	%	Cases	%	Cases	%	Cases	%	Surg %
Jefferson City, MO																			10 700
The Rehabilitation Institute of St. Louis - St. Louis, MO	10	0.2%	0		0		7	70.0%	2	20.0%	1	10.0%	0		0		0		
SSM Health St. Mary's Hospital - Audrain - Mexico, MO	.9	0.2%	0		1	11.1%	3	33.3%	2	22.2%	3	33.3%	0		0		0		55.6%
SSM Health St. Joseph Hospital - St. Charles, MO	8	0.2%	0		1	12.5%	2	25.0%	0		0		5	62.5%	0		0		25.0%
Putnam County Memorial Hospital - Unionville, MO	7	0.2%	0		0		0		0		0		7	100.0%	0		0		
Barnes-Jewish West County Hospital - St. Louis, MO	7	0.2%	0		3	42.9%	2	28.6%	1	14.3%	1	14.3%	0		0		0		71.4%
Missouri Residents/Kentucky Hospitals	6	0.1%	0		4	66.7%	2	33.3%	0		0		0		0		0		66.7%
Landmark Hospital of Columbia - Columbia, MO	6	0.1%	0		-1	16.7%	3	50.0%	1	16.7%	1	16.7%	.0		0		0		
SSM Health St. Mary's Hospital - St. Louis - Richmond Heights, MO	6	0.1%	0		2	33.3%	0		1	16.7%	0		1	16.7%	1	16.7%		16.7%	33.3%
St. Luke's Hospital - Chesterfield, MO	6	0.1%	0		2	33.3%	4	66.7%	0		0		0		0		0	/	33.3%
Other Hospitals	47	1.1%	2	4.3%	8	17.0%	13	27.7%	7	14.9%	7	14.9%	6	12.8%	2	4.3%	2	4.3%	29.8%
Hospital Total	4,371	100.0%	164	3.8%	389	8.9%	963	22.0%	617	14.1%	972	22.2%	428	9.8%	432	9.9%	406	9.3%	25.7%



Patient Origin by Region - Inpatient
Marion, MO Residents Treated in HIDI Reporting Area
Federal Fiscal Year: 2014
Kansas Discharge Data Available From 2011 Q 1 through 2016 Q 1

		otal		diatric				Adult Med											
		harges		0 - 17	1	8 - 44		15 - 64		35 - 74		75+	1	chiatric		tetric	1	born	in an
Hospital	Cases	%	Cases	%	Cases	%	Cases	%	Cases	%	Cases	%	Cases	%	Cases	%	Cases	%	Surg %
Hannibal Regional Hospital - Hannibal, MO	2,539	58.3%	46	1.8%	180	7.1%	581	22.9%	397	15.6%	694	27.3%	16	0.6%	324	12.8%	301	11.9%	19.9%
Blessing Hospital - Quincy, IL	738	17.0%	20	2.7%	87	11.8%	122	16.5%	113	15.3%	129	17.5%	150	20.3%	59	8.0%	58	7.9%	17.1%
University Hospital and Clinics - Columbia, MO	320	7.4%	20	6.2%	77	24.1%	98	30.6%	32	10.0%	28	8.8%	39	12.2%	16	5.0%	10	3.1%	44.7%
Barnes-Jewish Hospital - St. Louis, MO	178	4.1%	0		26	14.6%	82	46.1%	28	15.7%	28	15.7%	5	2.8%	7	3.9%	2	1.1%	37.1%
Boone Hospital Center - Columbia, MO	82	1.9%	.0		7	8.5%	37	45.1%	22	26.8%	16	19.5%	0		0		0		70.7%
St. Alexius Hospital, Broadway Campus - St. Louis, MO	80	1.8%	0		6	7.5%	3	3.8%	0		0		71	88.8%	0		0		3.8%
St. Louis Children's Hospital - St. Louis, MO	34	0.8%	33	97,1%	1	2.9%	0		0		0		0		0		0		32.4%
CenterPointe Hospital - St. Charles, MO	33	0.8%	0		0		0		0		0		33	100.0%	0		0		
SSM Health Cardinal Glennon Children's Hospital - St. Louis, MO	31	0.7%	31	100.0%	0		0		0		0		0		0		0		16.1%
Putnam County Memorial Hospital - Unionville, MO	30	0.7%	.0		0		0		0		0		30	100.0%	0		0		
SSM Health St. Mary's Hospital - Jefferson City, MO	28	0.6%	0		0		0		0		0		28	100.0%	0		0		
SSM Health St. Joseph Hospital - St. Charles, MO	28	0.6%	0		1	3.6%	1	3.6%	1	3.6%	0		25	89.3%	0		0		3.6%
Missouri Residents/Other Illinois Hospitals	22	0.5%	2	9.1%	2	9.1%	4	18.2%	2	9.1%	8	36.4%	3	13.6%	- 1	4.5%	.0		45.5%
Moberly Regional Medical Center - Moberly, MO	17	0.4%	0		0		0		0		0		17	100.0%	0		0		
Lakeland Behavioral Health System - Springfield, MO	16	0.4%	0		0		0		0		0		16	100.0%	0		.0		
SSM Health St. Mary's Hospital - Audrain - Mexico, MO	15	0.3%	0		0		2	13.3%	5	33.3%	3	20.0%	1	6.7%	2	13.3%	2	13.3%	66.7%
Howard A. Rusk Rehabilitation Center - Columbia, MO	15	0.3%	0	6	3	20.0%	9	60.0%	3	20.0%	0		0		0		0		
Landmark Hospital of Columbia - Columbia, MO	13	0.3%	0		2	15.4%	4	30.8%	3	23.1%	4	30.8%	0		0		0		
Fulton Medical Center - Fulton, MO	12	0.3%	0		0		0		0		4	33.3%	8	66.7%	0		0		
SSM Health DePaul Hospital - St. Louis	12	0.3%	0		1	8.3%	1	8.3%	0		1	8.3%	9	75.0%	0		0		8.3%



Patient Origin by Region - Inpatient
Marion, MO Residents Treated in HIDI Reporting Area
Federal Fiscal Year: 2014
Kansas Discharge Data Available From 2011 Q 1 through 2016 Q 1

	1	Total	Ped	liatric				Adult Med	lical/Surg	ical									
	Disc	harges	Age	0 - 17	Age 1	8 - 44	Age 4	5 - 64	Age 6	5-74	Age	75+	Psyc	hiatric	Obs	tetric	New	born	
Hospital	Cases	%	Cases	%	Cases	%	Cases	%	Cases	%	Cases	%	Cases	%	Cases	%	Cases	%	Surg %
- Bridgeton, MO													-						
SSM Health St. Louis University Hospital - St. Louis, MO	12	0.3%	0		1	8.3%	6	50.0%	0		0		5	41.7%	0		0		8.3%
Mercy Hospital St. Louis - St. Louis, MO	11	0.3%	0		4	36.4%	2	18.2%	1	9.1%	1	9.1%	2	18.2%	-1	9.1%	0		63.6%
Missouri Residents/Minnesota Hospitals	7	0.2%	1.	14.3%	2	28.6%	2	28.6%	2	28.6%	0		0		0		0		57.1%
Heartland Behavioral Health Services - Nevada, MO	6	0.1%	0		0		0		0		0		6	100.0%	0		0		
Barnes-Jewish West County Hospital - St. Louis, MO	6	0.1%	0		2	33.3%	3	50.0%	1	16.7%	0		.0		0		0		100.0%
St. Luke's Hospital - Chesterfield, MO	6	0.1%	1.	16.7%	1	16.7%	2	33.3%	0		0		0		1	16.7%	1	16.7%	50.0%
SSM Health St. Mary's Hospital - St. Louis - Richmond Heights, MO	5	0.1%	0		0		1	20.0%	1	20.0%	0		0		1	20.0%	2	40.0%	
Missouri Baptist Medical Center - St. Louis, MO	5	0.1%	0		1	20.0%	1	20.0%	2	40.0%	1	20.0%	0		0		0		80.0%
Other Hospitals	51	1.2%	0		4	7.8%	16	31.4%	12	23.5%	7	13.7%	8	15.7%	2	3.9%	2	3.9%	29.4%
Hospital Total	4,352	100.0%	154	3.5%	408	9.4%	977	22.4%	625	14.4%	924	21.2%	472	10.8%	414	9.5%	378	8.7%	22.5%



Patient Origin by Region - Inpatient
Marion, MO Residents Treated in HIDI Reporting Area
Federal Fiscal Year; 2015
Kansas Discharge Data Available From 2011 Q 1 through 2016 Q 1

		otal		fiatric 0 - 17	Age 1	8 - 44		Adult Med 5 - 64		ical 55 - 74	Age	75+	Psyn	hiatric	Ohs	tetric	New	horn	
Hospital	Cases	%	Cases	%	Cases	%	Cases	%	Cases	%	Cases	%	Cases	%	Cases	%	Cases	%	Surg %
Hannibal Regional Hospital - Hannibal, MO	2,378	57.4%	.51	2.1%	144	6.1%	512	21.5%	352	14.8%	677	28.5%	3	0.1%	326	13.7%	313	13.2%	18.8%
Blessing Hospital - Quincy, IL	765	18.5%	14	1.8%	72	9.4%	154	20.1%	106	13.9%	141	18.4%	144	18.8%	68	8.9%	66	8.6%	15.9%
University Hospital and Clinics - Columbia, MO	295	7.1%	11	3.7%	57	19.3%	82	27.8%	49	16.6%	42	14.2%	39	13.2%	9	3.1%	6	2.0%	43.1%
Barnes-Jewish Hospital - St. Louis, MO	131	3.2%	0		14	10.7%	45	34.4%	35	26.7%	25	19.1%	2	1.5%	5	3.8%	5	3.8%	47.3%
Boone Hospital Center - Columbia, MO	81	2.0%	0	. (	3	3.7%	25	30.9%	24	29.6%	25	30.9%	0		2	2.5%	2	2.5%	66.7%
St. Alexius Hospital, Broadway Campus - St. Louis, MO	57	1.4%	0		1	1.8%	4	7.0%	3	5.3%	2	3.5%	47	82.5%	0		0		1.8%
SSM Health Cardinal Glennon Children's Hospital - St. Louis, MO	45	1.1%	45	100.0%	-0		0		0		0		0		0.		0		33.3%
St. Louis Children's Hospital - St. Louis, MO	36	0.9%	35	97.2%	1	2.8%	0		0		0		0		0		0		33.3%
Missouri Residents/Other Illinois Hospitals	32	0.8%	2	6.2%	6	18.8%	6	18.8%	5	15.6%	3	9.4%	5	15.6%	3	9.4%	2	6.2%	40.6%
SSM Health St. Joseph Hospital - St. Charles, MO	31	0.7%	1	3.2%	1	3.2%	4	12.9%	1	3.2%	0		24	77.4%	0		0		9.7%
Putnam County Memorial Hospital - Unionville, MO	27	0.7%	0		0		0		0		0		27	100.0%	0		0		
Moberly Regional Medical Center - Moberly, MO	21	0.5%	0		0		0		1	4.8%	1	4.8%	19	90.5%	0		0		
Lakeland Behavioral Health System - Springfield, MO	20	0.5%	0		0		0		0		0		20	100.0%	0		0		
Howard A. Rusk Rehabilitation Center - Columbia, MO	20	0.5%	0		4	20.0%	7	35.0%	5	25.0%	4	20.0%	0		0		0		
CenterPointe Hospital - St. Charles, MO	19	0.5%	0		0		0		0		0		19	100.0%	0		0		
Mercy Hospital St. Louis - St. Louis, MO	18	0.4%	0		5	27.8%	5	27.8%	3	16.7%	1	5.6%	1	5.6%	2	11.1%	1	5.6%	27.8%
Missouri Baptist Medical Center - St. Louis, MO	13	0.3%	0.		0		2	15.4%	8	61.5%	3	23.1%	0		0		0		38.5%
SSM Health DePaul Hospital - St. Louis - Bridgeton, MO	12	0.3%	0		2	16.7%	0		2	16.7%	1	8.3%	7	58.3%	0		0		16.7%
SSM Health St. Mary's Hospital - Jefferson City, MO	-11	0.3%	0		0		0		Ó		0		11	100.0%	0		0		



Patient Origin by Region - Inpatient
Marion, MO Residents Treated in HIDI Reporting Area
Federal Fiscal Year: 2015
Kansas Discharge Data Available From 2011 Q 1 through 2016 Q 1

	7	otal	Ped	iatric				Adult Med	lical/Surg	cal									
	Disc	harges	Age (	0 - 17	Age 1	8 - 44	Age 4	15 - 64	Age 6	5-74	Age	75+	Psyc	hiatric	Obs	stetric	New	vborn	
Hospital	Cases	%	Cases	%	Cases	%	Cases	%	Cases	%	Cases	%	Cases	%	Cases	%	Cases	%	Surg %
SSM Health St. Mary's Hospital - Audrain - Mexico, MO	10	0.2%	0		0		6	60.0%	0		4	40.0%	0		0		0		100.0%
SSM Health St. Louis University Hospital - St. Louis, MO	9	0.2%	0		0		4	44.4%	1	11.1%	2	22.2%	2	22.2%	0		0		11.1%
St. Anthony's Medical Center - St. Louis, MO	7	0.2%	.0		0		0		0		4	57.1%	3	42.9%	0		0		14.3%
SSM Health St. Mary's Hospital - St. Louis - Richmond Heights, MO	7.	0.2%	0		1	14.3%	0		0		0		0		3	42.9%	3	42.9%	14.3%
Northeast Regional Medical Center - Kirksville, MO	6	0.1%	0	٧.	.0		1	16.7%	0		0		0		3	50.0%	2	33.3%	16.7%
The Rehabilitation Institute of St. Louis - St. Louis, MO	6	0.1%	0		0		5	83.3%	0		.1	16.7%	0		0		0		
CoxHealth - Springfield, MO	5	0.1%	0		2	40.0%	1	20.0%	0		0		2	40.0%	0		0		
Mercy Hospital Jefferson - Festus, MO	5	0.1%	0		0		2	40.0%	0		0		3	60.0%	0		0		20.0%
Des Peres Hospital - St. Louis, MO	5	0.1%	0	t on	- 1	20.0%	4	80.0%	0		0		0		0		0		80.0%
Other Hospitals	68	1.6%	3	4.4%	4	5.9%	15	22.1%	15	22.1%	12	17.6%	16	23.5%	1	1.5%	2	2.9%	25.0%
Hospital Total	4 140	100.0%	162	3 0%	318	7 7%	884	21 4%	610	14 7%	948	22 0%	304	9.5%	422	10.2%	402	9.7%	21.8%

## Town Hall Attendees Notes and Feedback

[VVV Consultants LLC]

Hannibal Regional Healt	hcare S	vstem	(Hannihal MO)	Primary Se	rvice Ar	<b>'</b> 22	
CHNA Round #2 Town H		•			I VICE AI	Ca	
IRS Category			Organization	Street	City	Zip	State
Directors or staff of health and human services organizations.	Anderson	Betty	Hannibal Free Clinic	160 Progress Rd	Hannibal	63401	МО
Representatives from businesses - owners/CEOs of large businesses (local or large corporations with local branches.)	Broughton	Barbara	Century 21	3817 McMasters Ave	Hannibal	63401	мо
Representatives from businesses - owners/CEOs of large businesses (local or large corporations with local				3817 McMasters			
branches.)	Broughton	Gary	Century 21	Ave	Hannibal	63401	МО
Physicians/HRHS Board Member.	Bukstein	Michael	Hannibal Clinic	123 Medical Drive	Hannibal	63401	мо
Local clergy and congregational leaders.	Clark	Allen	Hannibal Regional Healthcare System	6500 Hospital Drive	Hannibal	63401	мо
Public safety officials.	Clemens	John	Marion & Ralls County Ambulance Districts	142 Jaycee Dr	Hannibal	63401	МО
Directors or staff of health and human services organizations.	Cooper	Stephanie	Douglass Community Services	711 Grand Ave	Hannibal	63401	МО
Directors or staff of health and human services organizations.	Dryden	Jessie	Common Sense for an Uncommon Bond	5007 Wyanlonda St	Hannibal	63401	МО
Directors or staff of health and human services organizations.	Dugger	Tom	F.A.C.T.	4106 W. Ely Rd	Hannibal	63401	МО
Leaders in other not-for-profit health care organizations	Dunham	Anne	Hannibal Regional Healthcare System	6500 Hospital Drive	Hannibal	63401	мо
Leaders in other not-for-profit health care organizations.	Evans	Jeff	Hannibal Clinic	100 Medical Dr	Hannibal	63401	МО
Public health officials/board members.	Gough	Audrey	Shelby County Health Department	700 E Main PO Box	Shelbyville	63469	мо
Education officials and staff - school superintendents, principals, teachers and school nurses.	Gulick	John	University of Missouri Extension Office	100 S Main St	Palmyra	63461	мо
Local clergy and congregational leaders.	Hampton	Brandon	First Assembly of God	1901 Missouri St	Hannibal	63401	мо

Hannibal Regional Healt CHNA Round #2 Town H		•			rvice A	rea	
IRS Category			Organization	Street	City	Zip	State
			J			•	
Leaders in other not-for-profit health care organizations	Harrington	Wendy	Hannibal Regional Healthcare System	6500 Hospital Drive	Hannibal	63401	мо
Leaders in other not-for-profit health care organizations, such as hospitals, clinics, nursing homes and home-	lana.	D-#-	Hannibal Regional	6500 Hospital	llannih al	50404	
based and community-based services.	Jones	Patty	Healthcare System	Drive	Hannibal	63401	MO
Leaders in other not-for-profit health care organizations.	Leverenz	Julie	Hannibal Regional Healthcare System	6500 Hospital Drive	Hannibal	63401	мо
Leaders in other not-for-profit health care organizations.	McVicker	Paul	Hannibal Regional Healthcare System	6500 Hospital Drive	Hannibal	63401	мо
Public safety officials.	Miller	George	Marion & Ralls County Ambulance Districts	142 Jaycee Dr	Hannibal	63401	мо
Local clergy and congregational leaders.	Miller	Michael	Hannibal Regional Healthcare System	6500 Hospital Drive	Hannibal	63401	мо
Local clergy and congregational leaders.	Mitchell	Victoria	Hannibal Regional Healthcare System	214 N 4th	Hannibal	63401	МО
Public safety officials.	Murfin	Eric	Marion & Ralls County Ambulance Districts	142 Jaycee Dr	Hannibal	63401	мо
Public safety officials.	Nemes	John	Marion & Ralls County Ambulance Districts	2333 Palmyra Rd	Hannibal	63401	МО
Leaders in other not-for-profit health care organizations.	Nemes	Mark	Hannibal Regional Healthcare System	6500 Hospital Drive	Hannibal	63401	МО
Local clergy and congregational leaders.	Pashia	Ronald	God's Harvesters Inc	PO Box 922	Hannibal	63401	мо
Leaders in other not-for-profit health care organizations.	Polley	Tim	Hannibal Regional Healthcare System	6500 Hospital Drive	Hannibal	63401	мо
Leaders in other not-for-profit health care organizations.	Prater	Judy	Pike County Memorial Hospital	2305 Georgia St	Louisiana	63353	мо
Leaders in other not-for-profit health care organizations.	Schipper	Leah	Hannibal Regional Healthcare System	6500 Hospital Drive	Hannibal	63401	мо

IRS Category	Last Name	First Name	Organization	Street	City	Zip	State
Leaders in other not-for-profit health care organizations.	Schwend	Andrew	Preferred/Clarity Healthcare	141 Communication Dr	Hannibal	63401	МО
Political, appointed and elected officials.	Shumake	Lindell	District 6	1101 Central Ave	Hannibal	63401	МО
Leaders in other not-for-profit health care organizations.	Thomas	John	Clarity Healthcare	141 Communication Dr	Hannibal	63401	МО
Local clergy and congregational leaders.	Vaughn	Larry	Hannibal Regional Healthcare System	4 Patricia Lane	Hannibal	63401	МО
Leaders in other not-for-profit health care organizations.	Wosman	Amanda	Hannibal Regional Healthcare System	6500 Hospital Drive	Hannibal	63401	МО
Health insurers.	Zanger	Clare	Trust GDC Insurance Services	123 N 6th St	Hannibal	63401	мо

## Hannibal Regional Healthcare System (Primary Service Area) - Community Health Needs Assessment Meeting

6.16.16 N=34

#### **Community Members Present:**

- Parents
- Those working with the uninsured
- Foundations
- Ambulance district
- Providers
- Nursing homes
- Fitness centers
- Marion, Pike, Shelby and Ralls County representation
- Missouri State Representative
- Farmers

#### TAB 1: Demographic Profile

- Veterans going to Kirksville or Columbia for care
- Community doesn't perceive themselves to be as active in politics as they should be

#### TAB 2: Economic/Business Profile

• "In Lewis County, 60% of the residents used to commute"

#### TAB 3: Educational Profile

• "Some of the food programs in the schools are not enough"

#### TAB 6: Behavioral Profile

• "There isn't a low drinking rate in the community anymore"

#### TAB 9: Mortality Profile

"The suicide rate is not right"

#### TAB 10: Preventive Quality Measures Profile

• "We don't think mammographies are being tracked correctly"

#### Impacting Health in our Community:

- The election
- Recruited physicians
- Insurance carriers pulling out of the marketplace (United, Coventry)

#### STRENGTHS:

- Increasing collaboration between community health partners
- YMCA's outreach programs

- Orthopedics
- · Securing Federal and State funding
- Availability of technology in the hospitals
- Breastfeeding program
- Comprehensive Cancer care
- Increased providers in our community
- Douglass Community Services
- Opportunity to train nurses
- Increasing capacity for dentistry
- Diversified coalition building
- Ambulance service
- Hannibal police department going through special needs training
- Mental Health First Aid
- Chiropractors
- Smoke free businesses in Hannibal
- Strong public health department

#### WEAKNESSES:

- Obesity (nutrition/fitness)
- Healthcare transportation
- · Cost of healthcare services
- Patient accountability/education
- Dental services education
- Rural primary care
- Access to specialty care
- Senior care
- Substance abuse (heroin, meth, rx)
- Health information technology collaboration
- Preventive health
- Awareness of healthcare services
- Cancer screenings
- Access to mental health (diagnosis, placement, follow-up)
- Uninsured/under-insured
- Provider collaboration
- Out-of-wedlock births

	Community Health  Hannibal Regional Healthcare Syste		
			PSA - Strengths (White Cards) N=
	Today: What are the strengths of our community that		Today: What are the strengths of our community that
	contribute to health?	#	contribute to health?
1	Preventable	48	Regional healthcare system with newer, modern facilities
	Options for low-income/uninsured		Technology
$\vdash$	Exercise is free- push-ups, etc.		Services available, not access
			Diversified strategy to address multiple needs at
	Education is free- library		once- coalition and communication among
4			organizations is vastly improving
5	HRHS patient experience scores	52	Sodalis Nature Trail
	Improved access to mental health services (clarity, free clinic, ERE)	53	Community support
7	Improved access to dental health	54	Walkway
	Securing funding to improve access to health		,
	services	55	Health education
9	Mobile health services/i.e. dental in schools	56	Bringing in new providers
	Not for profits assistance with health and wellness: United Way-Douglass, Salvation Army, service clubs, YMCA-youth and adult programs, free clinic	57	Working on patient centered care
11	Cancer care	58	MH collaborative
12	Outpatient care (ambulatory)	59	Cancer center in community
			HRHS works in community organizations for
	Choices of providers		services
	Breadth of services available		Providers
$\vdash$	Provider commitment to community	62	Healthcare- increased physicians to choose from
	Free health promotion programs such as mental		
	health first aid, extension office, diabetes self- management classes, etc.	63	Screening opportunities
	Many health and exercise awareness programs in	00	Ocieening opportunities
	community	64	Cancer treatment
	Strong values and compassionate		Orthopedics
	Close knit/capable		Nurses training opportunities
20	Presence of free clinic for those who qualify		Free clinic
21	Improved cardiac resuscitation	68	Volunteerism
	Expanded Parks and Rec programs for all ages.  New park/trails	69	Nursing home/assisted living
	Breastfeeding supportive OBGYNs/Peds/Hospital- not sure about local WIC office though	70	Chiropractic
	Ambulance/EMT responders and programs		We are having these conversations- an important
	(Cardinal Glennon Assoc.)	71	start
	HPD going through special needs (Autism) trainingmental health	72	We have made improvements w/ the feel of HRHS
	Hannibal schools		
	detection/acknowledgment/education and planning		Clinics
	for those with special needs	73	
	Partnerships to provide services	74	Hospital
28	Access to specialists	75	Cancer
29	Places to exercise- YMCA/Anytime Fitness (others)	76	Home health
	Availability for healthcare in Marion County- HRH/emergent care/ambulatory clinic/clinic in Walmart	77	Nursing home

	Community Health	Ne	eeds Assessment
	Hannibal Regional Healthcare Syste		
#	Today: What are the strengths of our community that contribute to health?	#	Today: What are the strengths of our community that contribute to health?
	Various outdoor activities encouraging physical		
31	activity- "Get up, Get active"		Orthopedics
32	Anytime Fitness	79	YMCA
33	Hospital care	80	Overall healthcare provided, cancer treatment, orthopedics
34	Preferred family services	81	Excellent hospital, positive patient experiences
35	Local hospital- critical access	82	Free clinic
36	Rural health clinic- NPs	83	Volunteerism
37	Local YMCA and outreach programs	84	Home health
38	Strong foundation	85	Increased public education
39	Active community leaders	86	Improved cardiac resuscitation
40	Emergency providers- ambulance	87	Close knit, highly capable community
41	Ministerial	88	Strategic location in NE Missouri
42	Rural community	89	Strong values including compassion
43	Smoke free in Hannibal	90	Community Heads only CPR
44	School health	91	Access to two health facilities
45	Department of health	92	Top notch ambulance
46	Network of resource providers- CHART, Living Better	93	Access to two different air ambulance services
47	BIG (HRHS) is inclusive of smaller players in the region	94	Strong values

	Community Health	Ne	eds Assessment
	Hannibal Regional Healthcare System	n PS	A - Weakness (Color Cards) N=34
	Today: What are the weaknesses of our community		Today: What are the weaknesses of our community
#	that contribute to health?	#	that contribute to health?
1	Access to mental health providers	_	Mental health/substance abuse
	Dental services	58	Rural healthcare physicians
3	Vocational training		Need more mental health beds
	Nursing homes- care, cleanliness (senior care)	60	Mental health services
5	Mental health practices/clinics- PTSD, combat Vets	61	Access to care
6	Drugs/substance abuse is high	62	Insurance coverage
	Mental health data/care is low	63	More primary care physicians in outlying areas
	Economics/jobs are low- causes depression and		
8	anxiety	64	More mental health providers
9	War over 14 years in our country	65	Improve sidewalks/walkways in Hannibal
	More Medicaid providers	66	New mental health hospital coming in Columbia
	Access for individuals that have no insurance	67	Mental health, access to mental healthcare- beds
	Transportation access	68	Dental health
	Increased access to better nutrition for special		
	populations	69	Access to care/transportation to it in rural areas
14	Teen drug use	70	Community alignment
15	Diet education	71	Mental health
16	Exercise opportunities	72	Health education (out to communities)
			Connect resources (companies, walkways,
17	Suicide, especially with youth	73	exercises)
18	Quality	74	Election
19	Mental health	75	New physicians
20	Dentists	76	Insurance pulling out
21	Insurance reform		Drug problems
22	Providers working together	78	Suicides
23	Mental health services	79	Out of wedlock births
	Affordable Care Act		Mental and behavioral health- more providers and
24	Affordable Care Act	80	inpatient centers
	Min information		Better location or additional location for free/low
25	Mis-information	81	cost care
	Disconnect of preventive health with other health		
	issues	82	Behavioral health
	Pregnant mothers under 20 with no insurance or		
	access to a doctor	83	Palliative care
	Obesity		Drug abuse
	Substance abuse, including alcohol in teens		Election
30	Mental healthcare	86	New physicians
	Need to change perspective related to resolutions		
	for improving quality of health to shift focus towards		
	preventive health (i.e. 80-90% of serotonin		
	produced in gut- mental health tied to		
	food/nutrition)		Insurance carriers pulling out
	Water quality- beer is safer than water		Mental or behavior treatment
33	Mental health- data		Agencies helping or enabling
	Sensitivity/awareness- education campaign	90	Education in schools
	Nutrition in nursing homes is deplorable	91	Preventive health
36	Hospital poaching physicians from clinic	92	Reduced length of stay in emergency
	Physicians leaving the community due to		
	relationships- one cardiologist already left, our		
37	surgeon and our OB may leave	93	Overtly address obesity

	Community Health Needs Assessment					
Hannibal Regional Healthcare System PSA - Weakness (Color Cards) N=34						
	Today: What are the weaknesses of our community		Today: What are the weaknesses of our community			
#	that contribute to health?	#	that contribute to health?			
	Access for uninsured		Better conduction/collaboration between pre and post-acute providers (physician offices)			
39	Coordination among providers	95	Crisis mental health services			
40	Reduce destructive competition		Collaboration and coordination of health services (i.e. HIT)			
41	Health literacy of population	97	Public transportation needed			
42	Listen to the community regarding needs	98	CPR education in schools- as of August 28th law in effect that seniors have to have completed CPR and basic first aid			
	Cost of services		Access/diagnosis/placement for mental health			
		- 00	/ toocss/ diagnosis/ placement for mental health			
	Need a way (on a grand scale) to make all programs promoted in an effective way	100	Cancer screenings			
	Weekend healthcare coverage		Improve stroke and cardiac education			
	Alcohol and drug abuse programs		More public education/awareness			
	Children living in poverty		Community health wellness			
	How many kids are coach-surfing		CPR requirement for schools			
	Election		Better public education			
50	Dental care (preventive)	106	Increased communication between agencies			
	Adequate food for children	107	Inter-agency cooperation towards common goals			
	Exercise facility for low income	108	Community-based education			
53	Veteran education		Health screenings			
54	Out-of-wedlock births	-	Mental health services			
	Heart disease/chronic diseases	111	Community transportation			
56	Obesity					



[VVV Consultants LLC]

# HRHS asks public to participate in Community Health Needs Assessment survey

Over the next three months, Hannibal Regional Healthcare System will be updating the 2013 Community Health Needs Assessment (CHNA).

Posted May. 24, 2016 at 10:38 AM

#### HANNIBAL

Over the next three months, Hannibal Regional Healthcare System will be updating the 2013 Community Health Needs Assessment (CHNA). This assessment update is a follow-up to meet final IRS regulations released on Jan. 2, 2015, requiring all 501(c)(3) hospitals to conduct a community health needs assessment and adopt an implementation strategy at least once every three years.

The goal of this assessment update is to understand the progress made in addressing community health needs cited in the 2013 CHNA report and to collect up-to-date community health perceptions and needs. To start this work, a short online community survey has been developed: https://www.surveymonkey.com/r/HRHS2016

All community residents and healthcare leaders are encouraged to complete the 2016 CHNA Round #2 Online Survey by Thursday, June 2, and to attend the upcoming scheduled Town Hall on Thursday, June 16, from 11:30 a.m. to 1 p.m. at the Shirley Bomar Community Center in Hannibal. Lunch will be provided.

"We hope that the community and health professionals will take advantage of this opportunity to provide input into the future of healthcare delivery in our community," Tim Polley, Vice President of Business Development, said.

Vince Vandehaar, MBA (VVV Consultants LLC, an independent research firm from Olathe, Kansas) has been retained to conduct this CHNA research. If you have any questions about project, please contact Amanda Wosman at 573-629-3346.

From: Tim Polley, Vice President of Business Development

Date: April 2016

To: Community Leaders, Providers and Hospital Board and Staff

Subject: CHNA Round #2 Online Survey 2016

Hannibal Regional Healthcare System is partnering with other community health providers to update the 2013 Community Health Needs Assessment. (Note: This assessment update is a follow-up to meet final IRS regulations released on 01/02/2015, requiring all 501(c) (3) hospitals to conduct a Community Health Needs Assessment and adopt an implementation strategy at least once every three years.)

Your feedback and suggestions regarding community health delivery are very important to collect; in order to complete our 2016 Community Health Needs Assessment and implementation plan.

To accomplish this work, a short online survey has been developed: <a href="https://www.surveymonkey.com/r/HRHS2016">https://www.surveymonkey.com/r/HRHS2016</a>

The CHNA Round #2 Online Survey due date is June 2, 2016. All responses are confidential. Thank you in advance for your time and support in participating with this important request.

Also, please hold **Thursday**, **June 16**<sup>th</sup> **to attend the CHNA Round #2 Town Hall** from 11:30-1pm at the Shirley Bomar Community Center in Hannibal. A light lunch will be provided.

Sincerely,

Tim Polley
Vice President of Business Development

## Press Release #2

# **COMMUNITY CALENDAR: Public Invited to Attend Hannibal Regional Healthcare System Town Hall to Improve Healthcare**

**WHAT:** Hannibal Regional Healthcare System will host a town hall meeting to gather the public's input about identifying unmet community health needs and improving the delivery of healthcare in Hannibal Regional Healthcare System's primary service area. A light lunch will be provided.

**WHO:** All members of the community interested in the future of healthcare delivery are invited to attend. Vince Vandehaar of VVV Consultants LLC from Olathe, Kansas, will facilitate the meeting.

**WHEN:** Thursday, June 16 from 11:30-1:00p.m.

WHERE: Shirley R. Bomar Community Center in Hannibal

**HOW:** RSVP by contacting Amanda Wosman at 573-629-3346

Date: May 2016

Dear Community Member,

You may have heard that Hannibal Regional Healthcare System is partnering with other healthcare providers to perform a Community Health Needs Assessment. We need your input on the current state of health delivery in our community and your thoughts on the most important health needs that our community needs to address.

On Thursday, June 16, you are invited to attend a Hannibal Regional Healthcare System (Primary Service Area) Town Hall meeting. We have retained the services of Vince Vandehaar and VVV Consultants LLC from Olathe, KS, to facilitate this meeting and prepare our report.

Your input is valuable, and will be incorporated into our final report. Please join us on **Thursday, June 16 from 11:30-1:00p.m**. at the Shirley R. Bomar Community Center in Hannibal. A light lunch will be served starting at 11:30a.m.

We look forward to seeing you at the Town Hall meeting, and appreciate your input.

Sincerely,

Tim Polley Vice President of Business Development



Over the next three months, Hannibal Regional Healthcare System, and Community Partners, will be updating the 2013 Community Health Needs Assessment (CHNA). The goal of this assessment update is to understand progress in addressing community health needs cited in the 2013 CHNA report and to collect up-to-date community health perceptions and needs.

Visit

# https://www.surveymonkey.com/r/HRHS2016

online by June 2, 2016 to participate

This assessment update is a follow-up to meet final IRS regulations released on 01/02/2015, requiring all 501(c) (3) hospitals to conduct a Community Health Needs Assessment and adopt an implementation strategy at least once every three years.

Please also join us for a Town Hall Meeting on Thursday, June 16, 2016 at the Shirley R. Bomar Community Center in Hannibal from 11: 30 a.m. - 1:00 p.m.

For more information contact Amanda Wosman at 573-629-3346.





This assessment update is a follow-up to meet final IRS regulations released on 01/02/2015, requiring all 501(c) (3) hospitals to conduct a Community Health Needs Assessment and adopt an implementation strategy at least once every three years.

Please join us for a Town Hall Meeting on Thursday, June 16, 2016 at the Shirley R. Bomar Community Center in Hannibal from 11: 30 a.m. - 1:00 p.m.

For more information contact Amanda Wosman at 573-629-3346.





Over the next three months, Hannibal Regional Healthcare System will be updating the 2013 Community Health Needs Assessment (CHNA). The goal of this assessment update is to understand progress in addressing community health needs cited in the 2013 CHNA report and to collect up-to-date community health perceptions and needs.

Visit

https://www.surveymonkey.com/r/HRHS2016

by June 2, 2016 to participate



# Community Health Needs Assessment

This assessment update is a follow-up to meet final IRS regulations released on 01/02/2015, requiring all 501(c) (3) hospitals to conduct a Community Health Needs Assessment and adopt an implementation strategy at least once every three years.

Visit https://www.surveymonkey.com/r/HRHS2016 by June 2, 2016 to participate in the survey.

Please join us for a Town Hall Meeting on Thursday, June 16, 2016 at the Shirley R. Bomar Community Center in Hannibal from 11: 30 am - 1:00 pm.

For more information contact Amanda Wosman at 573-629-3346.



Dear,

Hannibal Regional Healthcare System held a Community Health Need Assessment (CHNA) Round #2 Town Hall meeting on June 16, 2016. During this Town Hall session, a list of community health needs were discussed and prioritized as listed below.

	Hannibal Regional Healthcare System - Primary Service Area  Counties: Marion, Lewis, Monroe, Pike, Ralls and Shelby (41 Attendees, 124 Vo				
#	Health Needs to Change and/or Improve				
1	Mental Health Services (Diagnosis / Placement / Follow-Up)				
2	Substance Abuse (Heroin, Meth, Rx)				
3	Insurance Coverage - Uninsured / Under-insured				
4	Patient Health Education and Accountability				
5	Obesity (Nutrition / Fitness)				
6	Cost of Healthcare Services				
7	Preventive (Wellness) Health				
8	Provider Collaboration within PSA				

Now, we need to take a second step to develop an implementation plan to address each community health need cited. HRHS values your input as a community health stakeholder and want to invite you to a <u>working lunch meeting</u> to gather community health improvement ideas. Please note that during this meeting, we will review the list of community health needs, assign leaders and then brainstorm how we will address each of these issues. The details of the meeting are as follows:

Date: Wednesday August 10<sup>th</sup>, 2016

Time: 11:30 – 1:00 p.m.

Location: HRHS Board Room (3<sup>rd</sup> floor of Hannibal Regional Medical Building)

Please R.S.V.P. to Leah Schipper at 573-406-1605 or <a href="leah.schipper@hrhonline.org">leah.schipper@hrhonline.org</a> regarding your attendance. Thank you for your continued support as we complete our Community Health Needs Assessment work for Round #2. We truly appreciate your time and energy.

Sincerely,

Tim Polley Vice President, Business Development

## Detail Primary Research Primary Service Area

[VVV Consultants LLC]

# Community Health Needs Assessment Round #2 Community Feedback

## **Methodology**

A community feedback survey was created on behalf of the CHNA client to gather primary service area stakeholder feedback on health perception and progress in addressing previous CHNA community needs. All community residents were encouraged to take the survey online by entering the following address into their personal browser:

https://www.surveymonkey.com/r/HRHS2016.

In addition, an invite letter was sent to all primary service area stakeholders (i.e. Schools, County, City, Clergy, Public Health Leaders).

Below is a summary of public response:

Hannibal Regional Healthcare System (Primary S	ervice Area) - Hann	ibal, MO N=181
12. For reporting purposes, are you involved in or are you a?	Option C Stakeholders Round #2 Bottom 2 Boxes	HRHS PSA N=181
Board Member	4.4%	6.6%
Business / Merchant	5.6%	4.3%
Case Manager / Discharge	0.7%	0.7%
Civic Club / Chamber	4.6%	5.9%
Charitable Foundation	2.5%	3.3%
Clergy / Congregational Leader	1.2%	1.3%
College / University	2.4%	3.0%
Consumer Advocate	1.3%	2.0%
Consumers of Health Care	8.7%	11.8%
Dentist	0.2%	0.0%
Economic Development	1.3%	1.0%
Education Official / Teacher	4.5%	4.9%
Elected Official (City / County)	1.5%	1.0%
EMS / Emergency	1.5%	0.3%
Farmer / Rancher	3.9%	3.9%
Health Department	1.8%	1.6%
Hospital	11.6%	3.6%
Housing / Builder	0.4%	0.0%
Insurance	0.9%	1.0%
Labor	1.2%	0.0%
Law Enforcement	0.6%	0.7%
Low Income / Free Clinics	0.7%	1.3%
Mental Health	1.5%	2.6%
Nursing	8.4%	8.2%
Other Health Professional	6.3%	5.2%
Parent / Caregiver	10.5%	8.5%
Pharmacy	0.5%	0.0%
Physician (MD / DO)	0.9%	3.0%
Physician Clinic	1.4%	2.0%
Press (Paper, TV, Radio)	0.4%	0.7%
Senior Care / Nursing Home	1.4%	2.0%
Social Worker	1.0%	1.3%
Veteran	1.8%	1.3%
Welfare / Social Service	0.8%	1.6%
Other (please note below)	3.8%	5.6%
TOTAL	100.0%	100.0%

	KEY - CHNA Open End Comments						
CODE	Physician Specialty		CODE	Physician Specialty			
ALLER	Allergy/immunology		ONC	Oncology/Radiation Oncology			
AES	Anesthesia/Pain		ОРТН	Ophthalmology			
CARD	Cardiology		ORTH	Orthopedics			
DERM	Dermatology		ENT	Otolaryngology (ENT)			
EMER	Emergency		PATA	Pathology			
ENDO	Endocrinology		PEDS	Pediatrics			
FP	Family Practice (General)		PHY	Physical Medicine/Rehabilitation			
GAS	Gastroenterology		PLAS	Plastic/Reconstructive			
SUR	General Surgery		PSY	Psychiatry			
GER	Gerontology		PUL	Pulmonary			
HEM	Hematology		RAD	Radiology			
IFD	Infectious Diseases		RHE	Rheumatology			
IM	Internal Medicine		VAST	Thoracic/Cardiovascular/Vascular			
NEO	Neonatal/Perinatal		URL	Urology			
NEP	Nephrology		MDLV	Mid-Level			
NEU	Neurology		SURG	Surgery			
NEUS	Neurosurgery		TEL	Telemedicine			
OBG	Obstetrics/Gynecology (Delivery)						

KEY - CHNA Open End Comments						
Code	Healthcare Themes		Code	Healthcare Themes		
VIO	Abuse/Violence		NURSE	More Nurse Availability		
ACC	Access to Care		NEG	Neglect		
AGE	Aging (Senior Care/Assistance)		NH	Nursing Home		
AIR	Air Quality		NUTR	Nutrition		
ALC	Alcohol		OBES	Obesity		
ALT	Alternative Medicine		ORAL	Oral Surgery		
ALZ	Alzheimer's		ORTHD	Orthodontist		
AMB	Ambulance Service		OTHR	Other		
ASLV	Assisted Living		ОР	Outpatient Services/Surgeries		
AUD	Auditory		OZON	Ozone		
BACK	Back/Spine		PAIN	Pain Management		
BD	Blood Drive		PARK	Parking		
BRST	Breastfeeding		PHAR	Pharmacy		
CANC	Cancer		DOCS	Physicians		
CHEM	Chemotherapy		FLU	Pneumonia / Flu		
KID	Child Care		FOOT	Podiatrist		
CHIR	Chiropractor		POD	Podiatrist		
CHRON	Chronic Diseases		POV	Poverty		
CLIN	Clinics (Walk-In, etc.)		PNEO	Prenatal		

KEY - CHNA Open End Comments								
Code	Healthcare Themes		Code	Healthcare Themes				
СОММ	Communication		PREV	Preventative Healthcare				
CORP	Community Lead Healthcare		PRIM	Primary Care:				
CONF	Confidentiality		PROS	Prostate				
DENT	Dentists		DOH	Public Health Department				
DIAB	Diabetes		QUAL	Quality of care				
DIAL	Dialysis		REC	Recreation				
DUP	Duplication of Services		RESP	Respiratory Disease				
ECON	Economic Development		NO	Response "No Changes," etc.				
EMER	Emergency Room		SANI	Sanitary Facilities				
EMS	EMS		SNUR	School Nurse				
EYE	Eye Doctor/Optometrist		STD	Sexually Transmitted Diseases				
FAC	Facility		SMOK	Smoking				
FAM	Family Planning Services		SS	Social Services				
FEM	Female (OBG)		SPEC	Specialist Physician care				
FINA	Financial Aid		SPEE	Speech Therapy				
FIT	Fitness/Exercise		STRK	Stroke				
ALL	General Healthcare Improvement		DRUG	Substance Abuse (Drugs/Rx)				
GEN	General Practice		SUIC	Suicide				
GOV	Government		TPRG	Teen Pregnancy				
HRT	Heart Care		THY	Thyroid				
HIV	HIV/AIDS		тов	Tobacco Use				
нн	Home Health		TRAN	Transportation				
HSP	Hospice		TRAU	Trauma				
HOSP	Hospital		TRAV	Travel				
MAN	Hospital Management		ALCU	Underage Drinking				
INFD	Infidelity		INSU	Uninsured/Underinsured				
IP	Inpatient Services		URG	Urgent Care/After Hours Clinic				
LEAD	Lead Exposure		VACC	/ACC Vaccinations				
BIRT	Low Birth Weight		VETS	VETS Veteran Care				
LOY	Loyalty		WAG	Wages				
MAMO	Mammogram		WAIT	Wait Times				
MRKT	Marketing		H2O	Water Quality				
STFF	Medical Staff		WELL	Wellness Education/Health Fair				
ВН	Mental Health Services		WIC	WIC Program				

	CHNA Community Feedback 2016									
На	Hannibal Regional Healthcare System (Primary Service Area) - Hannibal, MO N=181									
		Overall HC				Are there healthcare services in Marion, Ralls, Monroe, Shelby or Pike				
ID		Rating	c1	c2	c3	County that you feel need to be improved and/or changed?				
1147	63382	Fair	ACC	INSUR		Additional access to programs that help uninsured or under-insured.				
1061	63401	Fair	ACC	SERV		Bring back some services that are not available due to physicians leaving.				
1175	63434	Fair	ACC			It is very hard to get a lot because we live in a rural community - as long as we drive at least 50 miles we can get to something.				
1178	63469	Fair	AMB	DOH		Salt River Ambulance Base, Shelby County Health Department.				
1135	62305	Good	ВН	DENT		Behavioral health, dental.				
1142	63401	Fair	CARD	PEDS	МН	Cardiac, pediatric and mental health needs are not being met.				
1109	63401	Very Good	CARD	SUR	COST	How about open heart surgery in Hannibal? Lower cost of healthcare from and in all facilities.				
1123	63401	Good	CARD			Cardiac.				
1016	63401	Fair	CARD			Cardio.				
1050	63401	Very Good	CARD			Expanded cardiac care services.				
1134	63401	Very Good	CHRON			Chronic disease management.				
1091	63461	Good	CLIN	CARD	DIAB	We need a HRHS clinic in Palmyra. At least a blood pressure, diabetes assessment- something like that.				
1160	63468	Good	CLIN	СОММ	EMER	Providers of healthcare in the outreach clinics of HRH need to become more involved in the communities they serve. And if you are going to have a 'same day appointment' concept then that truly needs to be a true statement. Stitches in a minor accident need to be addressed in the outreach clinics i.e.: Shelbina; NOT sent to the emergency room.				
1163	63469	Fair	CLIN	DOCS	ACC	Living in Shelby County there are not a lot of options for us. The new Doctor at the Clinic is very picky on who he takes. Living in a small rural community he should not get that option. We need a doctor who is a people person. In a small community everyone talks (and everybody knows everybody) and if one old lady or man has problems with new doctor they will and have already told all their friends at the senior housing, plus a handful more. This deters other patients from going to the doctor because they would have to find another one or drive an hour plus. This letting older clients miss their check ups and become really sick before they do something about their health.				
1116	63459	Good	CLIN	DOCS	СОММ	I find it confusing that the hospital and clinic doctors are separate.				
1044	63401	Very Good	CLIN	DOCS	PRIM	The community would be better served by having HRHS put its resources into improving the community's health, such as they are doing with the Free Clinic, rather than trying to eliminate their competition by recruiting doctors that last health assessment showed we didn't need, i.e. primary care.				
1064	63435	Fair	CLIN	МН	DENT	Need more clinics in low income areas. Need more mental health and dental options for low income people. Need in-patient drug rehab.				
1167	63451	Fair	CLIN			Open clinic.				
1001	63401	Good	СОММ	DOCS	CLIN	I would like to see better communication avenues between Hannibal Regional Physicians and Hannibal Clinic Physicians. I also see a lack of communication between the hospitalists and the patient's primary physician.				

	CHNA Community Feedback 2016									
На	Hannibal Regional Healthcare System (Primary Service Area) - Hannibal, MO N=181									
ID		Overall HC Rating		c2	c3	Are there healthcare services in Marion, Ralls, Monroe, Shelby or Pike County that you feel need to be improved and/or changed?				
	63401		СОММ	0_		There is many wrong diagnoses at HRH. I would take the chance to go to Blessing in Quincy.				
	63454		COST	DOCS		Hrh cost is ridiculous! Although they write off some people's charges but over charge and sue others! Physicians received yeti mugs for Dr day, Iridiculous.				
	63401		COST	INSUR		High cost of hospital care is a barrier, too many people have to go out of town due to insurance requirements or high cost of Hannibal Regional hospital.				
1040	63401	Poor	COST	OP	SUR	Decrease the cost of hospital fees. Increase outpatient surgery availability at lower cost that hospital costs.				
1053	63459	Good	DOCS	CLIN	DENT	I feel we need more physicians to buy into the Free Clinic. It would be nice if we could offer better dental assistance to our community. especially to the people with very limited resource. Mental health is another topic of interest.				
1049	63401	Very Good	DOCS	CLIN		Improvement in the hospital working with local physicians.I understand that the hospital is trying to kick out the clinic out of the community. This is stupid.				
1022	63459	Fair	DOCS	СОММ		Patient teaching when leaving the hospital, make sure a care giver is involved.				
1098	63459	Good	DOCS	DENT		We only have 2 providers in our community and no dentists. These are two items that would be a benefit to our community.				
1104	63468	Fair	DOCS	LOC		This is probably not realistic but I wish we had a doctor or NP in the Shelbina clinic that lived IN Shelbina. When people live in the town where they work I think it improves everyone's experience. We also need a doct who will see the whole family.				
1028	63401	Good	DOCS	OBG	DERM	More doctors so you can get in when needed. Obgyn, Dermatologist.				
						Shortage of doctors in primary care and specialties and shortage of nursing				
	63469		DOCS	DOCS	DENT	l live in Shelbyville and there are no healthcare services in town except for the County Health Department, which has a few nurses, or the ambulance district. If I want to see a doctor or dentist or pick up a prescription from a pharmacy, I have to go to Shelbina. It would be nice if those services were available in Shelbyville.				
1039	63461	Good	ED	MRKT	CLIN	Hannibal needs better education visible (flyers and billboards) within the community on when to visit a clinic, versus express care, versus the ER. This would help with more appropriate usage of each area. Hannibal also needs better advertisement of available resources within the community for different populations of people.				
1166	63401	Fair	EMER	SPEC	HOSP	Emergency room services More doctors who specialize. Hospitalists - they don't really know you, treat you, then discharge you to never see you again.				
1065	63401	Good	EMER	STAFF		Our emergency room. I myself know several people who have been miss diagnosed one ending in death. Also several have been treated rudely by nurses.				

	CHNA Community Feedback 2016								
На	Hannibal Regional Healthcare System (Primary Service Area) - Hannibal, MO N=181								
ID	Zip	Overall HC Rating	c1	c2	c3	Are there healthcare services in Marion, Ralls, Monroe, Shelby or Pike County that you feel need to be improved and/or changed?			
1078	63401	Good	EMS			We need 911 emergency responders in all areas of the community.			
1071	62356	Very Good	FNT	DIAB		Hearing/Nerve Healthcare Services and Diabetic Doctors.			
	02000	10.7 0000		<i></i>		Treating Teacher Treating Co. Treating District Designs			
1150	63401	Fair	HOL	СОММ		I think all hospitals, Hannibal Regional included, should be more holistic in their care and have better communication throughout the entire system.			
1058	63401	Good	INSUR	CLIN	EMER	Even though we have had extreme health care /insurance changes in our country in the last few years we have a small population in our community that does not have coverage for health care. The free clinic makes you wait to be approved before they will see you and the E R is the only urgent care available to people who don't have insurance. These people can not afford to be seen because of the cost. This is taking people out of Hannibal to Quincy because Blessing has a financial program to help. I have worked for over 40 years and am unemployed at this time. We live on my husbands disability so there is no extra money for health care for me. I would love to seek care with my friends and family in Hannibal but I fall through the cracks here.			
1179	63401	Good	INSUR	DENT	МН	Access to Medicaid dentists. Access to mental health services. Access to drug abuse awareness/prevention programs.			
1093	63456	Good	INSUR	DENT	PEDS	I have BCBS, dental insurance is not accepted by most practices in this area. Limited number of providers for some care. Ex. Pediatric, out side Hannibal Clinic, not many options for number is cases.			
1180	63459	Fair	INSUR	DOCS	COST	The problem I face is that my doctor is covered by my healthcare plan but many of the test and services are not covered. This makes the cost for the services and tests extremely high if I want to stay local.			
1146	63401	Good	INSUR			Still people with no insurance, who can't / don't get medical care.			
1055	63401	Very Good	ΙΡ	МН	EMER	Inpatient care for adults and children with emotional/mental health disorders. Too many are traveling great distance for care or don't receive care. The ER is not a treatment facility for this.			
1108	63401	Good	IP	МН		Inpatient Mental Health services.			
1106	63401	Good	IP	МН		Inpatient Mental Health services.			
1107	63401	Good	IP	МН		Inpatient Mental Health services.			
1101	63459	Good	МН	BAR		Psychiatric services, bariatric surgery			
1031	63461	Fair	МН	CARD		Adult mental health, Cardiologist.			
1148	63334	Very Good	МН	CLIN		Additional Mental Health services. Local walk-in clinic in Bowling Green.			
1181	63334	Good	MH	СОММ	TRANS	Highly visible community focus on wellbeing and better personal choices Mental Health resources Continued collaboration among providers Public Transportation to encourage continued community engagement when personal transportation is not an option (aged, infirmed, special needs, etc.).			
1014	63401	Fair	МН	СОММ		Mental health services. Hospital needs to be more cooperative and work with mental health providers to assist with information sharing which is in accordance with HIPPA and continuity of care and treatment. It is detrimental to the community for HRH to be less than helpful and less than cooperative when there are so few services for mental health in this community. HRH talks a good talk but does little in real time.			
1083	63401	Good	MH	DENT		Mental health issues. Dental care for adults.			

CHNA Community Feedback 2016								
Hannibal Regional Healthcare System (Primary Service Area) - Hannibal, MO N=181								
		Overall HC				Are there healthcare services in Marion, Ralls, Monroe, Shelby or Pike		
ID	Zip	Rating	c1	c2	c3	County that you feel need to be improved and/or changed?		
1162	63456	Good	МН	DOCS	CLIN	Mental Health. More physician participation at the Free Clinic. More dentists participation at the Free Clinic.		
1090	63459	Very Good	МН	DRUG	ALC	We need to get something back in our community for mental health and addiction of drugs and alcohol.		
1002	63401	Good	МН	DRUG		Mental Health and Drug addiction.		
1041	63401	Fair	МН	ELD		Hannibal does not offer geri psych services which are strongly needed in this community.		
1032	63401	Fair	МН	ELD		Need mental help for seniors in area.		
1019	63459	Fair	МН	INSUR	СНЕМО	Adult psychiatry is needed; Financial assistance for patients affording chemotherapy would be beneficial.		
1157	63401	Good	МН	INSUR		None that I know of for Healthcare. We are in disparate need of mental health for the under/non insured.		
1122	63456	Good	МН	IP		Mental health in patient resources.		
1046	63459	Good	МН	WELL		More access to mental health services especially psychiatry. More wellness programs.		
1130	63401	Very Good	МН			Increase the access to psychiatric care providers and counselors.		
1139	63401	Very Good	МН			Mental health.		
1121	63347	Good	МН			Mental health availability.		
1068	63401	Good	МН			Mental health care.		
1149	63401	Very Good	МН			Mental Health is a real need in this area.		
1174	63469	Very Good	МН			Mental Health services, residential mental health ward.		
1006	63401	Fair	МН			Mental health services, residential mental health ward.		
1080	63435	Very Good	МН			Mental health.		
1138	63401	Very Good	МН			We need more mental health services.		
1131	63334	Very Good	МН			We need psychiatric care in a very bad way in the community.		
	63401	·	NH	СОММ	CLIN	Being a nursing home, I feel that much improvement must be made and better communication between clinic and hospital physicians, hospital, families and nursing center.		
1009	63461	Very Good	NH			Nursing home health care.		
		. , 2000				<b>5</b> · · · · · · · ·		
1089	63401	Good	OP	WAIT	COST	Outpatient services on a timely basis. More free care for homeless and underprivileged. More specialist physicians. Mental Health.		
1105	63401	Fair	PREV	МН		Preventative Health. Mental Health.		
	63456		PRIM			There are 2 times the number of primary care providers in the area which will cause good providers to leave due to not enough work.		
1052	63401	Very Good	QUAL			I am extremely pleased with the availability of healthcare in the Hannibal area.		
1036	63401	Good	QUAL			I can see very little change overall.		

	CHNA Community Feedback 2016									
На	Hannibal Regional Healthcare System (Primary Service Area) - Hannibal, MO N=181									
ID		Overall HC Rating	c1	c2	c3	Are there healthcare services in Marion, Ralls, Monroe, Shelby or Pike County that you feel need to be improved and/or changed?				
1035	63401	Good	SERV	CLIN		Expand services at free clinic				
1117	63401	Good	SPEC	DERM	WAIT	Some specialty areas, such as dermatology, need more physicians so patients are able to get appointments.				
1100	63401	Good	SPEC	ONC	CARD	More access to specialists. Another medical oncologist and interventional cardiologist especially. More access to preventative/wellness services.				
1082	63401	Good	SPEC	WAIT	EMER	More trained doctors that are really good in specialized areas. Seems lil several good doctors we have had lately we have lost to bigger cities. On heart specialist moved on and he was excellent. We need to improve the wait time when going to the emergency room. Seems like you wait foreveat the ER. Also a need for a public pharmacy at the hospital. When you to the ER in the middle of the night when local pharmacies are closed an are prescribed medication you have to waiting a pharmacy opens to get meds. A hospital pharmacy would be a available all hours to meet those needs.				
1024	63461	Fair	SUR	STAFF		The Med Surg department needs to do better. There is a lack of nurse care at the hospital in general. I think it is ridiculous that you got rid of most LPN's and so now the RN/BSN's have to do ten times the work and don't do that good of a job at times.				
1025	63459	Poor	SUR			More surgeons.				
1176	63439	Good	TELE			Maintain or improve the general medical services available in the satellite communities.				
1143	63469	Fair	URG	PRIM	CANC	Accessibility in Shelby Co - no urgent care; evenings or weekends. Having difficulty finding a quality English speaking PCP. For cancer care or anything major I would go to St Louis.				
1165	63469	Good	WAIT	ALL		It would be nice to have a dr. office opened on weekends, specifically for allergy shots. It is hard to take kids out of school and activities for that.				
1133	63435	Good	WAIT	CLIN		When you say Community I am talking about Canton, and I feel at least one night of extended hours or a Saturday every other week would be a great benefit.				
1127	63441	Good	WAIT	EMER		I would like to see extended hours so people aren't going to the emergency room only because it's the only option available.				
1169	63469	Good	WAIT			More open appointment times. When you are sick, you can't wait a week to get in and see a doctor so you start going outside of the community for your healthcare needs.				
1075	63401	Fair	WAIT			Timing.				
1010	63401	Good	WELL	EXER	NUTR	Our community needs a wellness program designed for preventative care (exercise, healthy eating initiatives, etc.).				

	CHNA Community Feedback 2016									
Overall HC   C2   C3   C3   C3   C3   C3   C3   C	Hannibal Regional Healthcare System (Primary Service Area) - Hannibal, MO N=181									
1100   63401   Good   BARNS   WASHU   BLESS   Selessing/QMG.										
1100   63401   Good   GARD   CANC   CARD   PEDS   Cancer, heart, peds, GI.										
1010   63401   Good   CANC   MU   Cancer treatment at University of Missouri Hospital.	at									
1001         63401         Good         CANC         SURG         Cancer surgery.           1140         63401         Good         CANC         Cancer.           1099         63401         Fair         CANC         Cancer treatment.           1150         63401         Fair         CANC         Received cancer treatment elsewhere.           1142         63401         Fair         CARD         CANC         SURG         Cardiac, cancer, surgical, neuro.           1091         63461         Good         CARD         MAMM         Cardiac, cancer, surgical, neuro.           1078         63401         Good         CARD         SURG         ORTH         Heart by-pass and pacemaker later on. Knee replacement.           1078         63401         Good         CARD         Cardiac ablation.           1115         63401         Good         CARD         Cardiac cath.           1115         63401         Good         CARD         Heart surgery.           1033         63456         Good         CHEMO         PEDS         Late term affects of Chemo for children.           1135         62305         Good         COLON         GLOON         Colonoscopy.           1088         63401										
1140   63401   Good   CANC   Cancer.										
1099         63401         Fair         CANC         Cancer treatment.           1150         63401         Fair         CANC         Received cancer treatment elsewhere.           1142         63401         Fair         CARD         CARD         SURG         Cardiac, cancer, surgical, neuro.           1091         63461         Good         CARD         MAMM         Cardiology and mammogram.           1133         63435         Good         CARD         SURG         ORTH         Heart by-pass and pacemaker later on. Knee replacement.           1078         63401         Good         CARD         Cardiac ablation.           1121         63347         Good         CARD         Cardiac cath.           1115         63401         Good         CARD         Heart surgery.           1093         63456         Good         CHEMO         PEDS         Late term affects of Chemo for children.           1135         63456         Good         COLON         BLAD         SURG         Colonoscopy, gall bladder, shoulder surgery.           1135         63456         Good         COLON         COLON         Colonoscopy.           1180         63451         Fair         DENT         Multiple services at lower cost.										
1150 63401 Fair CANC SURG Cardiac, cancer, surgical, neuro.  1091 63461 Good CARD MAMM Cardiology and mammogram.  1133 63435 Good CARD SURG ORTH Heart by-pass and pacemaker later on. Knee replacement.  1126 63401 Good CARD CARD CARD CARD CARD CARD CARD CARD										
1142         63401         Fair         CARD         CANC         SURG         Cardiac, cancer, surgical, neuro.           1091         63461         Good         CARD         MAMM         Cardiology and mammogram.           1133         63435         Good         CARD         SURG         ORTH         Heart by-pass and pacemaker later on. Knee replacement.           1078         63401         Good         CARD         Cardiac ablation.           1121         63347         Good         CARD         Cardiac cath.           1115         63401         Good         CARD         Heart surgery.           1093         63456         Good         CHEMO         PEDS         Late term affects of Chemo for children.           1152         63456         Good         COLON         BIAD         SURG         Colonoscopy, gall bladder, shoulder surgery.           1135         62305         Good         COLON         Colonoscopy.           1088         63401         Good         COST         Multiple services at lower cost.           1180         63459         Fair         DENT         Dental, mental health.           1055         63401         Fair         DENT         Dental.           1056										
1091         63461         Good         CARD         MAMM         Cardiology and mammogram.           1133         63435         Good         CARD         SURG         ORTH         Heart by-pass and pacemaker later on. Knee replacement.           1078         63401         Good         CARD         Cardiac ablation.           1121         63347         Good         CARD         Cardiac cath.           1115         63401         Good         CARD         Heart surgery.           1093         63456         Good         CHEMO         PEDS         Late term affects of Chemo for children.           1162         63456         Good         COLON         Golonoscopy, gall bladder, shoulder surgery.           1135         62305         Good         COLON         Colonoscopy,           1180         63459         Fair         DENT         Multiple services at lower cost.           1180         63459         Fair         DENT         Dental, mental health.           1056         63401         Fair         DENT         Dental.           1059         63401         Fair         DENT         Dermatologist, cancer dr.           1050         63401         Very Good         DERM         ORTH <t< td=""><td></td></t<>										
1133 63435 Good CARD SURG ORTH Heart by-pass and pacemaker later on. Knee replacement.  1078 63401 Good CARD CARD Cardiac ablation.  1121 63347 Good CARD CARD Cardiac cath.  1115 63401 Good CARD Heart surgery.  1093 63456 Good CHEMO PEDS Late term affects of Chemo for children.  1162 63456 Good COLON GBLAD SURG Colonoscopy, gall bladder, shoulder surgery.  1135 62305 Good COLON COLON Multiple services at lower cost.  1180 63459 Fair DENT MH Dental, mental health.  1015 62301 Good DERM CANC Dermatologist, cancer dr.  1059 63401 Good DERM CANC Dermatologist, cancer dr.  1050 63401 Very Good DERM ORTH SURG Dermatology, back surgery, podiatry.  1076 62361 Good EMER PRIM DENT Emergency services, primary care, dental, chiropractic, optome Emergency room.  1054 63401 Very Good EMER  1059 63401 Very Good EMER  1050 63401 Very Good GAS  1050 63401 Very Good EMER  1050 63401 Very Good GAS  1050 63401 Fair IP BLESS SURG Admission at blessing hospital for surgery.										
1078         63401         Good         CARD         Cardiac ablation.           1121         63347         Good         CARD         Cardiac cath.           1115         63401         Good         CARD         Heart surgery.           1093         63456         Good         CHEMO         PEDS         Late term affects of Chemo for children.           1162         63456         Good         COLON         Golonoscopy, gall bladder, shoulder surgery.           1135         62305         Good         COLON         Colonoscopy.           1088         63401         Good         COST         Multiple services at lower cost.           1180         63459         Fair         DENT         Dental, mental health.           1015         62301         Good         DENT         Dental.           1059         63401         Fair         DENT         Dental.           1059         63401         Good         DERM         CANC         Dermatologyst, cancer dr.           1050         63401         Very Good         DERM         ORTH         SURG         Dermatology, back surgery, podiatry.           1076         62361         Good         EMER         PRIM         DENT         Emergency ser										
1121         63347         Good         CARD         Cardiac cath.           1115         63401         Good         CARD         Heart surgery.           1093         63456         Good         CHEMO         PEDS         Late term affects of Chemo for children.           1162         63456         Good         COLON         GBLAD         SURG         Colonoscopy, gall bladder, shoulder surgery.           1135         62305         Good         COLON         Colonoscopy.           1088         63401         Good         COST         Multiple services at lower cost.           1180         63459         Fair         DENT         MH         Dental, mental health.           1015         62301         Good         DENT         Dental.           1059         63401         Fair         DENT         Dental.           1059         63401         Good         DERM         CANC         Dermatologist, cancer dr.           1050         63401         Very Good         DERM         ORTH         SURG         Dermatology, back surgery, podiatry.           1076         62361         Good         EMER         PRIM         DENT         Emergency services, primary care, dental, chiropractic, optome										
1115 63401 Good CARD Heart surgery.  1093 63456 Good CHEMO PEDS Late term affects of Chemo for children.  1162 63456 Good COLON GBLAD SURG Colonoscopy, gall bladder, shoulder surgery.  1135 62305 Good COLON Colonoscopy.  1088 63401 Good COST Multiple services at lower cost.  1180 63459 Fair DENT MH Dental, mental health.  1015 62301 Good DENT Dental.  1056 63401 Fair DENT Dental.  1059 63401 Good DERM CANC Dermatologist, cancer dr.  1050 63401 Very Good DERM ORTH SURG Dermatology, back surgery, podiatry.  1076 62361 Good EMER PRIM DENT Emergency services, primary care, dental, chiropractic, optome Emergency room.  1054 63401 Good EMER ER.  1149 63401 Very Good ENT Balance, Vertigo, Cochlear Implant.  1158 63469 Good ICU ICU.  1092 63401 Fair IP BLESS SURG Admission at blessing hospital for surgery.										
1093 63456 Good CHEMO PEDS Late term affects of Chemo for children.  1162 63456 Good COLON GBLAD SURG Colonoscopy, gall bladder, shoulder surgery.  1135 62305 Good COLON Colonoscopy.  1088 63401 Good COST Multiple services at lower cost.  1180 63459 Fair DENT MH Dental, mental health.  1015 62301 Good DENT Dental.  1105 63401 Fair DENT Dental.  1059 63401 Good DERM CANC Dermatologist, cancer dr.  1050 63401 Very Good DERM ORTH SURG Dermatology, back surgery, podiatry.  1076 62361 Good EMER PRIM DENT Emergency services, primary care, dental, chiropractic, optome Emergency room.  1054 63401 Good EMER Emergency room.  1059 63401 Very Good ENT Balance, Vertigo, Cochlear Implant.  1139 63401 Very Good GAS Gastroenterology.  1158 63469 Good ICU ICU.  1092 63401 Fair IP BLESS SURG Admission at blessing hospital for surgery.										
1162 63456 Good COLON GBLAD SURG Colonoscopy, gall bladder, shoulder surgery.  1135 62305 Good COLON Colonoscopy.  1088 63401 Good COST Multiple services at lower cost.  1180 63459 Fair DENT MH Dental, mental health.  1015 63301 Good DENT Dental.  1105 63401 Fair DENT Dental.  1059 63401 Good DERM CANC Dermatologist, cancer dr.  1050 63401 Very Good DERM ORTH SURG Dermatology, back surgery, podiatry.  1076 62361 Good EMER PRIM DENT Emergency services, primary care, dental, chiropractic, optome Emergency room.  1054 63401 Good EMER Emergency room.  1055 63401 Very Good ENT Balance, Vertigo, Cochlear Implant.  1139 63401 Very Good GAS Gastroenterology.  1158 63469 Good ICU ICU.  1092 63401 Fair IP BLESS SURG Admission at blessing hospital for surgery.										
1135 62305 Good COLON Colonoscopy.  1088 63401 Good COST Multiple services at lower cost.  1180 63459 Fair DENT MH Dental, mental health.  1015 62301 Good DENT Dental.  1105 63401 Fair DENT Dental.  1059 63401 Good DERM CANC Dermatologist, cancer dr.  1050 63401 Very Good DERM ORTH SURG Dermatology, back surgery, podiatry.  1076 62361 Good EMER PRIM DENT Emergency services, primary care, dental, chiropractic, optome Emergency room.  1054 63401 Good EMER Emergency room.  1054 63401 Very Good EMER Emergency Services, Ochlear Implant.  1139 63401 Very Good GAS Gastroenterology.  1158 63469 Good ICU ICU.  1092 63401 Fair IP BLESS SURG Admission at blessing hospital for surgery.										
1088 63401 Good COST Multiple services at lower cost.  1180 63459 Fair DENT MH Dental, mental health.  1015 62301 Good DENT Dental.  1105 63401 Fair DENT Dental.  1059 63401 Good DERM CANC Dermatologist, cancer dr.  1050 63401 Very Good DERM ORTH SURG Dermatology, back surgery, podiatry.  1076 62361 Good EMER PRIM DENT Emergency services, primary care, dental, chiropractic, optome Emergency room.  1054 63401 Good EMER ER.  1149 63401 Very Good ENT Balance, Vertigo, Cochlear Implant.  1139 63401 Very Good GAS Gastroenterology.  1158 63469 Good ICU ICU.  1092 63401 Fair IP BLESS SURG Admission at blessing hospital for surgery.										
1180 63459 Fair DENT MH Dental, mental health.  1015 62301 Good DENT Dental.  1105 63401 Fair DENT Dental.  1059 63401 Good DERM CANC Dermatologist, cancer dr.  1050 63401 Very Good DERM ORTH SURG Dermatology, back surgery, podiatry.  1076 62361 Good EMER PRIM DENT Emergency services, primary care, dental, chiropractic, optome Emergency room.  1054 63401 Good EMER ER.  1149 63401 Very Good ENT Balance, Vertigo, Cochlear Implant.  1139 63401 Very Good ICU ICU.  1092 63401 Fair IP BLESS SURG Admission at blessing hospital for surgery.										
1015 62301 Good DENT Dental.  105 63401 Fair DENT Dental.  1059 63401 Good DERM CANC Dermatologist, cancer dr.  1050 63401 Very Good DERM ORTH SURG Dermatology, back surgery, podiatry.  1076 62361 Good EMER PRIM DENT Emergency services, primary care, dental, chiropractic, optome Emergency room.  1066 63401 Good EMER ER.  1149 63401 Good EMER ER.  1149 63401 Very Good ENT Balance, Vertigo, Cochlear Implant.  1139 63401 Very Good GAS Gastroenterology.  1158 63469 Good ICU ICU.  1092 63401 Fair IP BLESS SURG Admission at blessing hospital for surgery.										
1105 63401 Fair DENT Dental.  1059 63401 Good DERM CANC Dermatologist, cancer dr.  1050 63401 Very Good DERM ORTH SURG Dermatology, back surgery, podiatry.  1076 62361 Good EMER PRIM DENT Emergency services, primary care, dental, chiropractic, optome Emergency room.  1054 63401 Good EMER ER.  1149 63401 Very Good ENT Balance, Vertigo, Cochlear Implant.  1139 63401 Very Good GAS Gastroenterology.  1158 63469 Good ICU ICU.  1092 63401 Fair IP BLESS SURG Admission at blessing hospital for surgery.										
1059 63401 Good DERM CANC Dermatologist, cancer dr.  1050 63401 Very Good DERM ORTH SURG Dermatology, back surgery, podiatry.  1076 62361 Good EMER PRIM DENT Emergency services, primary care, dental, chiropractic, optome 1066 63401 Good EMER Emergency room.  1054 63401 Good EMER ER.  1149 63401 Very Good ENT Balance, Vertigo, Cochlear Implant.  1139 63401 Very Good GAS Gastroenterology.  1158 63469 Good ICU ICU.  1092 63401 Fair IP BLESS SURG Admission at blessing hospital for surgery.										
1050 63401 Very Good DERM ORTH SURG Dermatology, back surgery, podiatry.  1076 62361 Good EMER PRIM DENT Emergency services, primary care, dental, chiropractic, optome Emergency room.  1066 63401 Good EMER ER.  1054 63401 Good EMER ER.  1149 63401 Very Good ENT Balance, Vertigo, Cochlear Implant.  1139 63401 Very Good GAS Gastroenterology.  1158 63469 Good ICU ICU.  1092 63401 Fair IP BLESS SURG Admission at blessing hospital for surgery.										
1076 62361 Good EMER PRIM DENT Emergency services, primary care, dental, chiropractic, optome 1066 63401 Good EMER Emergency room. 1054 63401 Good EMER ER. 1149 63401 Very Good ENT Balance, Vertigo, Cochlear Implant. 1139 63401 Very Good GAS Gastroenterology. 1158 63469 Good ICU ICU. 1092 63401 Fair IP BLESS SURG Admission at blessing hospital for surgery.										
1066         63401         Good         EMER         Emergency room.           1054         63401         Good         EMER         ER.           1149         63401         Very Good         ENT         Balance, Vertigo, Cochlear Implant.           1139         63401         Very Good         GAS         Gastroenterology.           1158         63469         Good         ICU         ICU.           1092         63401         Fair         IP         BLESS         SURG         Admission at blessing hospital for surgery.										
1054         63401         Good         EMER         ER.           1149         63401         Very Good         ENT         Balance, Vertigo, Cochlear Implant.           1139         63401         Very Good         GAS         Gastroenterology.           1158         63469         Good         ICU         ICU.           1092         63401         Fair         IP         BLESS         SURG         Admission at blessing hospital for surgery.	tric.									
1149 63401 Very Good ENT Balance, Vertigo, Cochlear Implant.  1139 63401 Very Good GAS Gastroenterology.  1158 63469 Good ICU ICU.  1092 63401 Fair IP BLESS SURG Admission at blessing hospital for surgery.										
1149 63401 Very Good ENT Balance, Vertigo, Cochlear Implant.  1139 63401 Very Good GAS Gastroenterology.  1158 63469 Good ICU ICU.  1092 63401 Fair IP BLESS SURG Admission at blessing hospital for surgery.										
1139         63401         Very Good         GAS         Gastroenterology.           1158         63469         Good         ICU         ICU.           1092         63401         Fair         IP         BLESS         SURG         Admission at blessing hospital for surgery.										
1092 63401 Fair IP BLESS SURG Admission at blessing hospital for surgery.										
1092 63401 Fair IP BLESS SURG Admission at blessing hospital for surgery.										
1046 63459 Good KID SURG CARD Kidney transplant, bypass surgery, heart ablation.										
1159 63459 Fair MH HOL Mental Health and Alternative (Holistic) Healthcare.										
1087 63401 Good MH Mental healthcare.										
1147 63382 Fair MI Treatment for MI.										
1025 63459 Poor MU University of Missouri.										
1134 63401 Very Good MY ORTH Columbia Orthopedic.										
1022 63459 Fair NEUR Neurology.										

	CHNA Community Feedback 2016									
На	Hannibal Regional Healthcare System (Primary Service Area) - Hannibal, MO N=181									
					<b>,</b>	Over the past two years, did you or someone you know receive				
ID	Zip	Overall HC Rating	c1	c2	сЗ	healthcare services outside of our community? If yes, please specify the healthcare services received.				
						Some of the nursing home residents admitted had ortho procedures in				
1042	63401	Fair	NH	ORTH	MU	Columbia, Mo.				
1041	63401	Fair	NH	ORTH		Some of our nursing home residents have ortho procedures done out of community.				
1163	63469	Fair	OBG	BOONE		OB - Boone Hospital.				
1174	63469	Very Good	OBG	CANC		Ovarian cancer.				
1146	63401	Good	OBG	ONC		Gyn Oncology.				
1177	63469	Fair	OBG	SURG		Radical hysterectomy.				
1117	63401	Good	OBG			OB/GYN.				
1148	63334	Very Good	OPT	DERM		Optometry, Dermatology.				
1104	63468	Fair	OPT	POD		Eye dr, foot dr.				
1090	63459	Very Good	OPT	PT		Eye care, physical therapy.				
		Very Good		SPEC		Eye specialist.				
1008	63401	Good	OPT	SPEC		Eye specialist.				
1036	63401	Good	OPT	SURG		Eye surgery.				
1098	63459	Good	ORTH	EMER		Joint replacements, emergency services.				
						Pelvic Floor Specialist in Hannibal, Mental Health Therapy in Macon, Eye				
1095	63469	Fair	ORTH	МН	OPT	doctor in Macon, Dermatologist in Kirksville.				
1002	63401	Good	ORTH	OPT		Ortho, Eye.				
1169	63469	Good	ORTH	PEDS		Ortho service (adult and child).				
1032	63401	Fair	ORTH	SURG	BARN	Back surgery at Barnes.				
1082	63401	Good	ORTH			Orthopedic and Parkinson's/mobility specialists trained in specific areas.				
1110	63401	Fair	ORTHO	MU		Orthopedic care in Columbia.				
1055	63401	Very Good	PAIN	NEUR	SURG	Pain Management, Neurologist, surgeons not available in local area.				
1179	63401	Good	PEDS	ONC		Pediatric oncology.				
1035	63401	Good	PEDS	SPEC	EMER	Specialty pediatrics; Out of town emergency.				
1014	63401	Fair	PRIM	MU	BLESS	Medical at University MO; Medical at Blessing.				
1011	63461	Very Good	PRIM	OBG		General health and gyn.				
1175	63434	Fair	PRIM	SPEC		Most everything is outside our community.				
1075	63401	Fair	PRIM			General.				
1037	63459	Good	PRIM			Lived in different state received primary care.				
1086	63401	Good	SPEC	MAYO		Mayos specialist.				
1068	63401	Good	SPEC			Advanced specialties not available here.				
1116	63459	Good	SPEC			Specialist.				
1127	63441	Good	SPEC			Treated for hemorrhoids and referred outside of community for band placement.				
1043	63461	Good	STL	PEDS		Sr. Louis Children's - Newborn care.				
1053	63459	Good	STL			had to be seen on a workman's comp case. Had to drive to Saint Louis office was dirty and the equipment especially the exam table was old and torn. Looked very unprofessional.				

	CHNA Community Feedback 2016										
На	Hannibal Regional Healthcare System (Primary Service Area) - Hannibal, MO N=181										
ID	Zip	Overall HC Rating		c2	c3	Over the past two years, did you or someone you know receive healthcare services outside of our community? If yes, please specify the healthcare services received.					
1131	63334	Very Good	STLUK	ENDO		St Lukes endocrinology.					
1128	63401	Very Good	STROK			Stroke.					
1166	63401	Fair	SURG	CANC		Surgery and cancer treatment.					
1028	63401	Good	THY			Thyroid.					
1061	63401	Fair	TRAV			While traveling and for services not provided.					
1178	63469	Fair	URG			Urgent care services.					
1143	63469	Fair	URGEN	PEDS	CANC	Urgent care. Pediatrics. Cancer. Emergency services. Geriatric wellness and testing.					
1006	63401	Fair	VA	IACTY		VA services through the Iowa City VA.					
1009	63461	Very Good	WOM			General women's healthcare.					
1160	63468	Good	WOUND	CLIN		Wound care at specialized wound clinic.					

CHNA Round #2 Fe Area)	eedback 2016 -	Hannibal Reg	ional Healthca	re System (Pr	imary Service	
Let Your Voice Be H	leard!					
Hannibal Regional He partnership with other issues in our communication.	er area health pro unity. Participation	oviders. Feedba n is voluntary a	ck from this surv	rey will identify rill be kept conf	current health idential.	
CHNA Round #2 Fe Area)	eedback 2016 -	Hannibal Reg	ional Healthca	re System (Pr	imary Service	
Part I: Introduction						
1. Three years ago, Hi a number of health new know how you rate the Healthcare Delivery:	eds for our commu	ınity. Today, we a	are updating this a	ssessment and		
CHNA Round #2 Fe Area)	eedback 2016 -	Hannibal Reg	ional Healthca	re System (Pr	imary Service	
2. How would you rate  Cancer Care Delivery:	the "Overall Quali Very Good	Good	re delivery in our c	Poor	Very Poor	
CHNA Round #2 Fe Area)	eedback 2016 -	Hannibal Reg	ional Healthca	re System (Pr	imary Service	

and/or changed? (Please	e be specific).	I Regional Healthcare Sy	
Area)			
	se 2013 CHNA needs still a	ment (2013), a number of hea	community?
Behavioral Health – Lack of Providers, Placement, Awareness and Funding (Specific Concern for Geriatric)	Not a Problem Anymore	Somewhat of a Problem	Major Problem
Obesity (Nutrition/Fitness)	$\circ$	$\circ$	$\bigcirc$
Expand Dental Services  – Uninsured	0		0
Disease Management – Coordination of Care Among Providers			
Alcohol (Excessive Drinking)	$\circ$	0	
Substance Abuse (Focus on Teens)	$\bigcirc$		$\bigcirc$
Transportation for Healthcare	0	0	
Patient Online Communication with Providers			

Behavioral Health – Lack of Providers, Placement, Awareness   Alcohol (Excessive Drinking) and Funding (Specific Concern for Geriatric)   Substance Abuse (Focus on Teens)	. Which 2013 CHNA health needs are most press	ing today? (Please select top	three needs).
Chesity (Nutrition/Fitness)			
. Patient navigation and access leading to quality cancer care delivery are critically important. What are our opinions on the following cancer services delivery statements?  Yes No  Our community has appropriate access to "Cancer Specialists"  If "No", please explain.  Our community has adequate prevention and early detection cancer services (i.e. genetic counseling and cancer risk assessments, mammograms, skin cancer screenings)  If "No", please explain.  Our community has appropriate cancer inpatient, outpatient and clinic services  If "No", please explain.  Our community has quality end of life cancer support services (i.e. supportive and palliative care, hospice care, passtoral care)	Expand Dental Services – Uninsured  Disease Management – Coordination of Care Among Providers	Transportation for Health Patient Online Communic	care cation with Providers
our opinions on the following cancer services delivery statements?  Yes  No  Our community has appropriate access to "Cancer Specialists"  If "No", please explain.  Our community has adequate prevention and early detection cancer services (i.e. genetic counseling and cancer risk assessments, mammograms, skin cancer screenings)  If "No", please explain.  Our community has appropriate cancer inpatient, outpatient and clinic services  If "No", please explain.  Our community has quality end of life cancer support services (i.e. supportive and palliative care, hospice care, pastoral care)		ir Regional Healthcare S	ystem (Primary Servi
Our community has appropriate access to "Cancer Specialists"  If "No", please explain.  Our community has adequate prevention and early detection cancer services (i.e. genetic counseling and cancer risk assessments, mammograms, skin cancer screenings)  If "No", please explain.  Our community has appropriate cancer inpatient, outpatient and clinic services  If "No", please explain.  Our community has appropriate cancer inpatient, outpatient and clinic services  If "No", please explain.  Our community has quality end of life cancer support services (i.e. supportive and palliative care, hospice care, pastoral care)			
our opinions on the following cancer services delivery statements?  Yes  No  Our community has appropriate access to "Cancer Specialists"  If "No", please explain.  Our community has adequate prevention and early detection cancer services (i.e. genetic counseling and cancer risk assessments, mammograms, skin cancer screenings)  If "No", please explain.  Our community has appropriate cancer inpatient, outpatient and clinic services  If "No", please explain.  Our community has quality end of life cancer support services (i.e. supportive and palliative care, hospice care, pastoral care)			
Our community has appropriate access to "Cancer Specialists"  If "No", please explain.  Our community has adequate prevention and early detection cancer services (i.e. genetic counseling and cancer risk assessments, mammograms, skin cancer screenings)  If "No", please explain.  Our community has appropriate cancer inpatient, outpatient and clinic services  If "No", please explain.  Our community has quality end of life cancer support services (i.e. supportive and palliative care, hospice care, pastoral care)			cally important. What are
Our community has appropriate access to "Cancer Specialists"  If "No", please explain.  Our community has adequate prevention and early detection cancer services (i.e. genetic counseling and cancer risk assessments, mammograms, skin cancer screenings)  If "No", please explain.  Our community has appropriate cancer inpatient, outpatient and clinic services  If "No", please explain.  Our community has quality end of life cancer support services (i.e. supportive and palliative care, hospice care, pastoral care)	our opinions on the following cancer services deli	•	No
If "No", please explain.  Our community has adequate prevention and early detection cancer services (i.e. genetic counseling and cancer risk assessments, mammograms, skin cancer screenings)  If "No", please explain.  Our community has appropriate cancer inpatient, outpatient and clinic services  If "No", please explain.  Our community has quality end of life cancer support services (i.e. supportive and palliative care, hospice care, pastoral care)		Tes	No
detection cancer services (i.e. genetic counseling and cancer risk assessments, mammograms, skin cancer screenings)  If "No", please explain.  Our community has appropriate cancer inpatient, outpatient and clinic services  If "No", please explain.  Our community has quality end of life cancer support services (i.e. supportive and palliative care, hospice care, pastoral care)			
detection cancer services (i.e. genetic counseling and cancer risk assessments, mammograms, skin cancer screenings)  If "No", please explain.  Our community has appropriate cancer inpatient, outpatient and clinic services  If "No", please explain.  Our community has quality end of life cancer support services (i.e. supportive and palliative care, hospice care, pastoral care)			
Our community has appropriate cancer inpatient, outpatient and clinic services  If "No", please explain.  Our community has quality end of life cancer support services (i.e. supportive and palliative care, hospice care, pastoral care)	detection cancer services (i.e. genetic counseling and cancer risk assessments, mammograms, skin cancer		
Our community has quality end of life cancer support services (i.e. supportive and palliative care, hospice care, pastoral care)	If "No", please explain.		
outpatient and clinic services  If "No", please explain.  Our community has quality end of life cancer support services (i.e. supportive and palliative care, hospice care, pastoral care)			
Our community has quality end of life cancer support services (i.e. supportive and palliative care, hospice care, pastoral care)		0	0
services (i.e. supportive and palliative care, hospice care, pastoral care)	If "No", please explain.		
services (i.e. supportive and palliative care, hospice care, pastoral care)			
If "No", please explain.	services (i.e. supportive and palliative care, hospice care,	0	0
	If "No", please explain.		

7. Are there any other health needs from the list below that we need to discuss at our upcoming CHNA Town Hall meeting? (Please select all that need to be on our agenda).				
Mental Illness	Suicide			
Nutrition	Teen Pregnancy			
Obesity	Tobacco Use			
Ozone (Air)	Vaccinations			
Physical Exercise	Water Quality			
Poverty	Wellness Education			
Respiratory Disease				
Sexual Transmitted Diseases				
	t all that need to be on our agenda).  Mental Illness  Nutrition  Obesity  Ozone (Air)  Physical Exercise  Poverty  Respiratory Disease			

CHNA Round #2 Feedback 2016 - Hannibal Regional Healthcare System (Primary Service Area)

8. How would you rate each of the following services? (Please select one box per row).						
	Very Good	Good	Fair	Poor	Very Poor	N/A
Ambulance Services						
Child Care						
Chiropractors						
Dentists						
Emergency Room						
Eye Doctor / Optometrist						
Family Planning Services	0		0	0		
Home Health						

9. How would you rate each of the following services? (Continued, please select one box per row).

Hospice

	Very Good	Good	Fair	Poor	Very Poor	N/A
Inpatient Services						
Mental Health Services						
Nursing Home						
Outpatient Services						
Pharmacy						
Primary Care						
Public Health Department	0				0	
School Nurse						
Urgent Care						
Visiting Specialists						

CHNA Round #2 Feedback 2016 - Hannibal Regional Healthcare System (Primary Service Area)

10. Over the past two years, did you or community?	someone you know receive healthcare services outside of our
Yes	Onn't Know
No	
If yes, please specify the healthcare services rec	zeived
CHNA Round #2 Feedback 2016 - Area)	- Hannibal Regional Healthcare System (Primary Service
11. What is your home zip code?	
CHNA Round #2 Feedback 2016 - Area)	- Hannibal Regional Healthcare System (Primary Service
Demographics	

12. For reporting purposes, are you involved in or are you a? (Please select all that apply).				
Board Member	Elected Official - City / County	Other Health Professional		
Business / Merchant	EMS / Emergency	Parent / Caregiver		
Case Manager / Discharge	Farmer / Rancher	Pharmacy		
Civic Club / Chamber	Health Department	Physician (MD / DO)		
Charitable Foundation	Hospital	Physician Clinic		
Clergy / Congregational Leader	Housing / Builder	Press (Paper, TV, Radio)		
College / University	Insurance	Senior Care / Nursing Home		
Consumer Advocate	Labor	Social Worker		
Consumers of Health Care	Law Enforcement	Veteran		
Dentist	Low Income / Free Clinics	Welfare / Social Service		
Economic Development	Mental Health			
Education Official / Teacher	Nursing			
Other (please specify)				

You have just completed the Community Health Needs Assessment Survey. Thank you for your participation. By hitting "Done," you are submitting your responses and giving others an opportunity to complete the same survey.

Again, thank you for your participation.

## CHNA Report Contact:



## Vince Vandehaar, MBA VVV Consultants LLC Adjunct Professor / Professional Healthcare Marketing and Strategic Planning Consulting Services

601 N Mahaffie, Olathe, KS 66061 (913) 302-7264 (C) VVV@VandehaarMarketing.com

LinkedIn: vandehaar

Website: VandehaarMarketing.com